# Behavioral Health Innovation

HHS Director Kelly Garcia Medicaid Director Elizabeth Matney Director of Behavioral Health Marissa Eyanson

# Agenda

Challenging Behavioral Health Landscape

Medicaid

Mental Health and Disability Services (MHDS) Region Status

Behavioral Health System Alignment

# Specialized Healthcare Capacity Roundtable





# Background



Met for three-half day sessions October through December with a select group of system leaders in both the child and adult systems of care.



Comprehensive data across all services within the continuum of care, and gaps in the system were mapped.



The group then began brainstorming solutions to the gaps found.

# Next Step – Urgent Member "SWAT" Meetings




Leadership was represented across the healthcare system (programs, organizations, etc.)

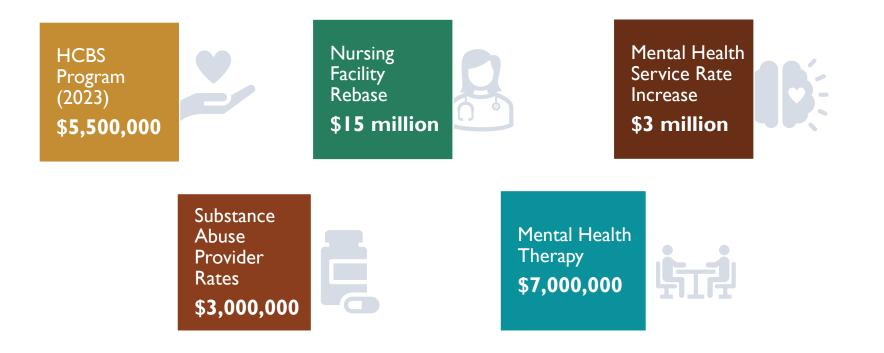


The group addressed urgent member cases with the goal to leave the meeting with more solutions than challenges.

#### FY24 Rate Increases & Psychiatric Intensive Care



# **FY24 Rate Increases**



# **Psychiatric Intensive Care Rate**

In 2022, the Iowa legislature passed a bill directing the development of a psychiatric inpatient care (PIC) reimbursement rate for Medicaid. This bill required Iowa HHS to start a tiered-rate reimbursement model for psychiatric intensive inpatient care under the Medicaid program. This was based on member acuity. This rate went into effect January 1, 2023.

HF 2578 appropriates \$1.5 million for the implementation of Iowa Medicaid PIC rates for the period of January 1, 2023, to June 30, 2023.

#### Goals



Reduction in the amount of time individuals await placement in emergency department settings.



Reduction in the number of individuals turned away from hospital psychiatric inpatient placement due to a hospital's inability to staff/treat individuals with specialized needs.



Leverage more "open" psychiatric beds to provide psychiatric intensive care.

# **MHDS Region Status**



# **MHDS Contracts**

- Initial contract 1/1/22 6/30/23, with amendment extending the contracts through 6/30/24.
- Must provide access to all core services required in law.
- Expands data analytics and Evidence Based Practices work already in progress.
- New initiatives include a justice-involved services workgroup; an environmental scan related to prevention, early intervention, and early education; and an environmental scan related to service coordination.

# **MHDS Region Annual Reports**

		FY23 Regional							Ending Fund
	FY23 Beginning	Service System	FY23 Local and Regional	FY23 Other	FY23 Total Funds	FY23	FY23 Ending	Acceptable	Balance as a Percent of
Region	Fund Balance	Payment	Revenues	Revenues	Available	Expenditures	Fund Balance	Encumbrance	Expenditures
Care Connections of Northern Iowa	2,952,587	2,451,837	514,737	-	5,919,161	4,199,994	1,064,135	655 <b>,</b> 032	25.34%
Central Iowa Community Services	16,949,786	12,916,069	668,298	-	30,534,152	25,352,833	4,907,243	274,076	19.36%
County Rural Offices of Social Services (CROSS)	1,431,102	1,485,382	2,560,260	(617,740)	4,859,004	3,666,847	1,049,932	142,225	28.63%
County Social Services (CSS)	8,547,408	8,991,175	659,794	108,366	18,306,743	10,323,120	7,983,623	-	77.34%
Eastern Iowa MHDS Region	7,599,000	10,159,751	317,648	-	18,076,399	13,750,730	4,325,669	-	31.46%
Heart of Iowa Region	447,119	4,407,050	952,196	-	5,806,365	4,492,800	1,313,565	-	29.24%
MHDS of the East Central Region	16,053,563	16,653,063	985,200	-	33,691,827	29,136,268	4,055,559	500,000	13.92%
Polk County Health Services	691,307	18,711,238	1,479,958	-	20,882,503	22,599,080	(1,716,577)	-	-7.60%
Rolling Hills Community Services Region	6,836,650	5,322,746	460,531	-	12,619,927	7,792,647	4,827,280	-	61.95%
Sioux River MHDS	3,081,172	3,352,546	150,815	-	6,584,534	3,234,944	3,349,590	-	103.54%
South Central Behavioral Health Region	1,827,658	2,937,361	24,754	-	4,789,773	4,658,660	(38,110)	169,224	-0.82%
Southeast Iowa Link (SEIL)	5,502,412	3,025,712	1,852,726	(2,612,582)	7,768,268	5,385,849	2,038,843	343,576	37.86%
Southern Hills Regional Mental Health	435,142	1,105,710	-	-	1,540,852	907,164	633,688	-	69.85%
Southwest Iowa MHDS Region	4,389,536	6,390,469	124,704	45,050	10,949,758	9,864,195	1,085,564	-	11.01%
Tota	76,744,442	97,910,109	10,751,621	(3,076,906)	182,329,266	145,365,129	34,880,003		

#### Notes:

\* FY23 revenues and expenditures, and fund balances are from Region's FY23 Annual Report

\*\* Negative Other Revenues for CROSS and SEIL include repayment of excess FY22 fund balances to Regional Incentive Fund



# MHDS SFY2024 Budgets

							Ending Fund
	FY24 Budgeted		FY24 Other	FY24 Budgeted	FY24	FY24 Budgeted	Balance as a
	<b>Beginning Fund</b>		Budgeted	Total Funds	Budgeted	Ending Fund	Percent of
Region	Balance	FY24 State Funds	Revenues	Available	Expenditures	Balance	Expenditures
Care Connections of Northern Iowa	638,213	2,563,000	0	3,201,213	3,038,500	162,713	5%
Central Iowa Community Services	11,374,433	17,845,520	125,000	29,344,953	21,354,815	7,990,138	37%
County Rural Offices of Social Services (CROSS)	850,121	3,131,640	0	3,981,761	3,883,028	<mark>98,733</mark>	3%
County Social Services (CSS)	3,576,676	11,652,840	351,525	15,581,041	13,376,325	2,204,716	16%
Eastern Iowa MHDS Region	5,181,958	12,043,960	0	17,225,918	17,049,724	176,194	1%
Heart of Iowa Region	607,898	4,799,920	0	5,407,818	5,316,003	91,815	2%
MHDS of the East Central Region	5,500,000	24,348,680	750,000	30,598,680	29,200,000	1,398,680	5%
Polk County MHDS Region	0	19,873,760	0	19,873,760	19,683,000	190,760	1%
<b>Rolling Hills Community Services Region</b>	2,275,723	8,723,880	300,000	11,299,603	8,650,277	2,649,326	31%
Sioux River MHDS	2,902,979	4,589,640	81,000	7,573,619	4,884,151	2,689,468	55%
Mental Health Agency of Southest Iowa	1,719,189	9,775,280	151,000	11,645,469	11,091,042	554,427	5%
Southern Hills Regional Mental Health	292,850	1,162,720	0	1,455,570	1,157,560	298,010	26%
Southwest Iowa MHDS Region	1,827,910	7,516,720	53,000	9,397,630	9,397,630	0	0%
Total	36,747,950	128,027,560	1,811,525	166,587,035	148,082,055	18,504,980	

#### Notes:

\* FY24 revenues and expenditures, and fund balances are from Region's FY24 Annual Service and Budget Plans

\*\* South Central Behavioral Health Region & Southeast Iowa Link (SEIL) merged in FY24 to form Mental Health Agency of Southest Iowa

# **Regional Incentive Fund**

\$26.5 million in excess fund balances credited in SFY2023.

\$5.6 million awarded to Polk County Behavioral Health & Disability Services region in SFY2024

\$23,955,430 Incentive Fund balance as of 1/1/2024

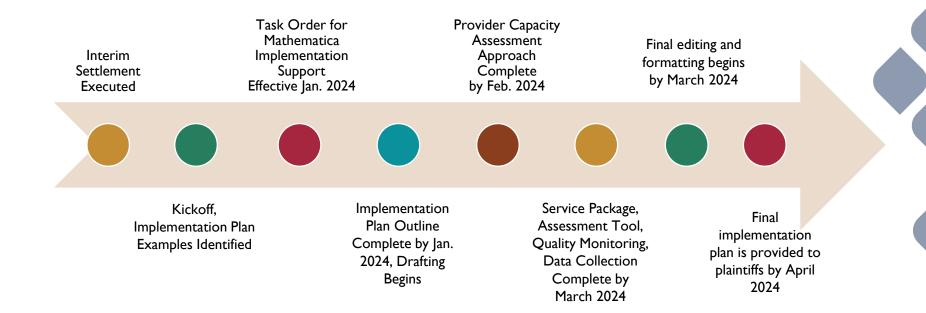
An additional \$15,835,442 anticipated in excess fund balances to be credited in SFY2024

Only Polk County Behavioral Health & Disability Services will meet financial eligibility criteria to apply in SFY2025

# Litigation



# Implementation Plan Milestones



#### **Disparate Access and Services**

- Navigating the system is confusing for lowans accessing services.
- Outcomes for lowans are not satisfactory.
- There's a large amount of duplicative administration system-wide.

Mental Health & Disability Services (MHDS)	Integrated Provider Network (IPN)	Tobacco Community Partnerships
MHDS Regional Governing Boards (13 total)	Contractors (16 total) and their governance structures	Contractors and their governance structure (28 contractors)
MHDS Advisory Committees (26 total)	State Epidemiological	Commission on Tobacco Use
Mental Health and Disability Services Commission	Workgroup and Prevention Partnerships Advisory Council	Prevention and Control
Children's Behavioral Health System State Board		

Mental Health Planning and Advisory Council

17

### Innovation in Iowa's Behavioral Health System



### Questions?

Nick Crawford HHS Legislative Liaison Ncrawfo@dhs.state.ia.us



