Primary Care Adult

July 2, 2020

Primary Care Adult

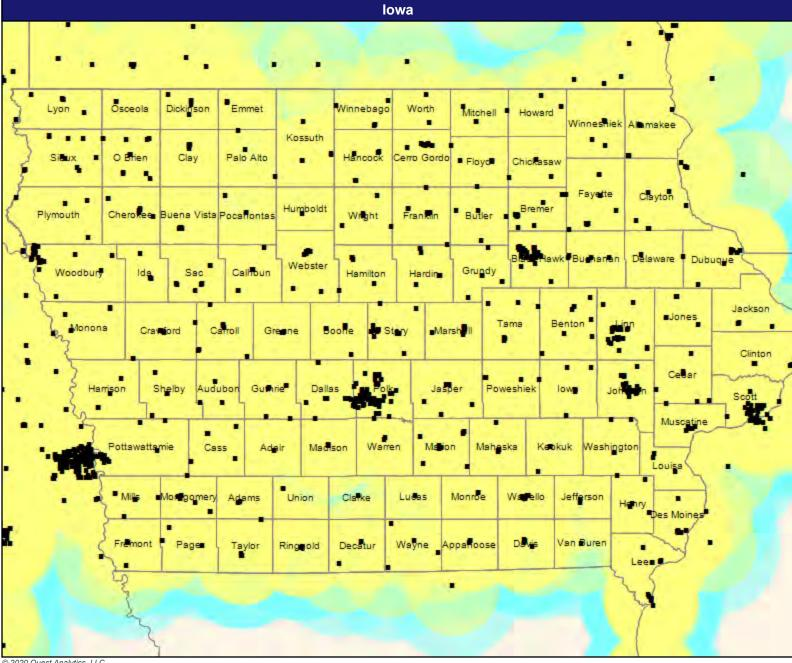
3,410 providers at 1,292 locations

- All providers
- O 20 mile radius
- O 30 mile radius

Service Areas

lowa

40.23 miles



Primary Care Child

July 2, 2020

Primary Care Child

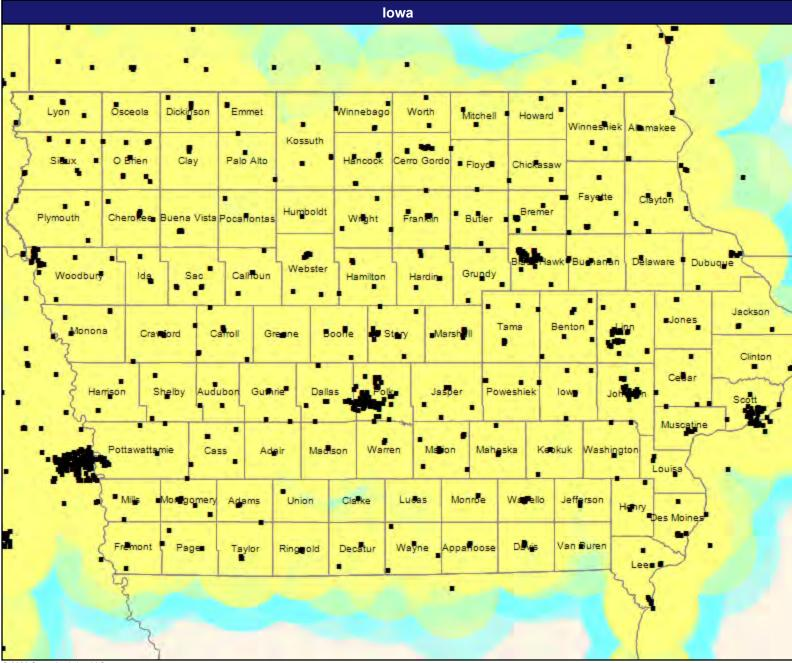
3,860 providers at 1,325 locations

- All providers
- O 20 mile radius
- 30 mile radius

Service Areas

lowa

40.23 miles



Cardiology

July 2, 2020

Cardiology

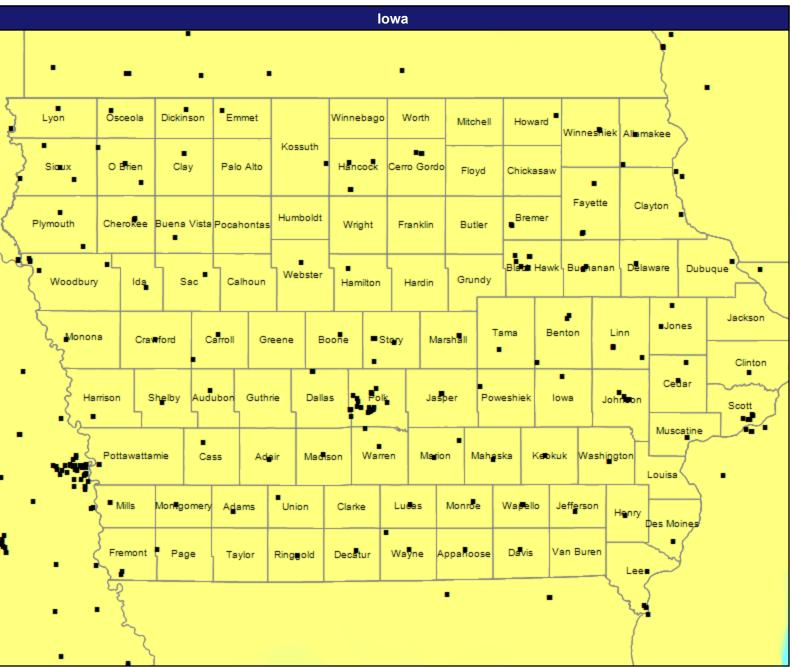
564 providers at 386 locations

- All providers
- 0 60 mile radius
- 90 mile radius

Service Areas

lowa

40.23 miles



Endocrinology

July 2, 2020

Endocrinology

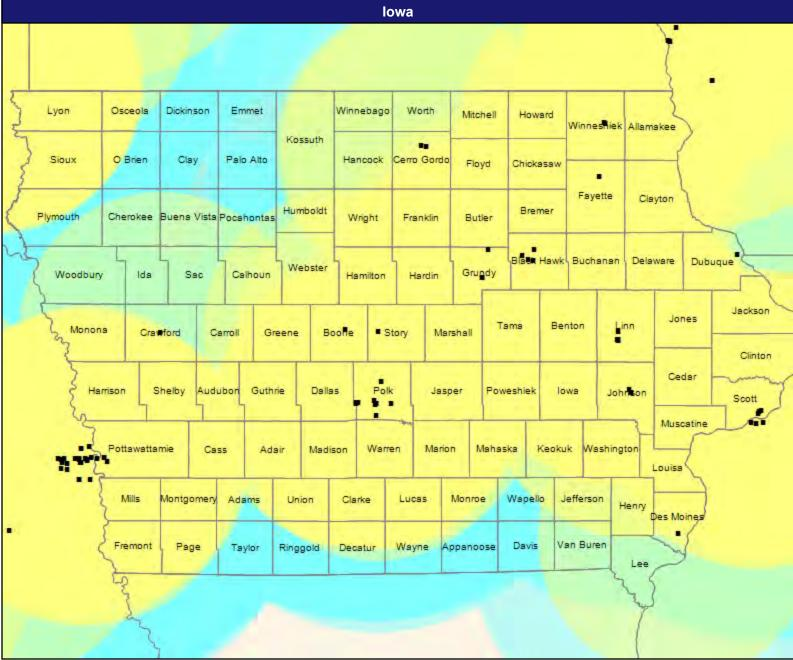
99 providers at 95 locations

- All providers
- 0 60 mile radius
- 90 mile radius

Service Areas

lowa

40.23 miles



Gastroenterology

July 2, 2020

Gastroenterology

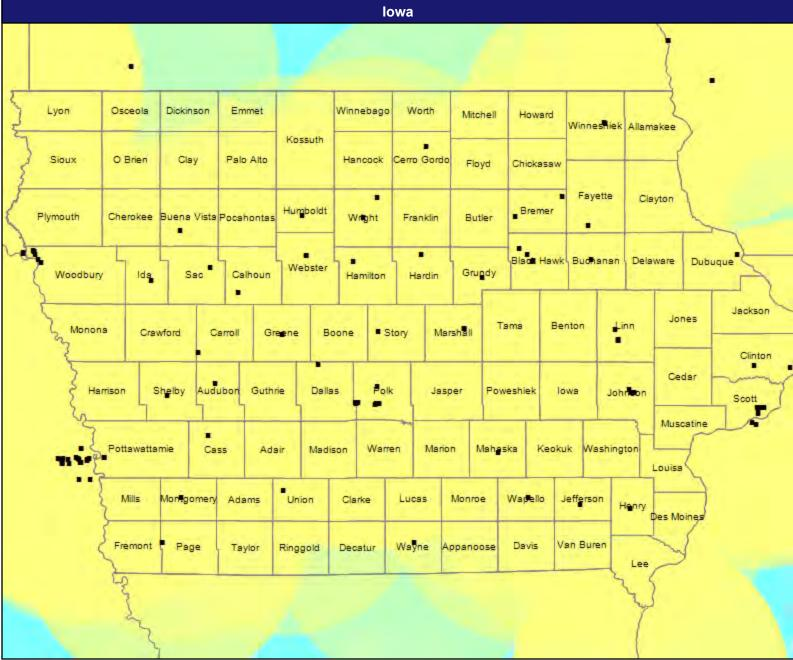
229 providers at 138 locations

- All providers
- 0 60 mile radius
- 90 mile radius

Service Areas

lowa

40.23 miles



Neurology

July 2, 2020

Neurology

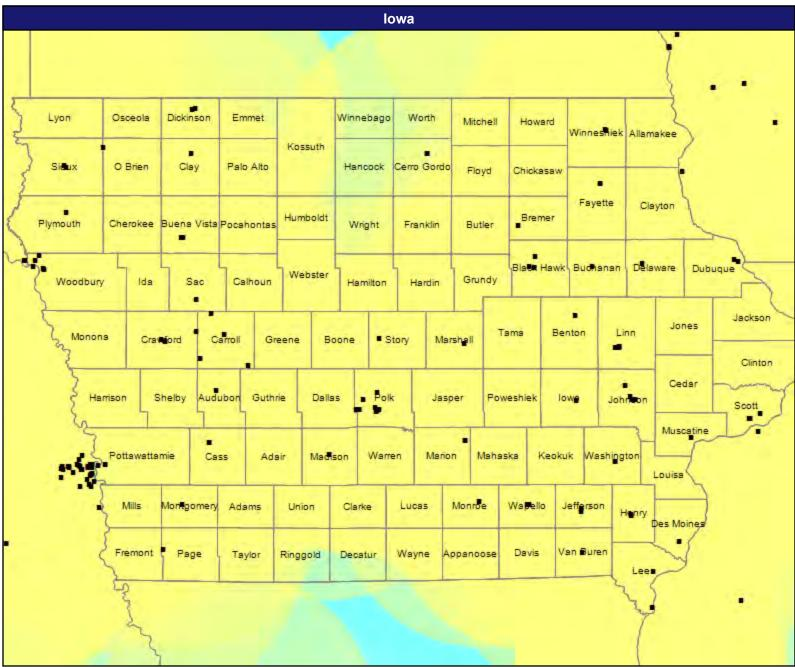
316 providers at 198 locations

- All providers
- 0 60 mile radius
- 90 mile radius

Service Areas

lowa

40.23 miles



Oncology/Hematology

July 2, 2020

Oncology/ Hematology

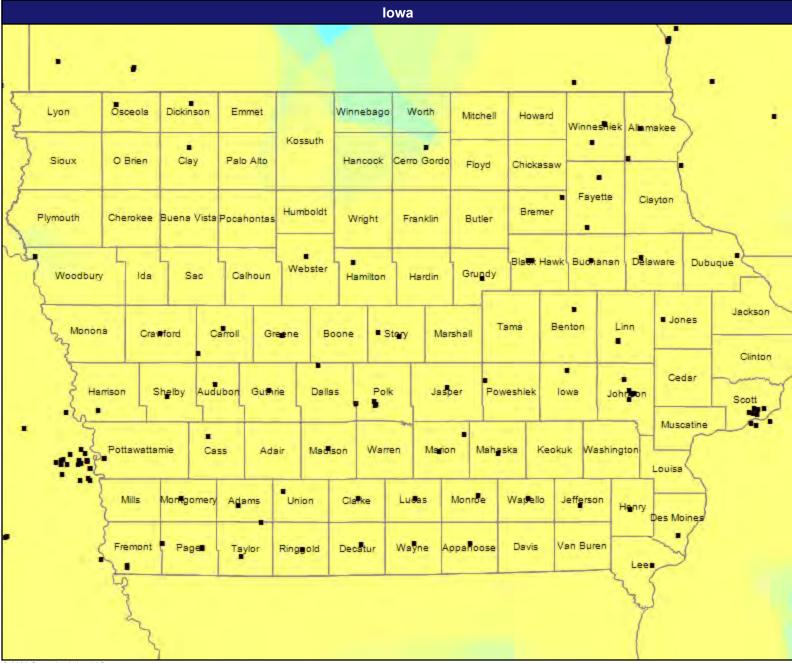
250 providers at 182 locations

- All providers
- 0 60 mile radius
- 90 mile radius

Service Areas

lowa

40.23 miles



8

Orthopedics

July 2, 2020

Orthopedics

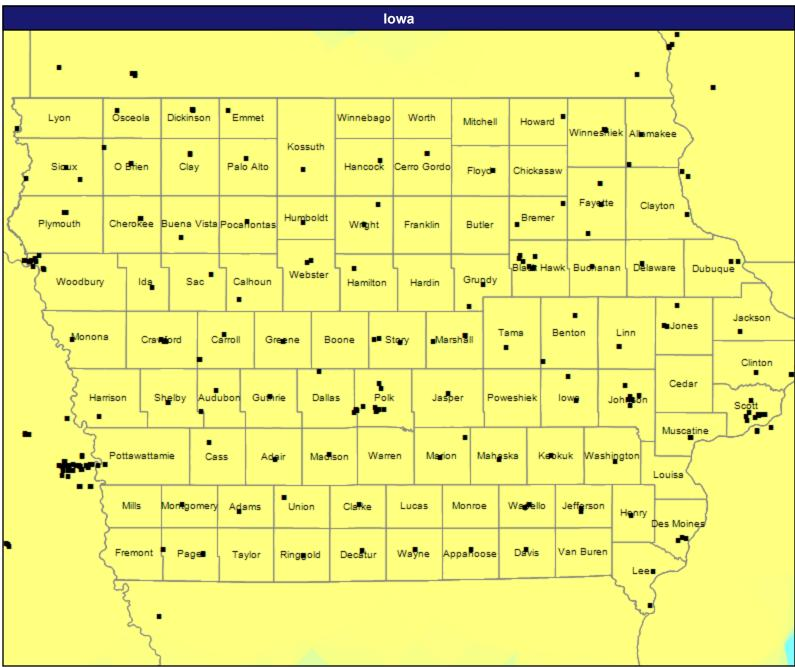
550 providers at 314 locations

- All providers
- 0 60 mile radius
- 90 mile radius

Service Areas

lowa

40.23 miles



Pulmonology

July 2, 2020

Pulmonology

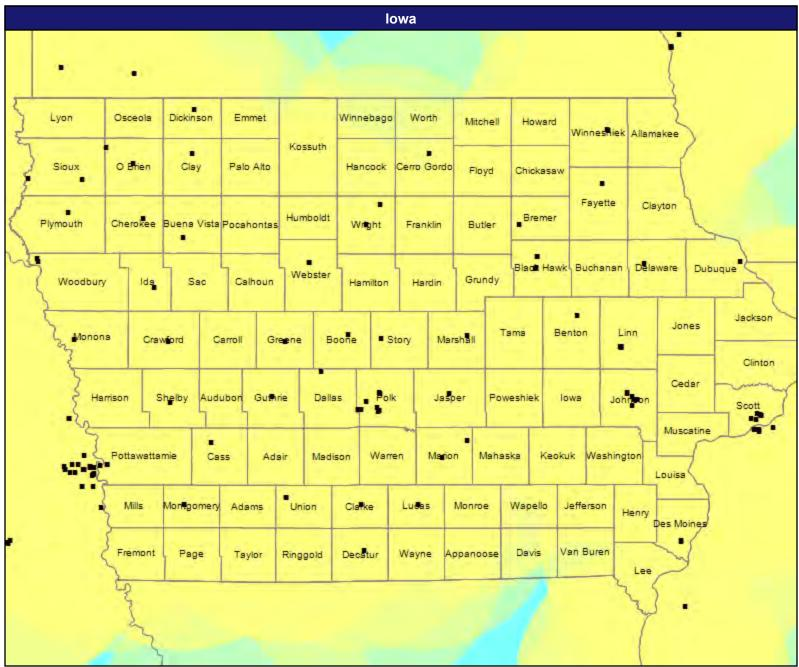
229 providers at 154 locations

- All providers
- 0 60 mile radius
- 90 mile radius

Service Areas

lowa

40.23 miles



Rheumatology

July 2, 2020

Rheumatology

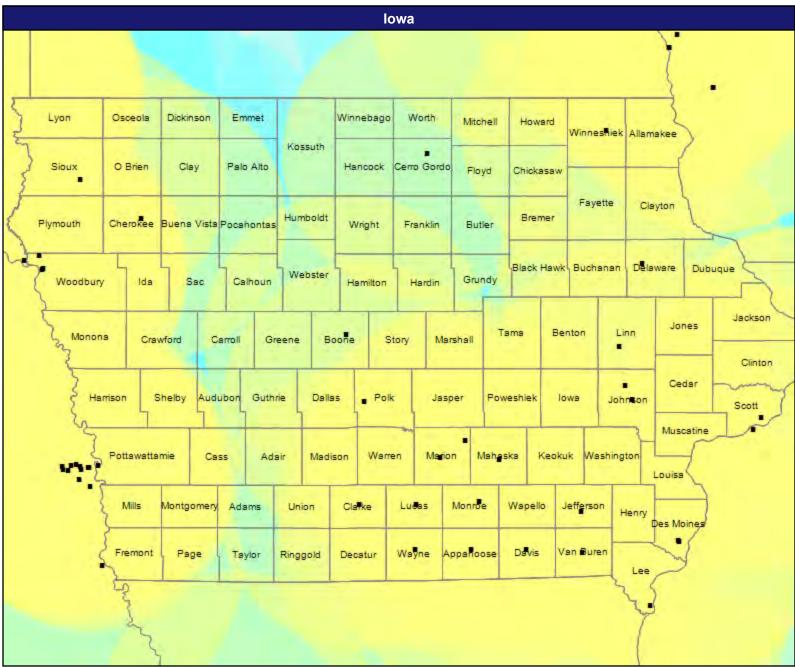
84 providers at 63 locations

- All providers
- 0 60 mile radius
- 90 mile radius

Service Areas

lowa

40.23 miles



Urology

July 2, 2020

Urology

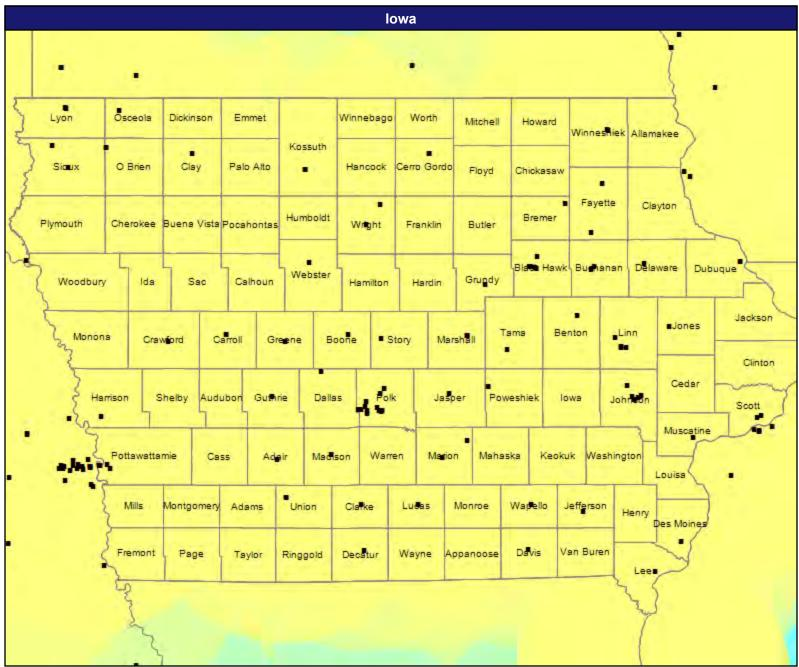
176 providers at 160 locations

- All providers
- 0 60 mile radius
- 90 mile radius

Service Areas

lowa

40.23 miles



11

Hospital

July 2, 2020

Hospital

217 providers at 232 locations

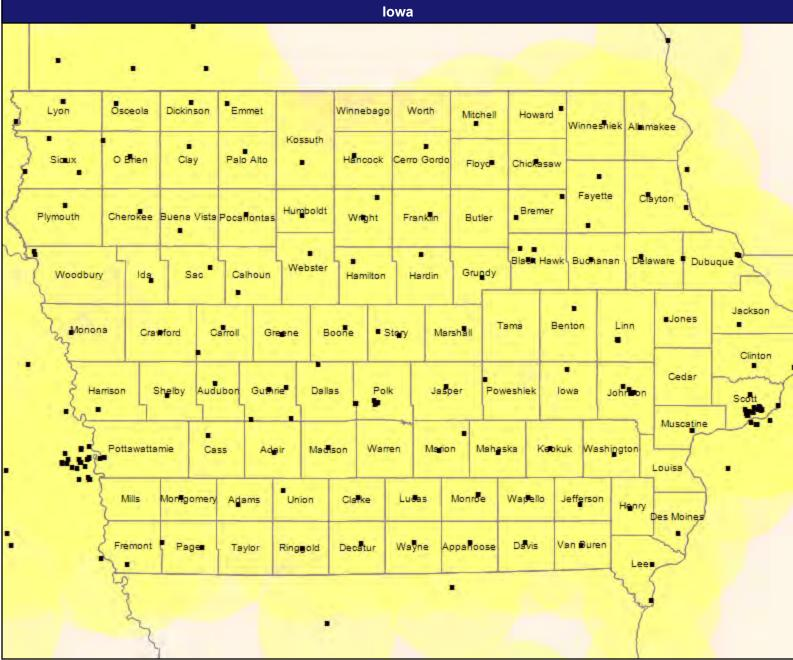
■ All providers

O 30 mile radius

Service Areas

lowa

40.23 miles



13

Pharmacy

July 2, 2020

Pharmacy

1,177 providers at 1,156 locations

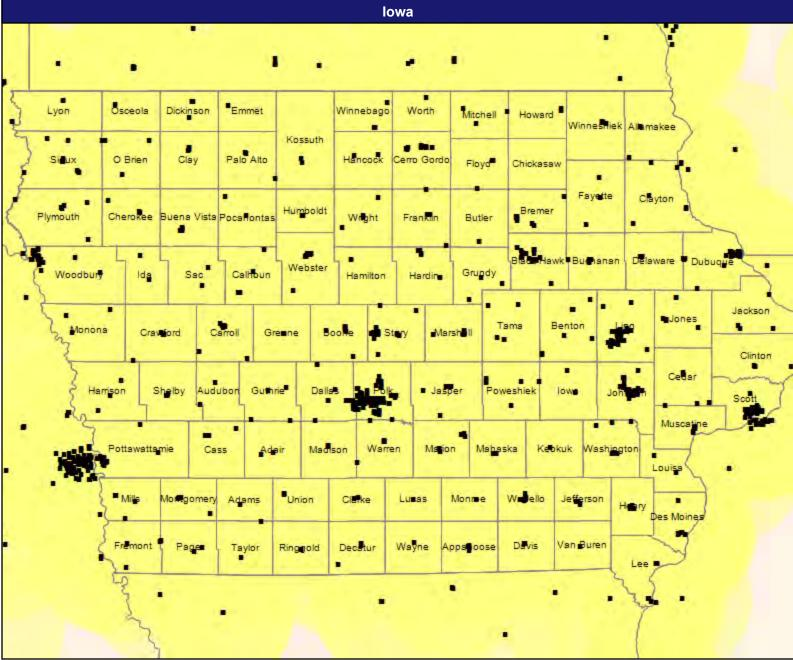
■ All providers

30 mile radius

Service Areas

lowa

40.23 miles



ICF/ID

July 2, 2020

ICF/ ID

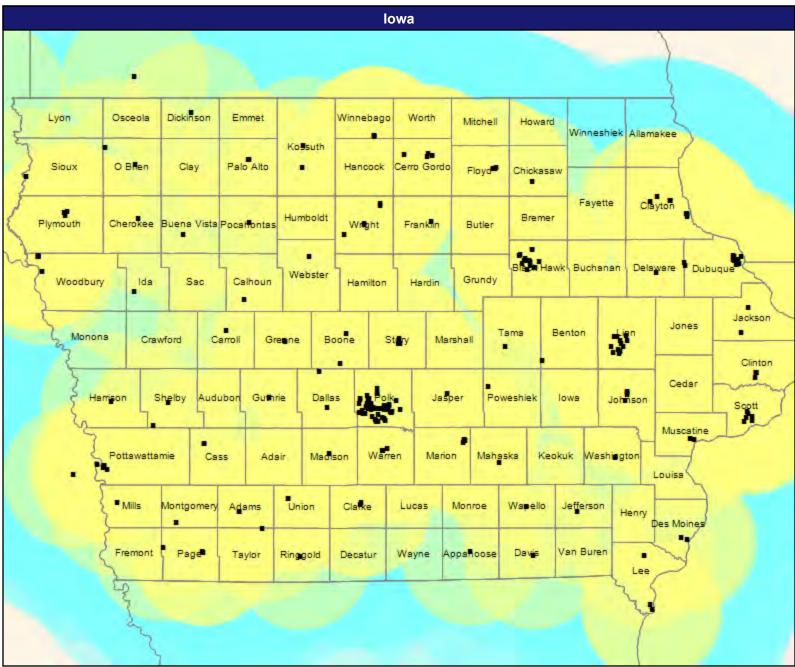
172 providers at 233 locations

- All providers
- O 30 mile radius
- 0 60 mile radius

Service Areas

lowa

40.23 miles



ICF/SNF

July 2, 2020

ICF/ SNF

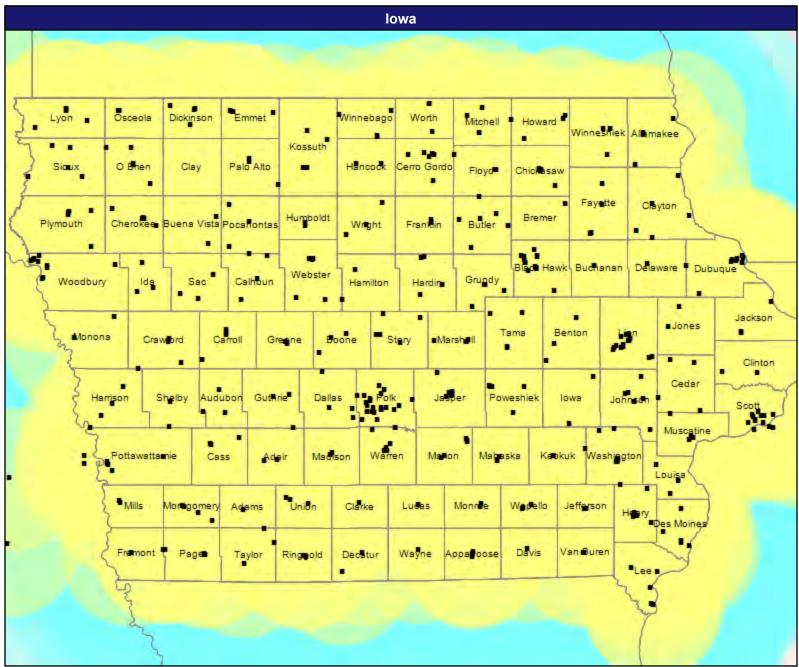
426 providers at 421 locations

- All providers
- O 30 mile radius
- 0 60 mile radius

Service Areas

lowa

40.23 miles



AIDS/HIV Level 1

July 2, 2020

Waiver - AIDS HIV - Level 1

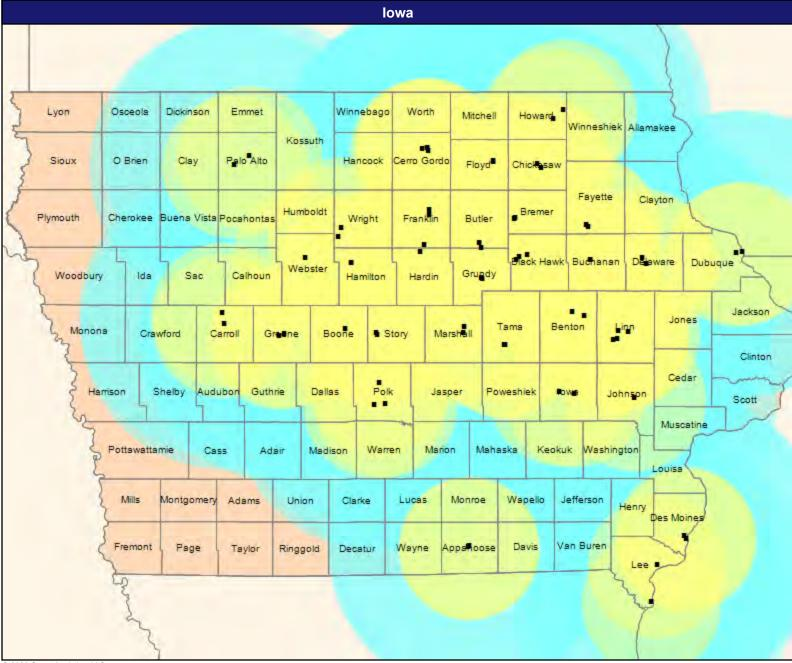
12 providers at 67 locations

- All providers
- O 30 mile radius
- 0 60 mile radius

Service Areas

lowa

40.23 miles



AIDS/HIV Level 2

July 2, 2020

Waiver - AIDS HIV - Level 2

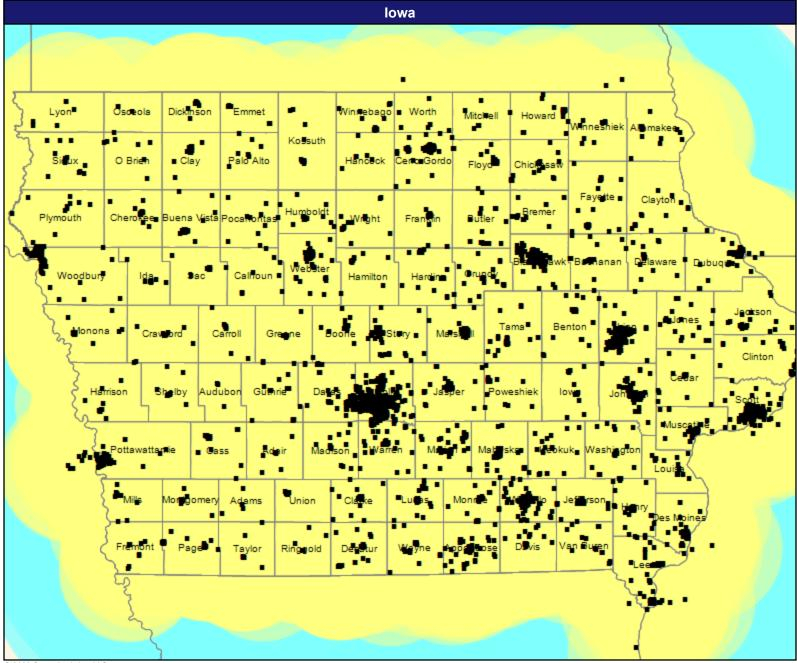
4,248 providers at 4,352 locations

- All providers
- 0 30 mile radius
- 0 60 mile radius

Service Areas

lowa

40.23 miles



AIDS/HIV Level 4

July 2, 2020

Waiver - AIDS HIV - Level 4

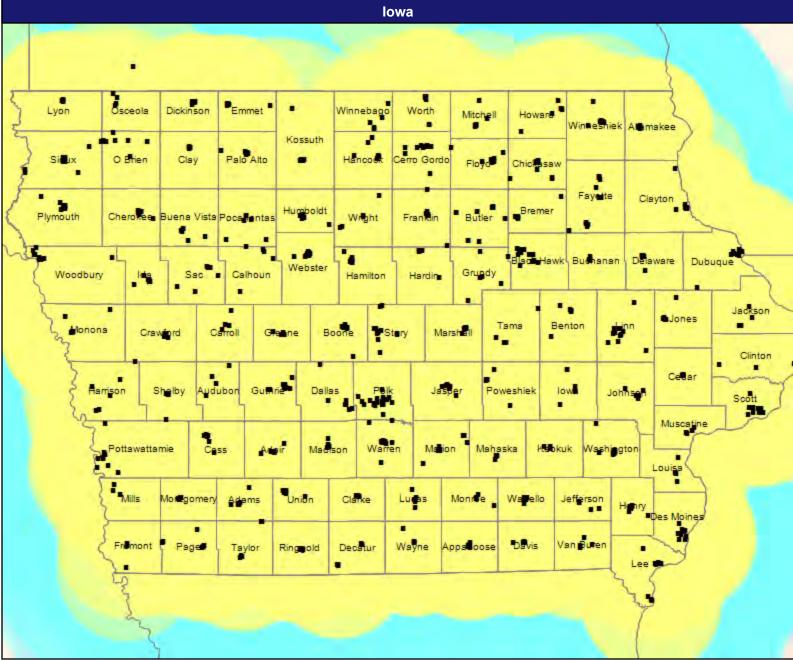
268 providers at 709 locations

- All providers
- O 30 mile radius
- 0 60 mile radius

Service Areas

lowa

40.23 miles



Brain Injury Level 1

July 2, 2020

Waiver - Brain Injury - Level 1

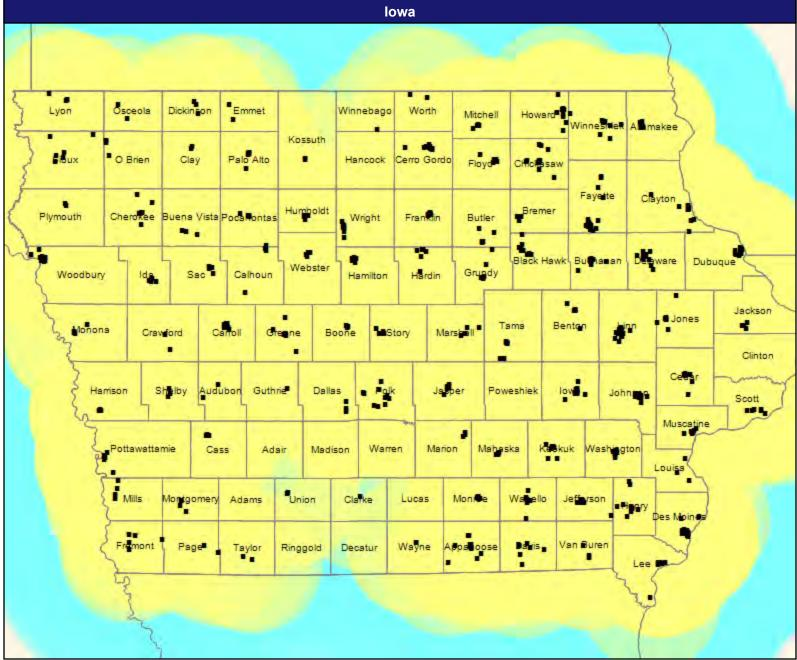
79 providers at 593 locations

- All providers
- 30 mile radius
- 0 60 mile radius

Service Areas

lowa

40.23 miles



Brain Injury Level 2

July 2, 2020

Waiver - Brain Injury - Level 2

389 providers at 944 locations

■ All providers

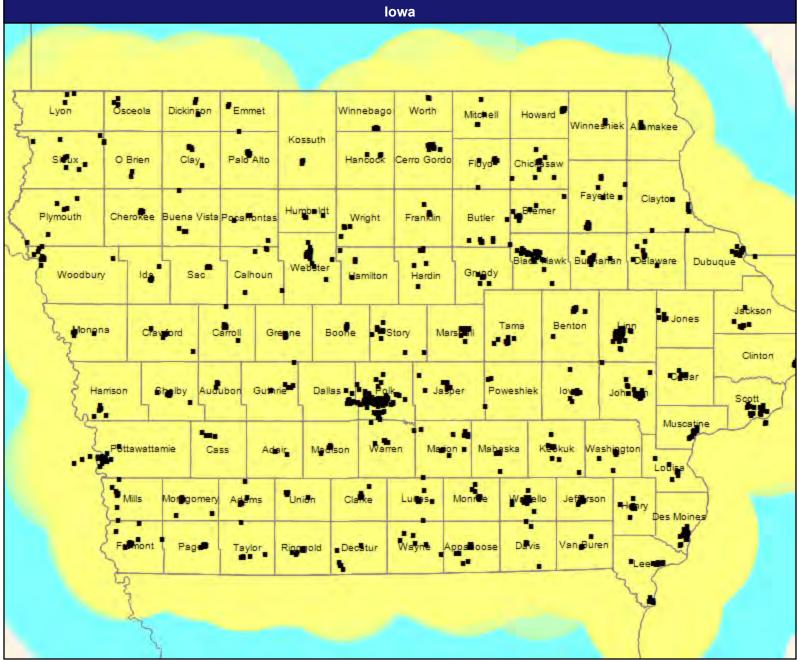
30 mile radius

0 60 mile radius

Service Areas

lowa

40.23 miles



Brain Injury Level 3

July 2, 2020

Waiver - Brain Injury - Level 3

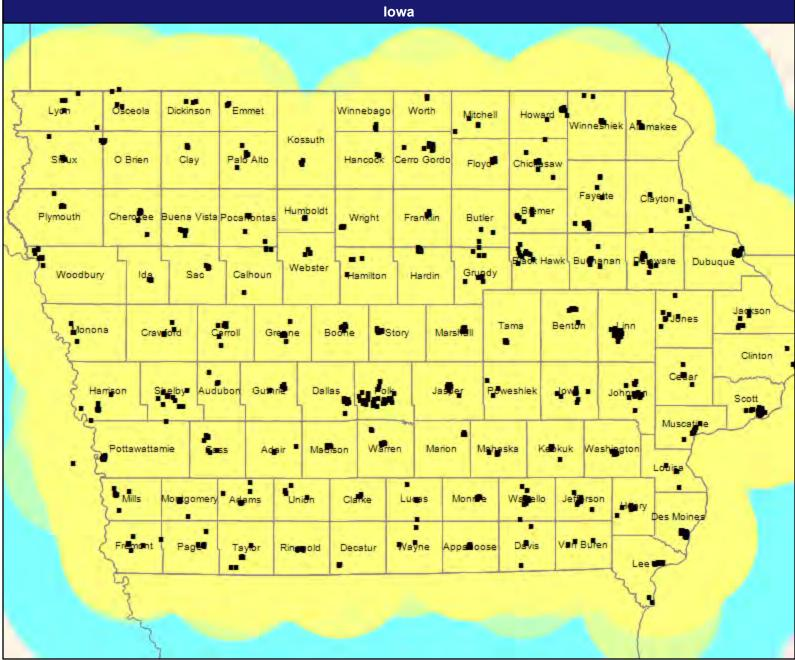
122 providers at 770 locations

- All providers
- O 30 mile radius
- 0 60 mile radius

Service Areas

lowa

40.23 miles



Elderly Level 1

July 2, 2020

Waiver - Elderly - Level 1

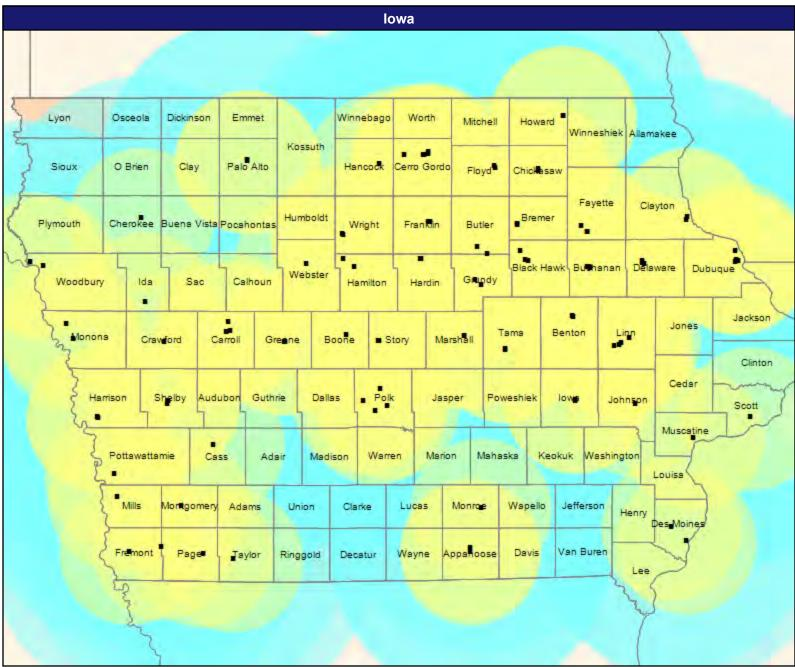
25 providers at 99 locations

- All providers
- O 30 mile radius
- 0 60 mile radius

Service Areas

lowa

40.23 miles



Elderly Level 2

July 2, 2020

Waiver - Elderly - Level 2

5,781 providers at 6,127 locations

■ All providers

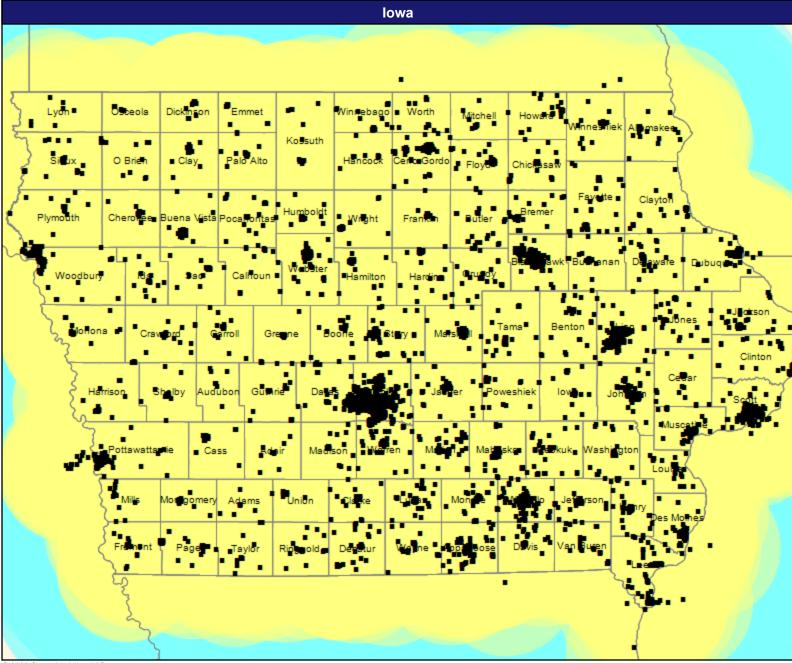
0 30 mile radius

0 60 mile radius

Service Areas

lowa

40.23 miles



Elderly Level 4

July 2, 2020

Waiver - Elderly - Level 4

301 providers at 742 locations

■ All providers

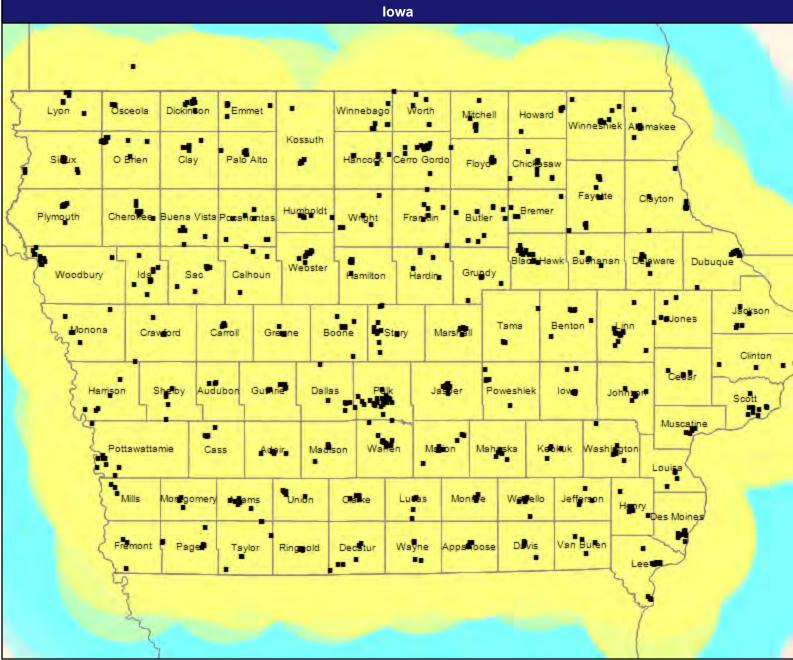
30 mile radius

0 60 mile radius

Service Areas

lowa

40.23 miles



Health & Disability Level 1

July 2, 2020

Waiver - Health & Disability - Level 1

22 providers at 99 locations

■ All providers

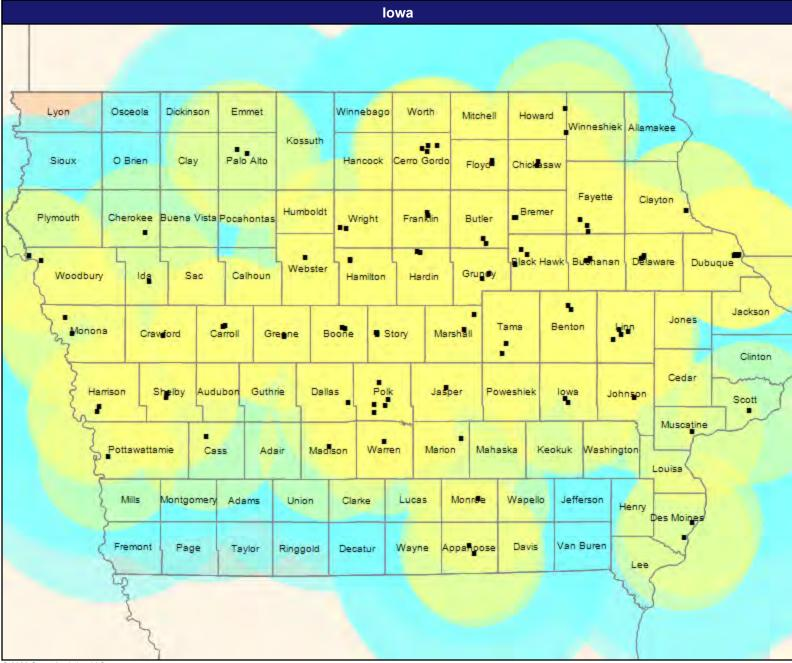
O 30 mile radius

0 60 mile radius

Service Areas

lowa

40.23 miles



Health & Disability Level 2

July 2, 2020

Waiver - Health & Disability -Level 2

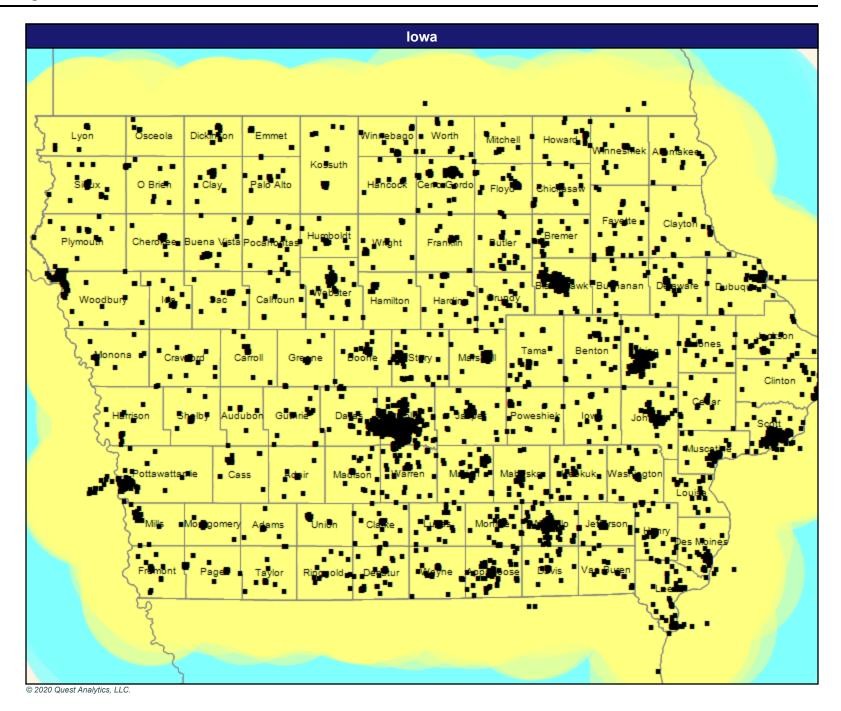
5,135 providers at 5,535 locations

- All providers
- 0 30 mile radius
- 0 60 mile radius

Service Areas

lowa

40.23 miles



Health & Disability Level 4

July 2, 2020

Waiver - Health & Disability - Level 4

269 providers at 710 locations

■ All providers

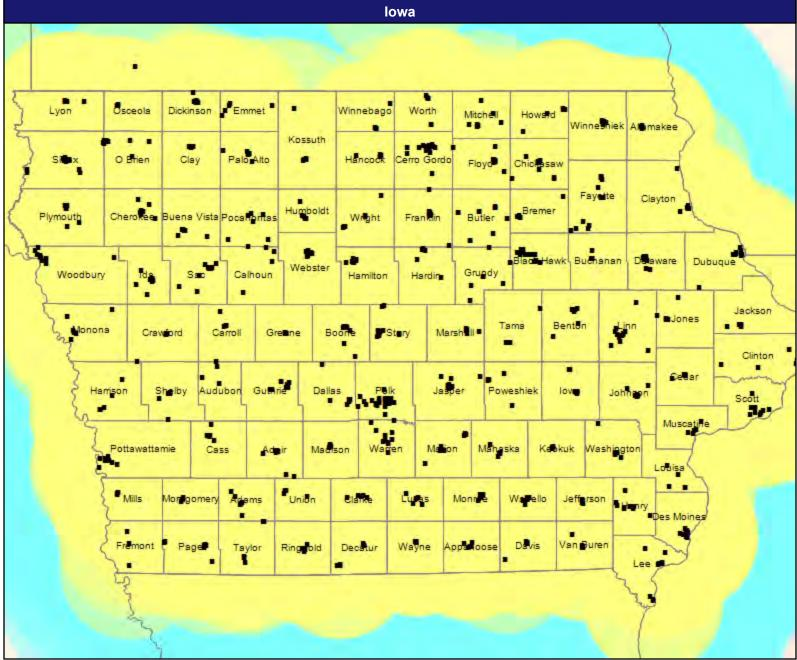
30 mile radius

0 60 mile radius

Service Areas

lowa

40.23 miles



ID Level 1

July 2, 2020

Waiver - ID - Level 1

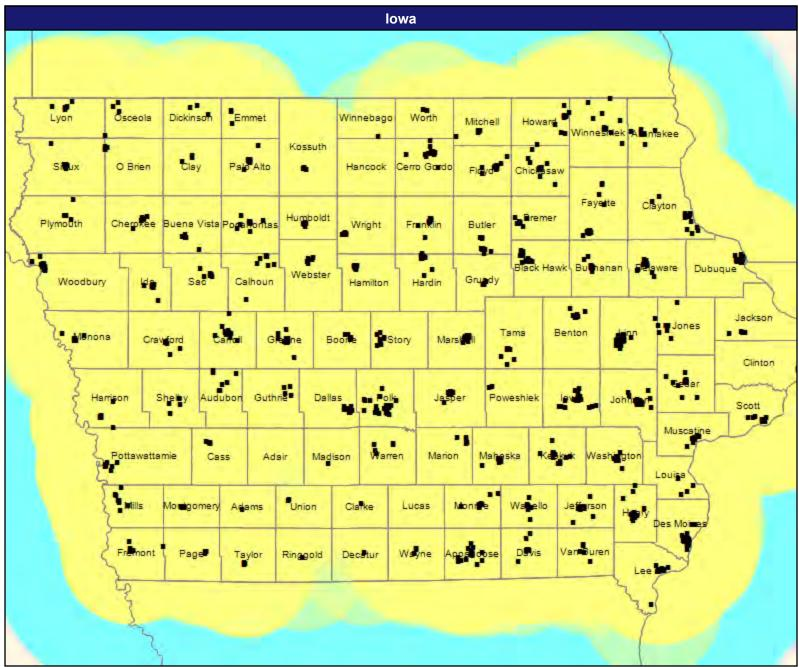
103 providers at 963 locations

- All providers
- O 30 mile radius
- 0 60 mile radius

Service Areas

lowa

40.23 miles



ID Level 2

July 2, 2020

Waiver - ID - Level 2

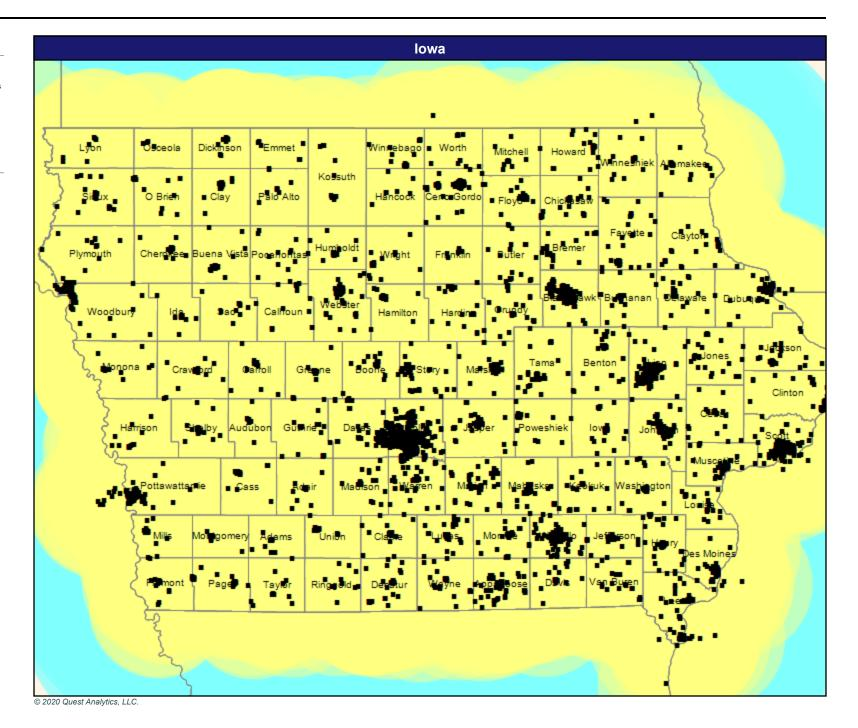
4,716 providers at 5,157 locations

- All providers
- 0 30 mile radius
- 0 60 mile radius

Service Areas

lowa

40.23 miles



ID Level 3

July 2, 2020

Waiver - ID - Level 3

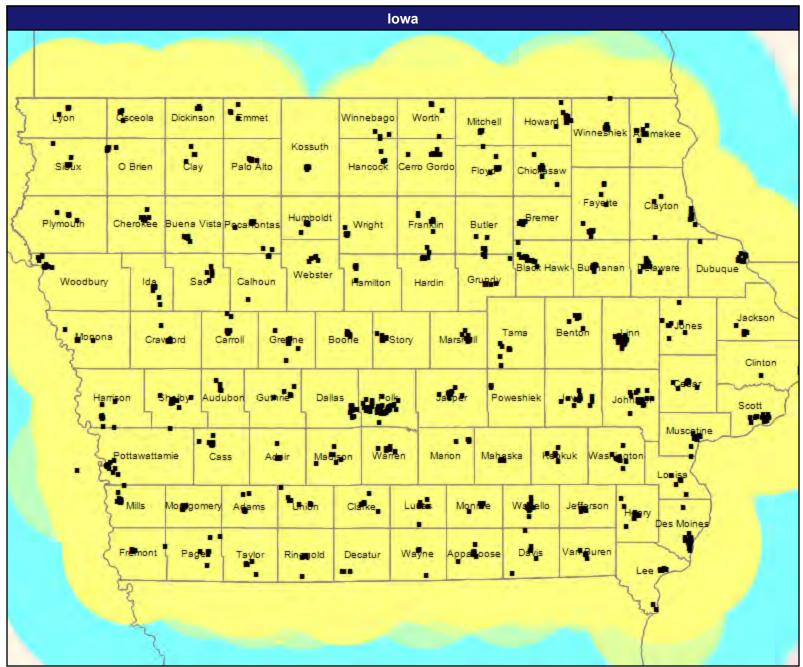
157 providers at 951 locations

- All providers
- O 30 mile radius
- O 60 mile radius

Service Areas

lowa

40.23 miles



Physical Disability Level 2

July 2, 2020

Waiver - Physical Disability -Level 2

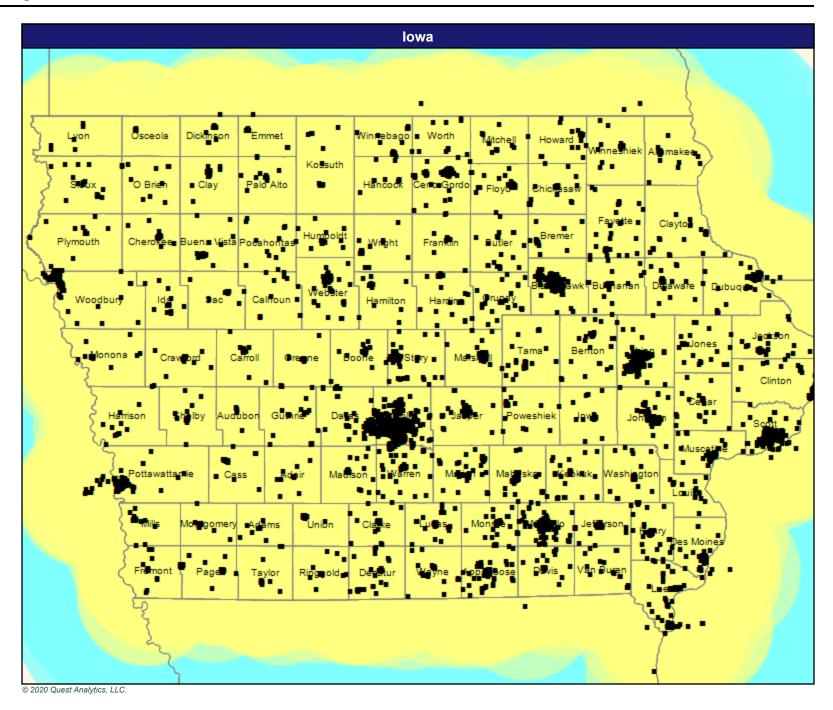
5,020 providers at 5,261 locations

- All providers
- 0 30 mile radius
- 0 60 mile radius

Service Areas

lowa

40.23 miles



Behavioral Health Inpatient

July 2, 2020

Behavioral Health Inpatient

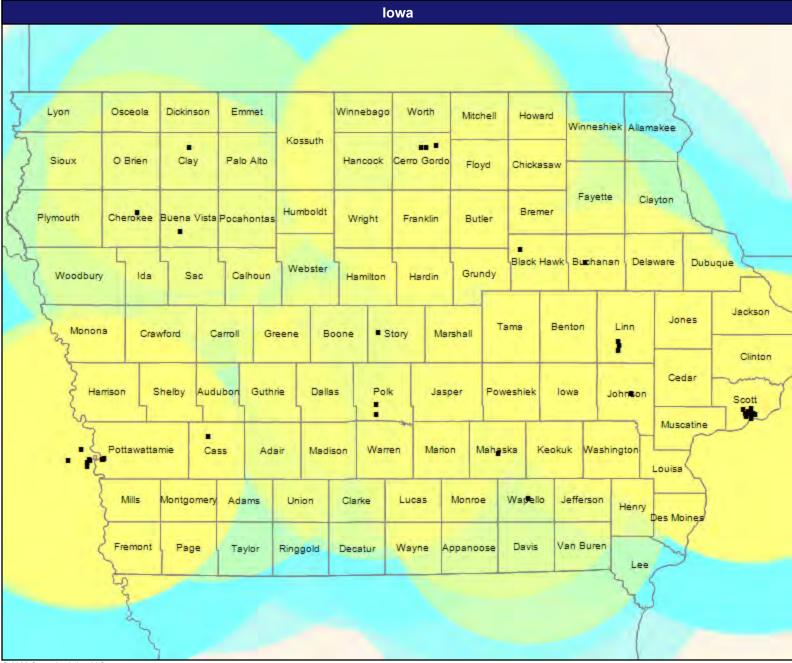
34 providers at 40 locations

- All providers
- 0 60 mile radius
- 90 mile radius

Service Areas

lowa

40.23 miles



Behavioral Health Outpatient

July 2, 2020

Behavioral Health Outpatient

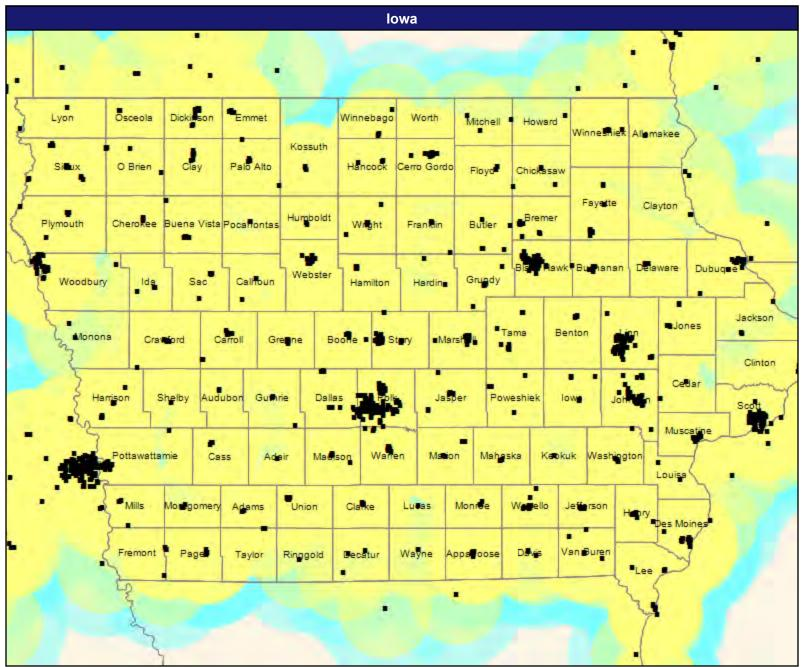
3,492 providers at 1,519 locations

- All providers
- O 20 mile radius
- 30 mile radius

Service Areas

lowa

40.23 miles



Habilitation Level 1

July 2, 2020

Waiver - Habilitation - Level 1

84 providers at 540 locations

■ All providers

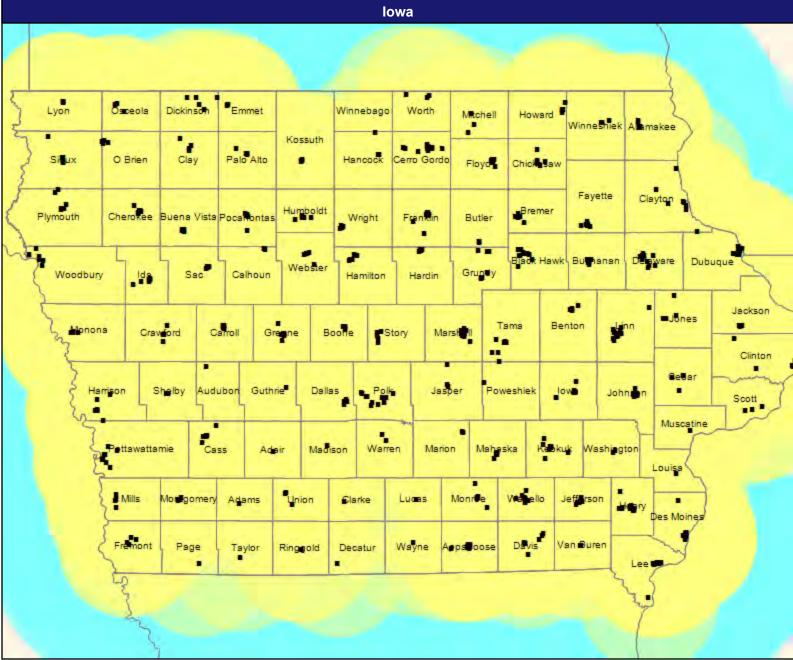
O 30 mile radius

0 60 mile radius

Service Areas

lowa

40.23 miles



Habilitation Level 3

July 2, 2020

Waiver - Habilitation - Level 3

100 providers at 493 locations

■ All providers

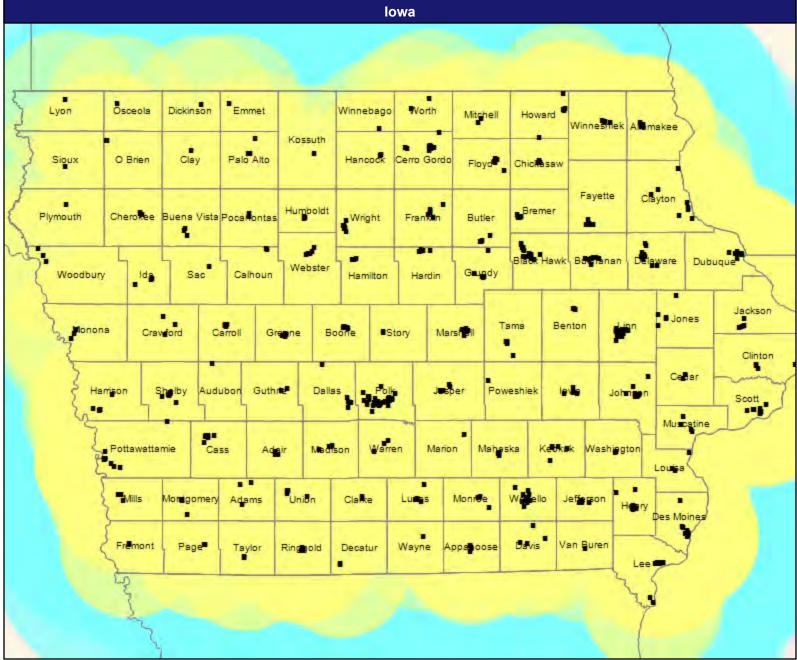
O 30 mile radius

0 60 mile radius

Service Areas

lowa

40.23 miles



Children's Mental Health Level 1

July 2, 2020

Waiver - CMH - Level 1

38 providers at 347 locations

■ All providers

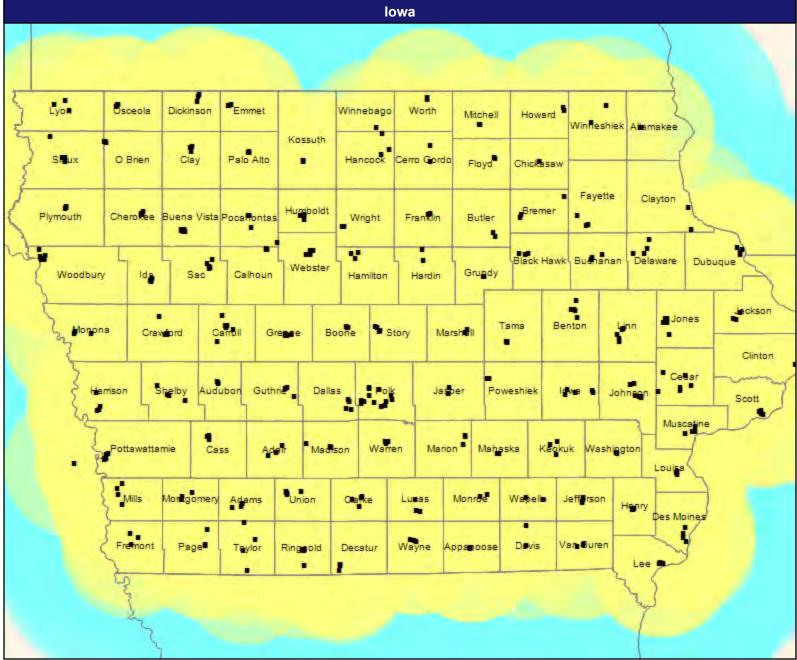
O 30 mile radius

0 60 mile radius

Service Areas

lowa

40.23 miles



Pediatric Cardiology

July 2, 2020

Pediatric - Cardiology

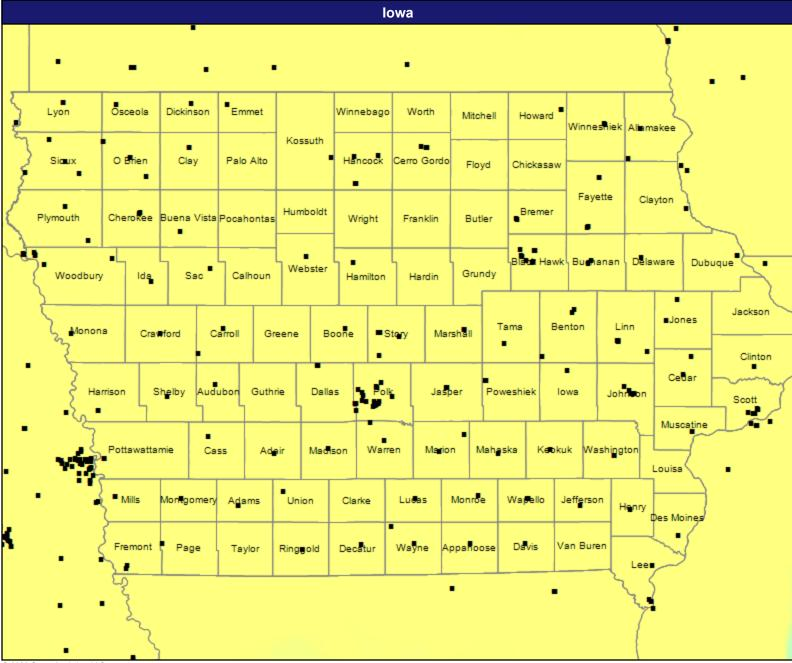
580 providers at 397 locations

- All providers
- 0 60 mile radius
- 90 mile radius

Service Areas

lowa

40.23 miles



Pediatric Endocrinology

July 2, 2020

Pediatric - Endocrinology

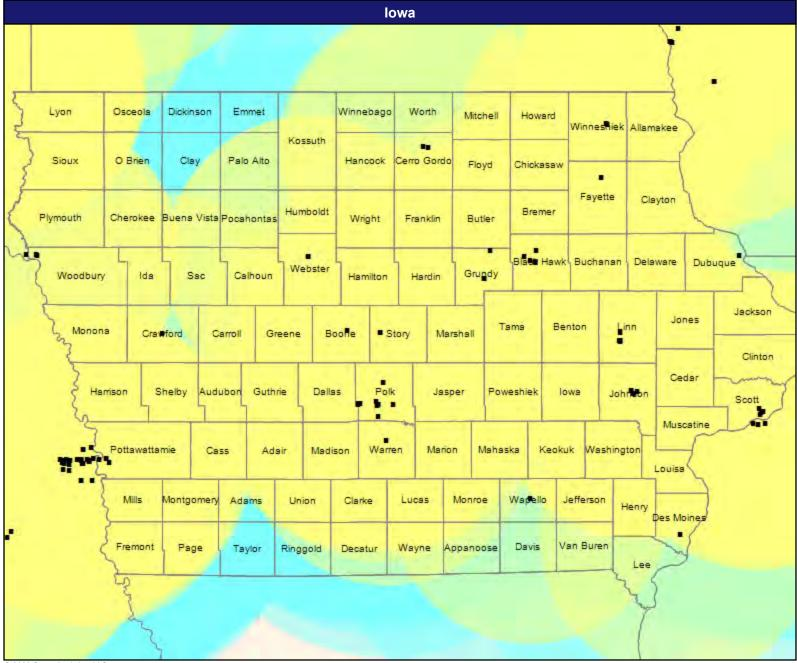
142 providers at 122 locations

- All providers
- 0 60 mile radius
- 90 mile radius

Service Areas

lowa

40.23 miles



Pediatric Gastroenterology

July 2, 2020

Pediatric - Gastroenterology

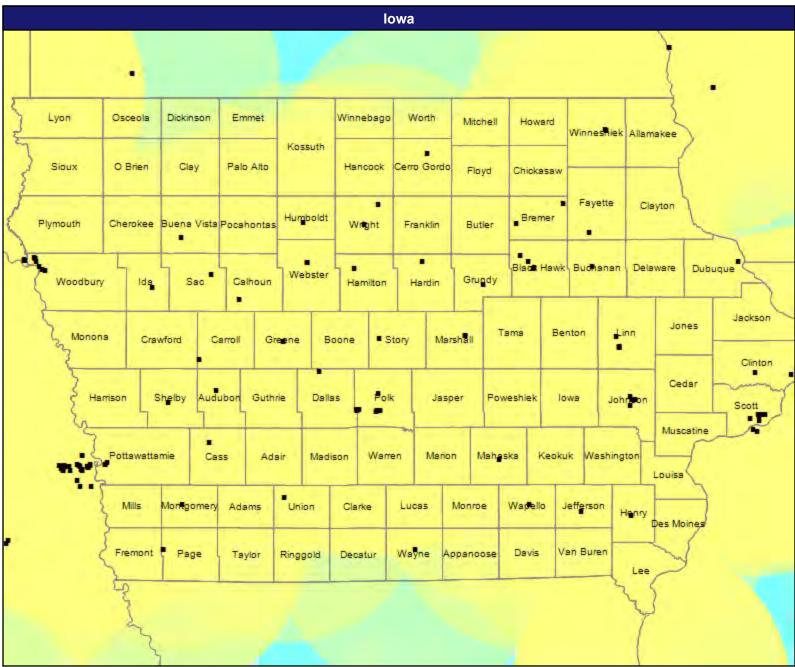
262 providers at 164 locations

- All providers
- 0 60 mile radius
- 90 mile radius

Service Areas

lowa

40.23 miles



Pediatric Neurology

July 2, 2020

Pediatric - Neurology

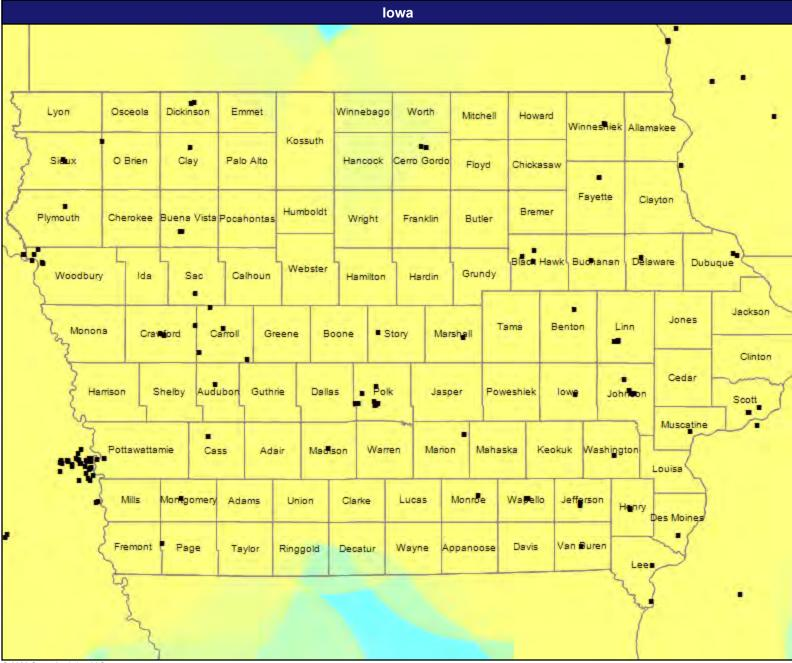
346 providers at 206 locations

- All providers
- 0 60 mile radius
- 90 mile radius

Service Areas

lowa

40.23 miles



Pediatric Oncology/Hematology

July 2, 2020

Pediatric - Oncology/ Hematology

278 providers at 191 locations

■ All providers

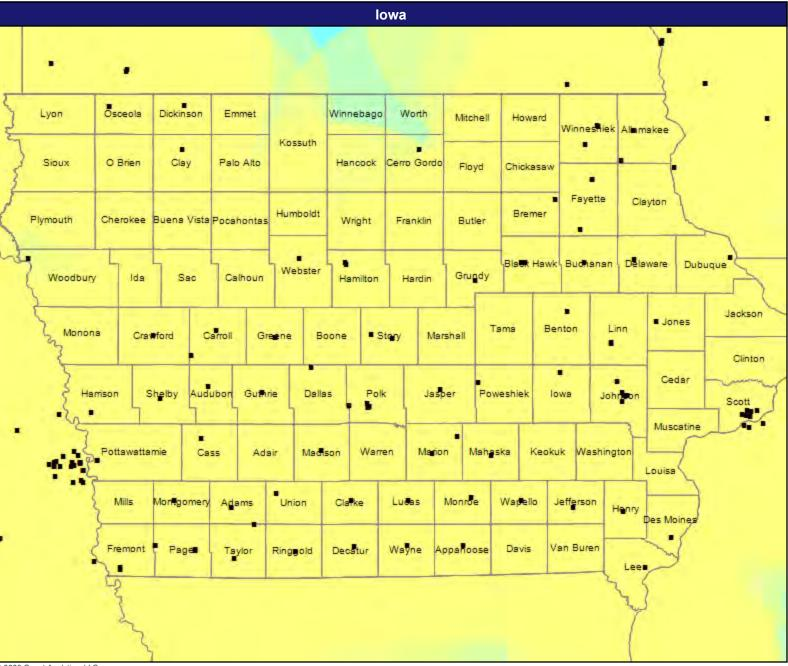
0 60 mile radius

90 mile radius

Service Areas

lowa

40.23 miles



Pediatric Orthopedics

July 2, 2020

Pediatric - Orthopedics

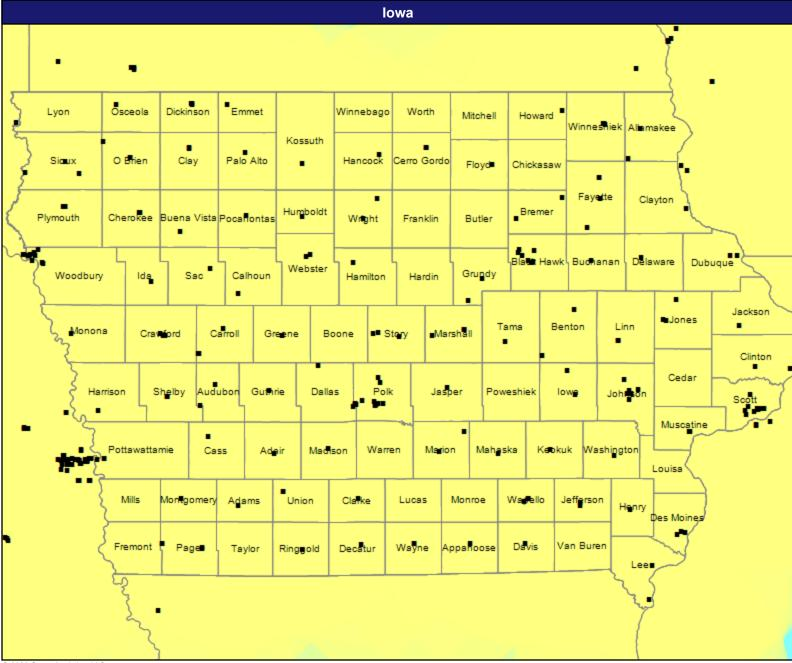
556 providers at 316 locations

- All providers
- 0 60 mile radius
- 90 mile radius

Service Areas

lowa

40.23 miles



Pediatric Pulmonology

July 2, 2020

Pediatric - Pulmonology

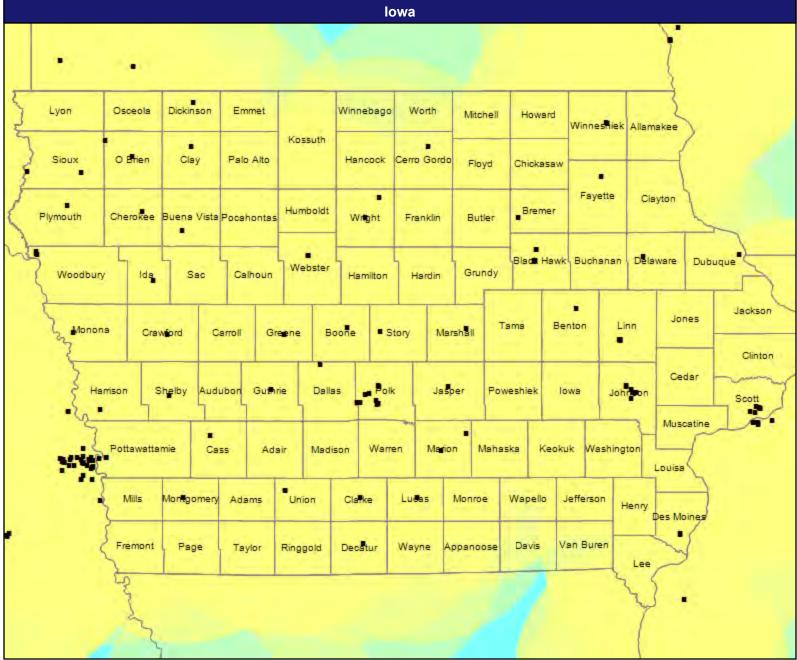
255 providers at 182 locations

- All providers
- 0 60 mile radius
- 90 mile radius

Service Areas

lowa

40.23 miles



Pediatric Rheumatology

July 2, 2020

Pediatric - Rheumatology

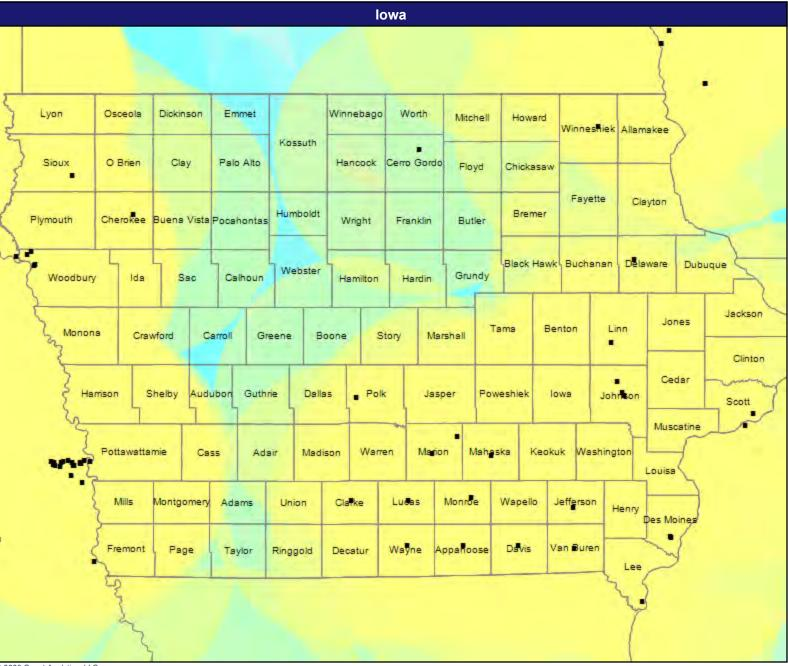
95 providers at 73 locations

- All providers
- 0 60 mile radius
- 90 mile radius

Service Areas

lowa

40.23 miles



Pediatric Urology

July 2, 2020

Pediatric - Urology

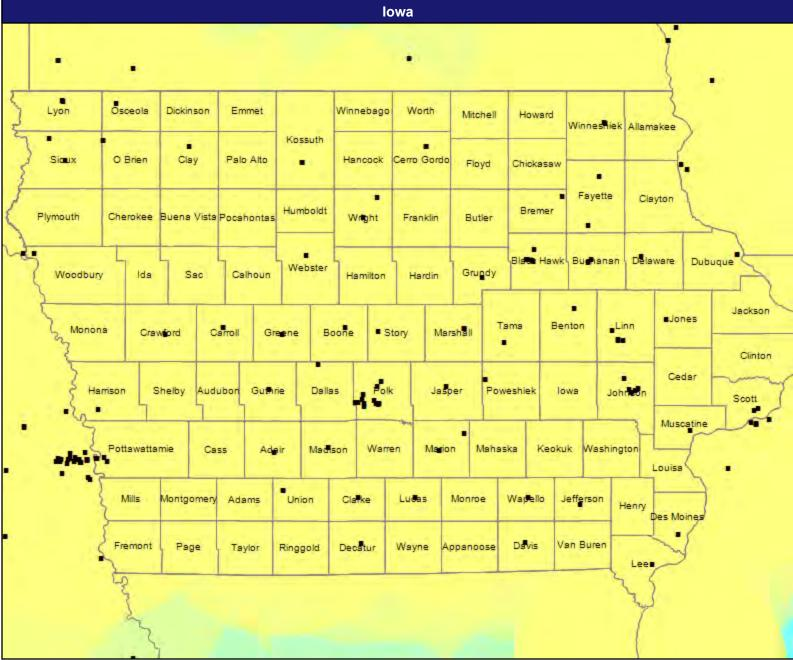
180 providers at 165 locations

- All providers
- 0 60 mile radius
- 90 mile radius

Service Areas

lowa

40.23 miles



DME

July 2, 2020

DME

678 providers at 661 locations

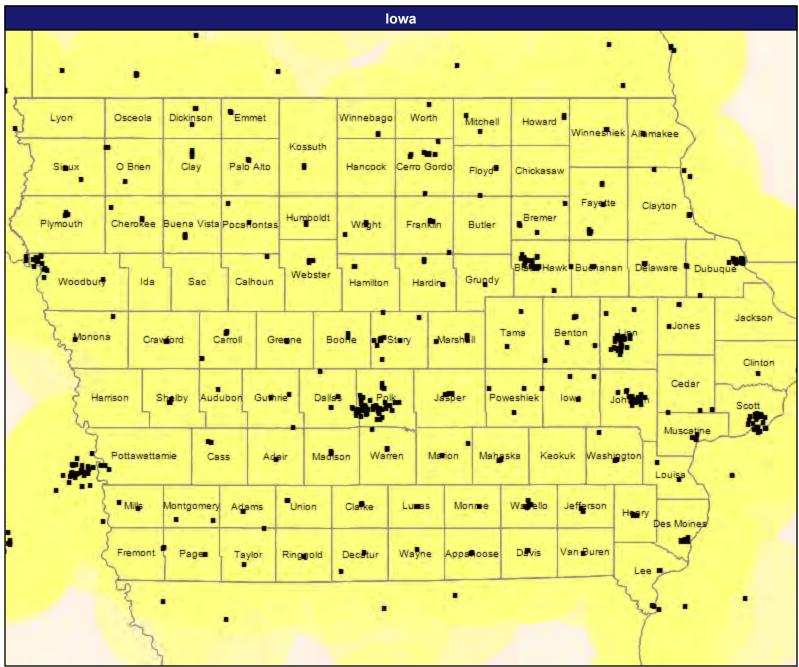
■ All providers

O 30 mile radius

Service Areas

lowa

40.23 miles



July 2, 2020

Quest Analytics Suite
Version 2019.4
Distance Method:
EstimatedDriving Distance
IA Medicaid Geo

Overall Results	
Phase Phase	Elapsed Time
Geocoding Phase	00:00:48.333
Printing Phase	00:02:59.599
Total Runtime	00:03:47.933

Geocoding Phase							
	Re	Records Geocoded			Records Not Geocoded		
Resource	Address	Distributive	Point Zip	Not licensed	Invalid Zip	Elapsed Time	
Primary Care Adult ([Sheet1\$] @ \\STLGEODP001\Provider Data\lowa Total	. 0	0	0	0	0	00:00:48.224	
Primary Care Child ([Sheet1\$] @ \\STLGEODP001\Provider Data\lowa Total.	0	0	0	0	0	00:00:48.333	
Cardiology ([Sheet1\$] @ \\STLGEODP001\Provider Data\lowa Total Care\G.	. 0	0	0	0	0	00:00:24.784	
Endocrinology ([Sheet1\$] @ \\STLGEODP001\Provider Data\lowa Total Car	. 0	0	0	0	0	00:00:21.549	
Gastroenterology ([Sheet1\$] @ \\STLGEODP001\Provider Data\lowa Total C	0	0	0	0	0	00:00:24.393	
Neurology ([Sheet1\$] @ \\STLGEODP001\Provider Data\lowa Total Care\Ge.	0	0	0	0	0	00:00:24.424	
Oncology/ Hematology ([Sheet1\$] @ \\STLGEODP001\Provider Data\lowa T.	0	0	0	0	0	00:00:24.440	
Orthopedics ([Sheet1\$] @ \\STLGEODP001\Provider Data\lowa Total Care\	. 0	0	0	0	0	00:00:24.659	
Pulmonology ([Sheet1\$] @ \\STLGEODP001\Provider Data\lowa Total Care\.	0	0	0	0	0	00:00:24.393	
$Rheumatology \ ([Sheet1\$] @ \ \ \ \ \ \ \ \ \ \ \ \ \ \ \ \ \ \ $. 0	0	0	0	0	00:00:21.487	
Urology ([Sheet1\$] @ \\STLGEODP001\Provider Data\lowa Total Care\Geos.	0	0	0	0	0	00:00:24.362	
Hospital ([Sheet1\$] @ \\STLGEODP001\Provider Data\lowa Total Care\Geo	. 0	0	0	0	0	00:00:24.378	
Pharmacy ([Sheet1\$] @ \\STLGEODP001\Provider Data\lowa Total Care\Ge.	0	0	0	0	0	00:00:24.690	
ICF/ ID ([Sheet1\$] @ \\STLGEODP001\Provider Data\lowa Total Care\Geos\.	0	0	0	0	0	00:00:21.643	
ICF/ SNF ([Sheet1\$] @ \\STLGEODP001\Provider Data\lowa Total Care\Ge	. 0	0	0	0	0	00:00:24.456	
Waiver - AIDS HIV - Level 1 ([Sheet1\$] @ \\STLGEODP001\Provider Data\lo	0	0	0	0	0	00:00:21.487	
Waiver - AIDS HIV - Level 2 ([Sheet1\$] @ \\STLGEODP001\Provider Data\lo	0	0	0	0	0	00:00:24.799	
Waiver - AIDS HIV - Level 4 ([Sheet1\$] @ \\STLGEODP001\Provider Data\lo	0	0	0	0	0	00:00:24.456	
Waiver - Brain Injury - Level 1 ([Sheet1\$] @ \\STLGEODP001\Provider Data\.	0	0	0	0	0	00:00:24.393	
Waiver - Brain Injury - Level 2 ([Sheet1\$] @ \\STLGEODP001\Provider Data\	0	0	0	0	0	00:00:24.534	
Waiver - Brain Injury - Level 3 ([Sheet1\$] @ \\STLGEODP001\Provider Data\.	0	0	0	0	0	00:00:02.875	
Waiver - Elderly - Level 1 ([Sheet1\$] @ \\STLGEODP001\Provider Data\low	. 0	0	0	0	0	00:00:02.734	
Waiver - Elderly - Level 2 ([Sheet1\$] @ \\STLGEODP001\Provider Data\low	. 0	0	0	0	0	00:00:21.236	
Waiver - Elderly - Level 4 ([Sheet1\$] @ \\STLGEODP001\Provider Data\low	. 0	0	0	0	0	00:00:02.344	
Waiver - Health & Disability - Level 1 ([Sheet1\$] @ \\STLGEODP001\Provide	0	0	0	0	0	00:00:17.595	
Waiver - Health & Disability - Level 2 ([Sheet1\$] @ \\STLGEODP001\Provide	0	0	0	0	0	00:00:23.361	
Waiver - Health & Disability - Level 4 ([Sheet1\$] @ \\STLGEODP001\Provide		0	0	0	0	00:00:17.908	
Waiver - ID - Level 1 ([Sheet1\$] @ \\STLGEODP001\Provider Data\lowa Tot.		0	0	0	0	00:00:17.970	
Waiver - ID - Level 2 ([Sheet1\$] @ \\STLGEODP001\Provider Data\lowa Tot.		0	0	0	0	00:00:23.283	
Waiver - ID - Level 3 ([Sheet1\$] @ \\STLGEODP001\Provider Data\lowa Tot.		0	0	0	0	00:00:17.970	
Waiver - Physical Disability - Level 2 ([Sheet1\$] @ \\STLGEODP001\Provide.		0	0	0	0	00:00:23.315	
Behavioral Health Inpatient ([Sheet1\$] @ \\STLGEODP001\Provider Data\lo.		0	0	0	0	00:00:17.564	
Behavioral Health Outpatient ([Sheet1\$] @ \\STLGEODP001\Provider Data\I.	0	0	0	0	0	00:00:23.471	

© 2020 Quest Analytics, LLC. Continued on next page...

July 2, 2020

Quest Analytics Suite
Version 2019.4
Distance Method:
EstimatedDriving Distance
IA Medicaid Geo

Geocoding Phase						
	Records Geocoded		Records Not Geocoded			
Resource	Address	Distributive	Point Zip	Not licensed	Invalid Zip	Elapsed Time
Primary Care Adult ([Sheet1\$] @ \\STLGEODP001\Provider Data\lowa Total	0	0	0	0	0	00:00:48.224
Primary Care Child ([Sheet1\$] @ \\STLGEODP001\Provider Data\lowa Total	0	0	0	0	0	00:00:48.333
Cardiology ([Sheet1\$] @ \\STLGEODP001\Provider Data\lowa Total Care\G	0	0	0	0	0	00:00:24.784
Endocrinology ([Sheet1\$] @ \\STLGEODP001\Provider Data\lowa Total Car	0	0	0	0	0	00:00:21.549
Gastroenterology ([Sheet1\$] @ \\STLGEODP001\Provider Data\lowa Total C	0	0	0	0	0	00:00:24.393
Neurology ([Sheet1\$] @ \\STLGEODP001\Provider Data\lowa Total Care\Ge	0	0	0	0	0	00:00:24.424
Oncology/ Hematology ([Sheet1\$] @ \\STLGEODP001\Provider Data\lowa T	0	0	0	0	0	00:00:24.440
Orthopedics ([Sheet1\$] @ \\STLGEODP001\Provider Data\lowa Total Care\		0	0	0	0	00:00:24.659
Pulmonology ([Sheet1\$] @ \\STLGEODP001\Provider Data\lowa Total Care\	0	0	0	0	0	00:00:24.393
Rheumatology ([Sheet1\$] @ \\STLGEODP001\Provider Data\lowa Total Car	0	0	0	0	0	00:00:21.487
Urology ([Sheet1\$] @ \\STLGEODP001\Provider Data\lowa Total Care\Geos	0	0	0	0	0	00:00:24.362
Hospital ([Sheet1\$] @ \\STLGEODP001\Provider Data\lowa Total Care\Geo	0	0	0	0	0	00:00:24.378
Pharmacy ([Sheet1\$] @ \\STLGEODP001\Provider Data\lowa Total Care\Ge	0	0	0	0	0	00:00:24.690

Calculation Phase					
Resource	Elapsed Time				
Page: Primary Care Adult	00:00:48.427				
Page: Primary Care Child	00:00:48.427				
Page: Cardiology	00:00:48.427				
Page: Endocrinology	00:00:48.443				
Page: Gastroenterology	00:00:48.443				
Page: Neurology	00:00:48.443				
Page: Oncology/Hematology	00:00:48.458				
Page: Orthopedics	00:00:48.458				
Page: Pulmonology	00:00:48.458				
Page: Rheumatology	00:00:48.474				
Page: Urology	00:00:48.474				
Page: Hospital	00:00:48.474				
Page: Pharmacy	00:00:48.490				
Page: ICF/ID	00:00:48.490				
Page: ICF/SNF	00:00:48.490				
Page: AIDS/HIV Level 1	00:00:48.505				
Page: AIDS/HIV Level 2	00:00:48.505				
Page: AIDS/HIV Level 4	00:00:48.505				
Page: Brain Injury Level 1	00:00:48.521				
Page: Brain Injury Level 2	00:00:48.521				
Page: Brain Injury Level 3	00:00:48.521				
Page: Elderly Level 1	00:00:48.536				
Page: Elderly Level 2	00:00:48.536				

© 2020 Quest Analytics, LLC. Continued on next page...

July 2, 2020

Quest Analytics Suite Version 2019.4

Distance Method: EstimatedDriving Distance

IA Medicaid Geo

Calculation Phase				
	esource Elapsed Time			
Page: Primary Care Adult	00:00:48.427			
Page: Primary Care Child	00:00:48.427			
Page: Cardiology	00:00:48.427			
Page: Endocrinology	00:00:48.443			
Page: Gastroenterology	00:00:48.443			
Page: Neurology	00:00:48.443			
Page: Oncology/Hematology	00:00:48.458			
Page: Orthopedics	00:00:48.458			
Page: Pulmonology	00:00:48.458			
Page: Rheumatology	00:00:48.474			
Page: Urology	00:00:48.474			
Page: Hospital	00:00:48.474			
Page: Pharmacy	00:00:48.490			
Page: ICF/ID	00:00:48.490			
Page: ICF/SNF	00:00:48.490			
Page: AIDS/HIV Level 1	00:00:48.505			
Page: AIDS/HIV Level 2	00:00:48.505			
Page: AIDS/HIV Level 4	00:00:48.505			
Page: Brain Injury Level 1	00:00:48.521			
Page: Brain Injury Level 2	00:00:48.521			
Page: Brain Injury Level 3	00:00:48.521			
Page: Elderly Level 1	00:00:48.536			
Page: Elderly Level 2	00:00:48.536			

Printing Phase							
Page Type	Page Title	Resource	Filter	Map View	Elapsed Time		
Map Page	Primary Care Adult				00:00:04.563		
Map Page	Primary Care Child				00:00:08.391		
Map Page	Cardiology				00:00:12.095		
Map Page	Endocrinology				00:00:15.392		
Map Page	Gastroenterology				00:00:18.955		
Map Page	Neurology				00:00:22.565		
Map Page	Oncology/Hematology				00:00:26.143		
Map Page	Orthopedics				00:00:30.128		
Map Page	Pulmonology				00:00:33.519		
Map Page	Rheumatology				00:00:36.769		
Map Page	Urology				00:00:40.129		
Map Page	Hospital				00:00:43.645		
Map Page	Pharmacy				00:00:47.130		
Map Page	ICF/ID				00:00:50.521		

Continued on next page... © 2020 Quest Analytics, LLC.

July 2, 2020

Quest Analytics Suite
Version 2019.4
Distance Method:
EstimatedDriving Distance
IA Medicaid Geo

Printing Phase							
Page Type	Page Title	Resource	Filter	Map View	Elapsed Time		
Map Page	Primary Care Adult				00:00:04.563		
Map Page	Primary Care Child				00:00:08.391		
Map Page	Cardiology				00:00:12.095		
Map Page	Endocrinology				00:00:15.392		
Map Page	Gastroenterology				00:00:18.955		
Map Page	Neurology				00:00:22.565		
Map Page	Oncology/Hematology				00:00:26.143		
Map Page	Orthopedics				00:00:30.128		
Map Page	Pulmonology				00:00:33.519		
Map Page	Rheumatology				00:00:36.769		
Map Page	Urology				00:00:40.129		
Map Page	Hospital				00:00:43.645		
Map Page	Pharmacy				00:00:47.130		
Map Page	ICF/ID				00:00:50.521		
Map Page	ICF/SNF				00:00:54.162		
Map Page	AIDS/HIV Level 1				00:00:57.615		
Map Page	AIDS/HIV Level 2				00:01:03.053		
Map Page	AIDS/HIV Level 4				00:01:06.694		
Map Page	Brain Injury Level 1				00:01:10.445		
Map Page	Brain Injury Level 2				00:01:14.367		
Map Page	Brain Injury Level 3				00:01:18.243		
Map Page	Elderly Level 1				00:01:21.727		
Map Page	Elderly Level 2				00:01:28.197		
Map Page	Elderly Level 4				00:01:31.900		
Map Page	Health & Disability Level 1				00:01:35.307		
Map Page	Health & Disability Level 2				00:01:41.464		
Map Page	Health & Disability Level 4				00:01:45.246		
Map Page	ID Level 1				00:01:49.230		
Map Page	ID Level 2				00:01:55.137		
Map Page	ID Level 3				00:01:58.903		
Map Page	Physical Disability Level 2				00:02:04.888		
Map Page	Behavioral Health Inpatient				00:02:08.358		