Network Access Analysis

Hawki Delta Dental of Iowa

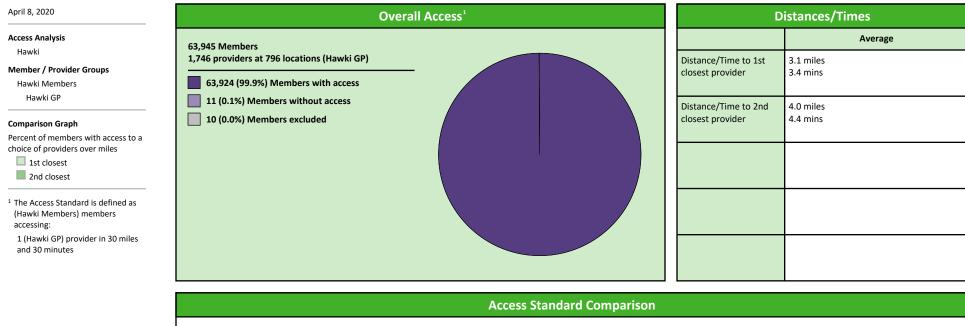
April 8, 2020

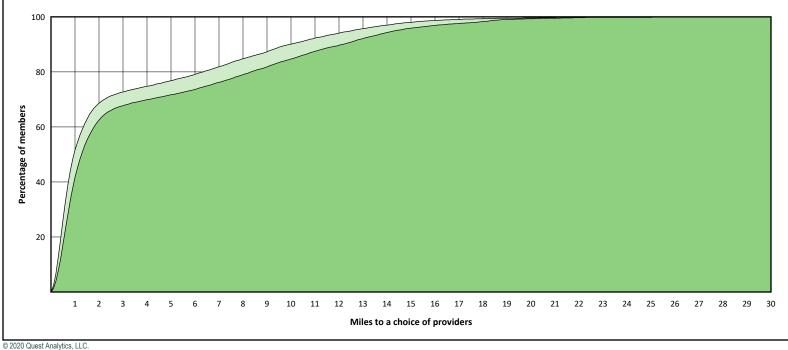
Created with the Quest Analytics Suite Copyright © 2003-20 Quest Analytics, LLC.

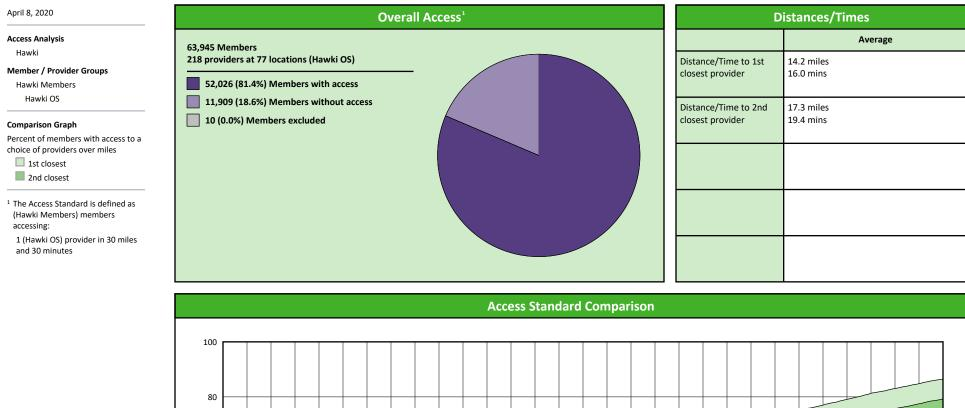
Contents

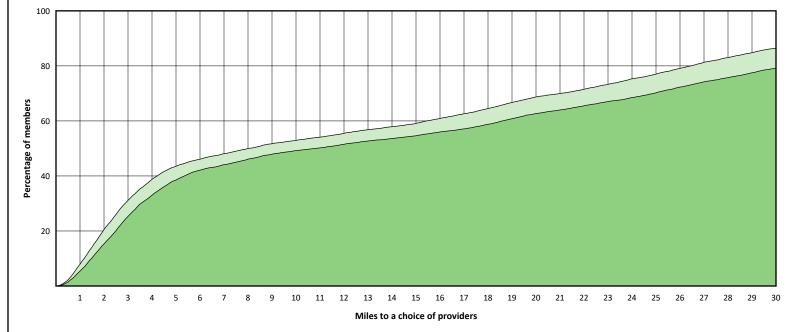
Report Contents

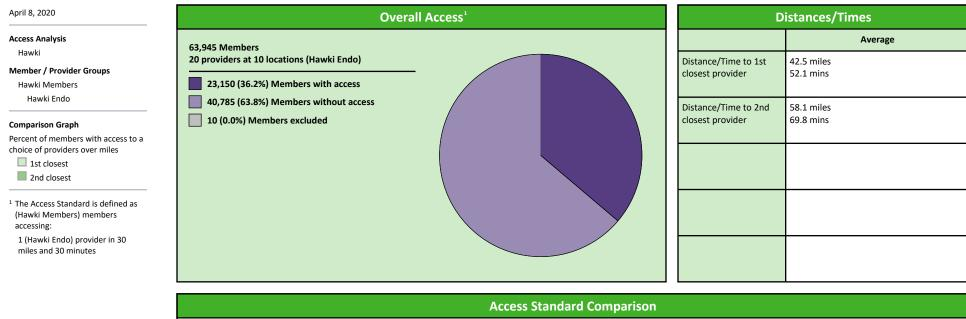
Access Overview 30 Miles
Access Overview 60 Miles
Access Overview 90 Miles
Hawki GP Access Map
Hawki Oral Surgeon Access Map
Hawki Endodontist Access Map
Hawki Orthodontist Access Map
Hawki Periodontist Access Map
Hawki Prothodontist Access Map
Access Summary By State Name
Access Summary By City

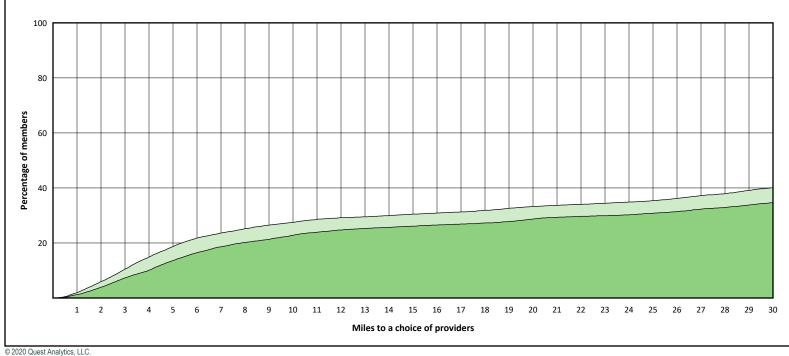


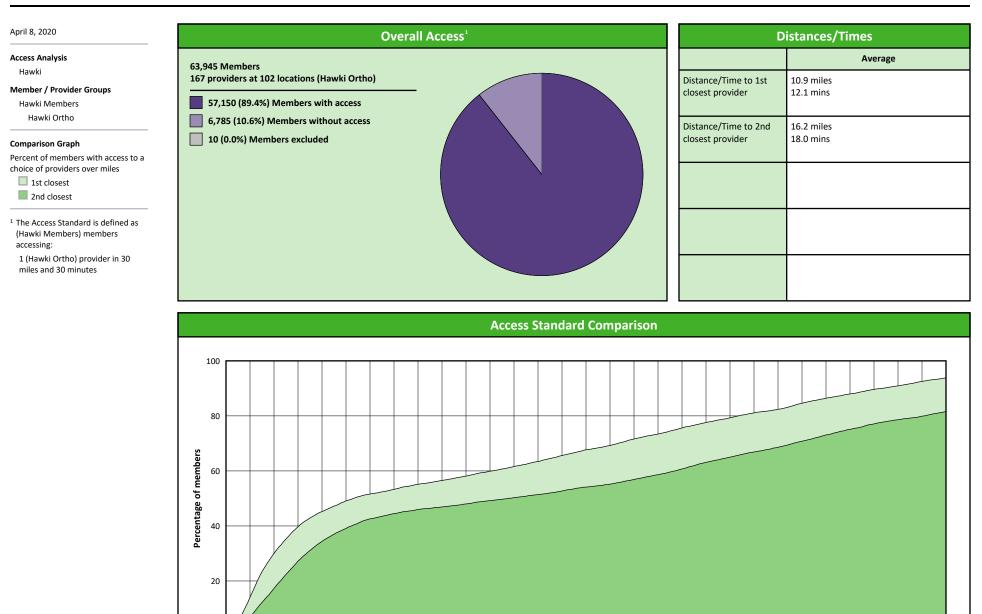




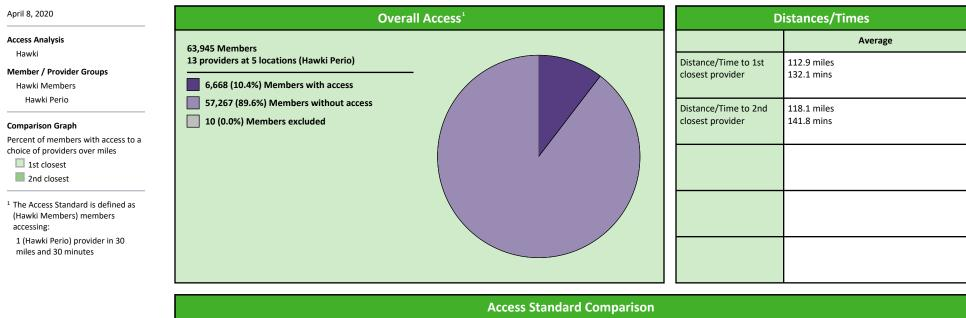


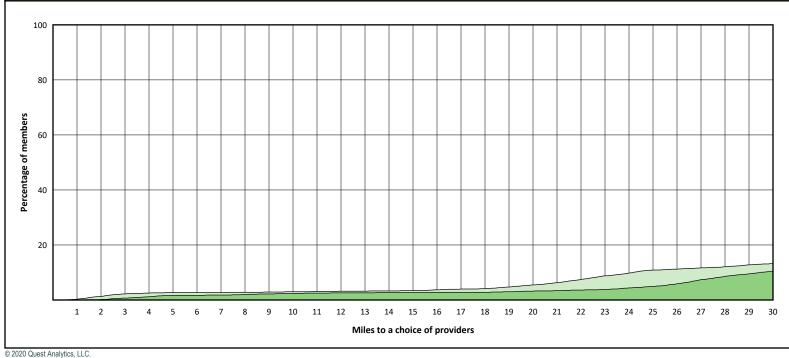


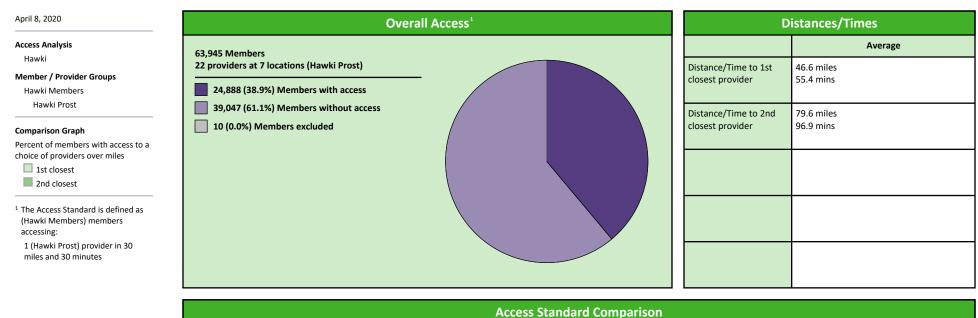


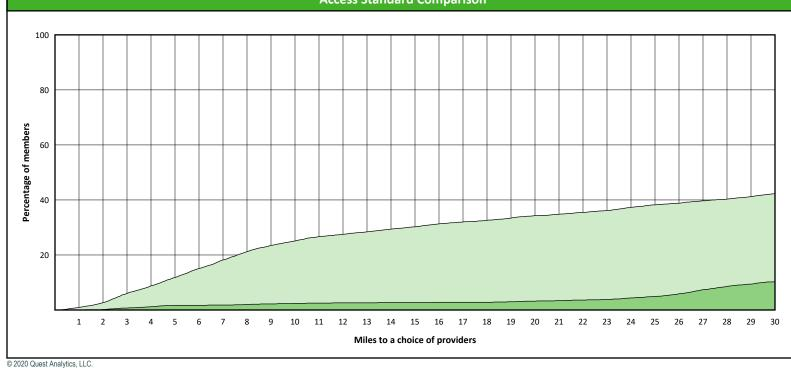


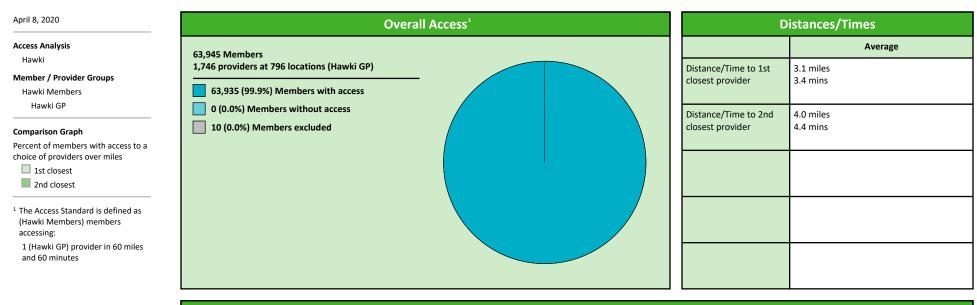
1 2 3 4 5 6 7 8 9 10 11 12 13 14 15 16 17 18 19 20 21 22 23 24 25 26 27 28 29 30 Miles to a choice of providers

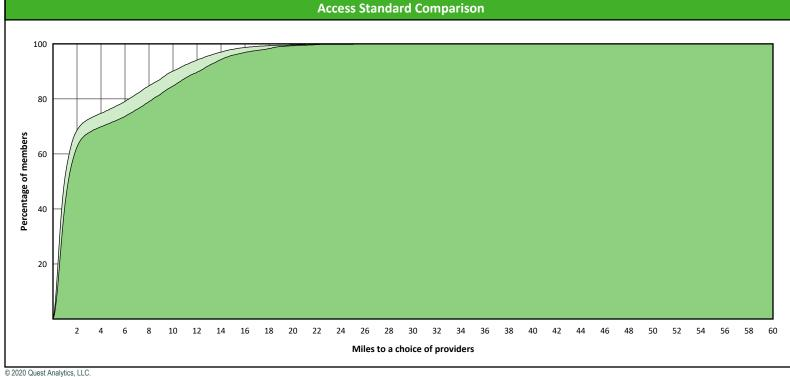


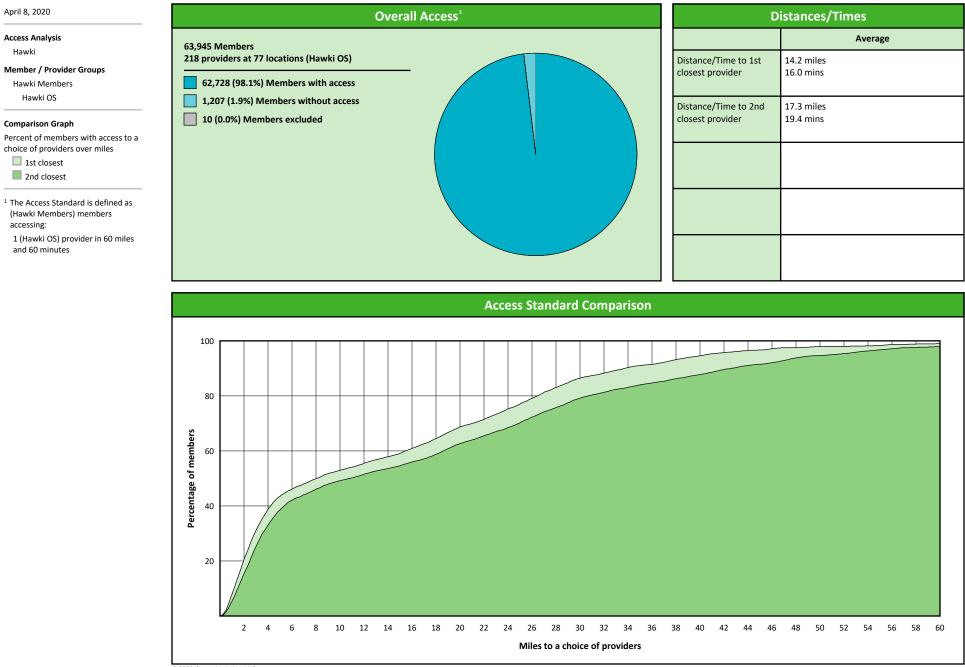


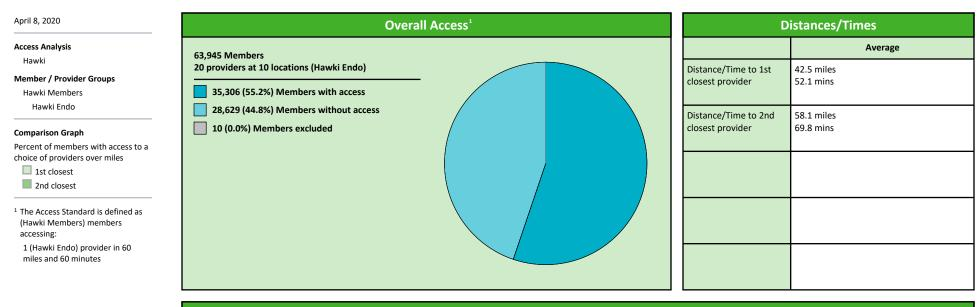


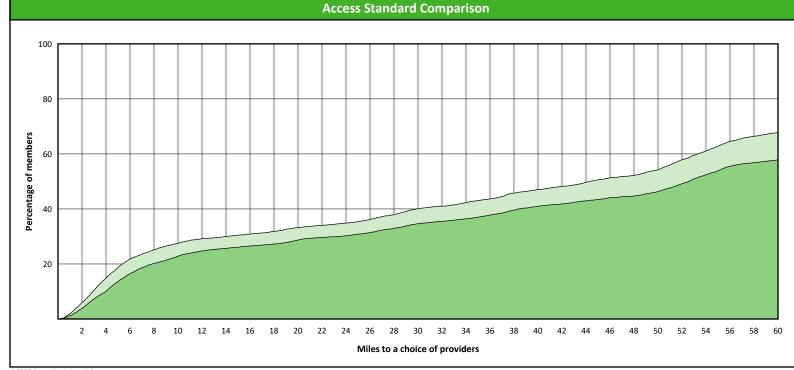


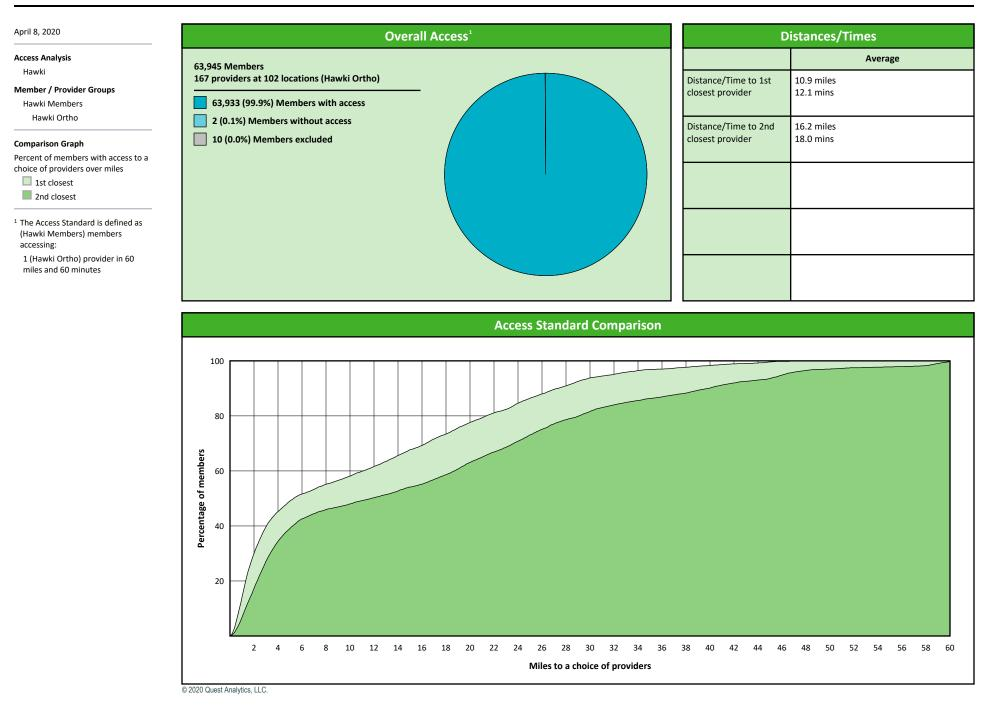


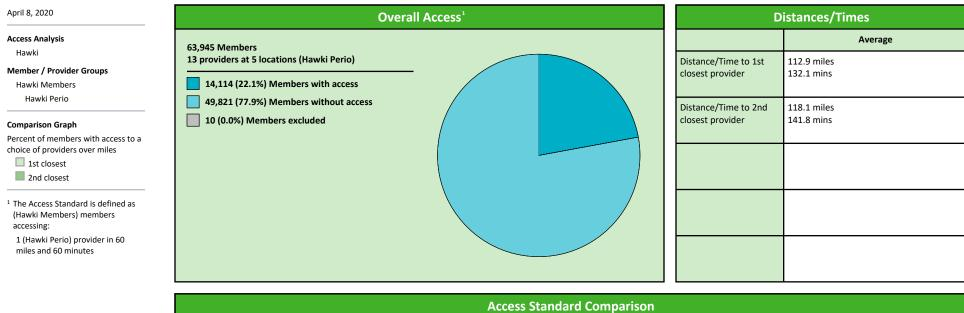


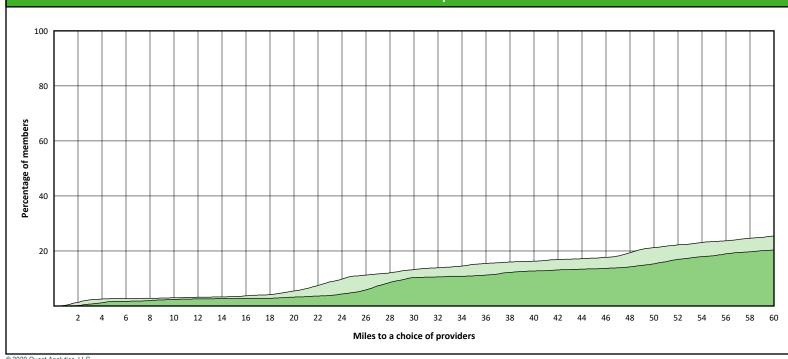


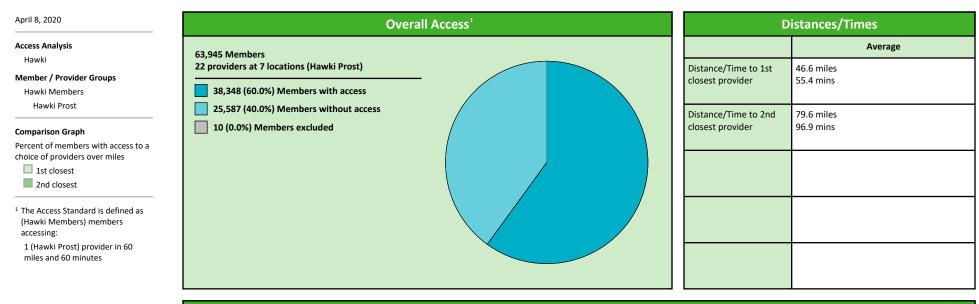


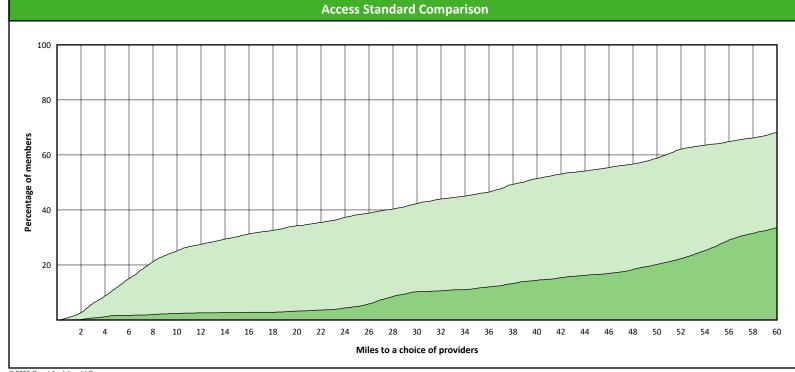


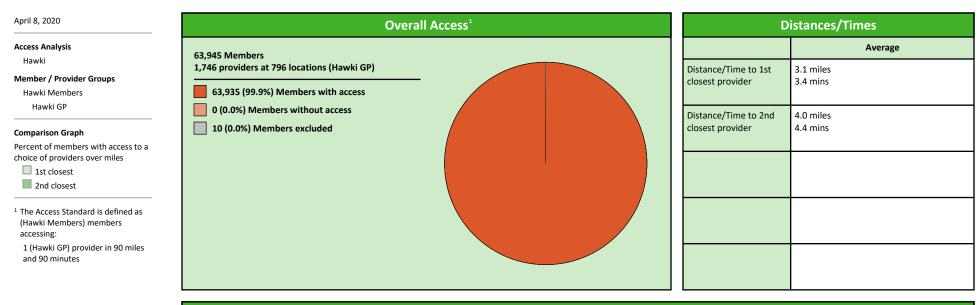


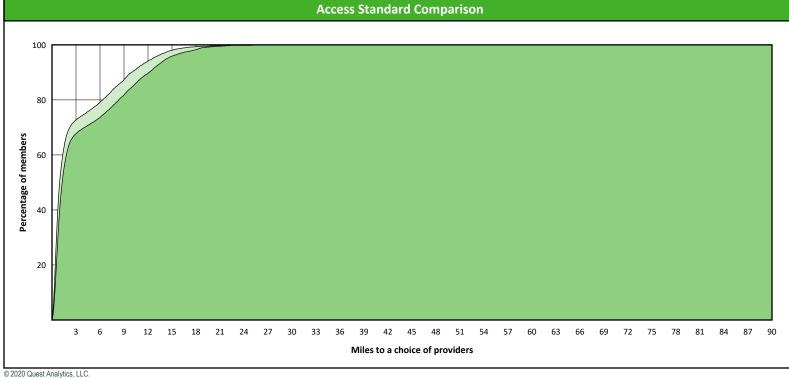




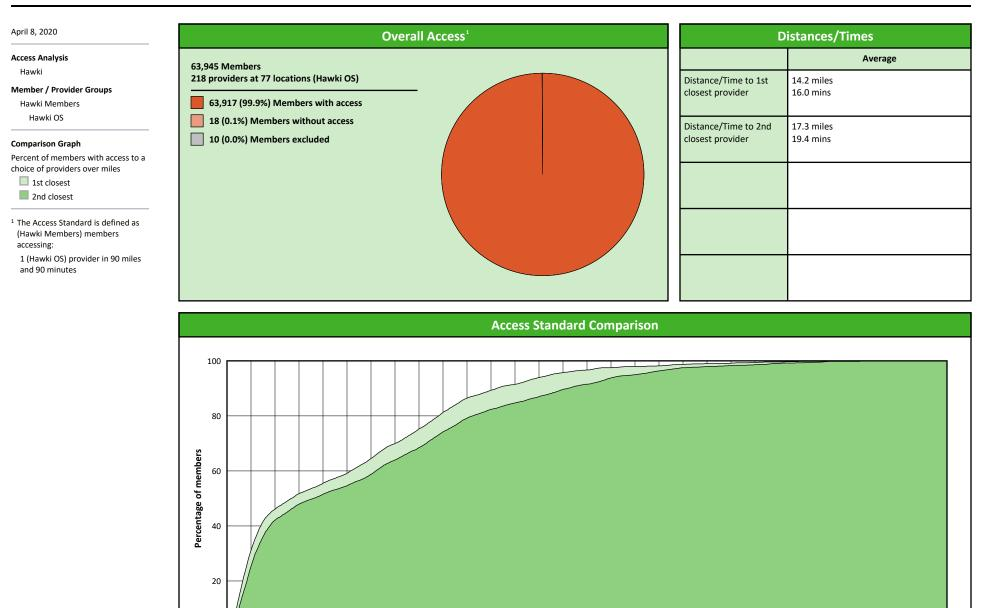




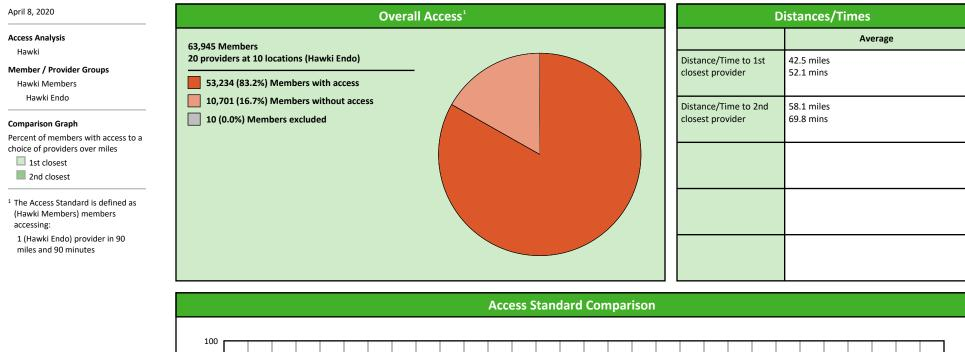


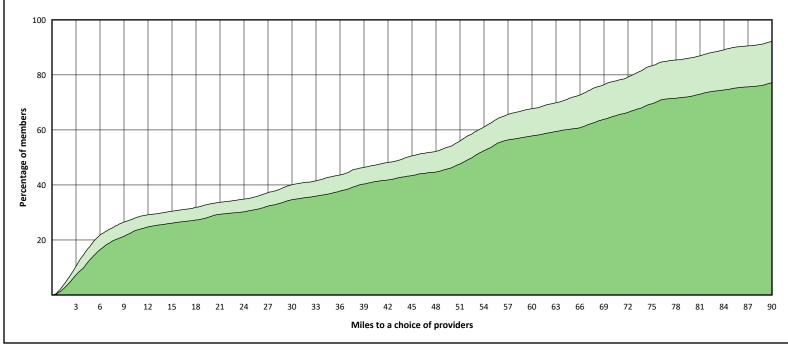


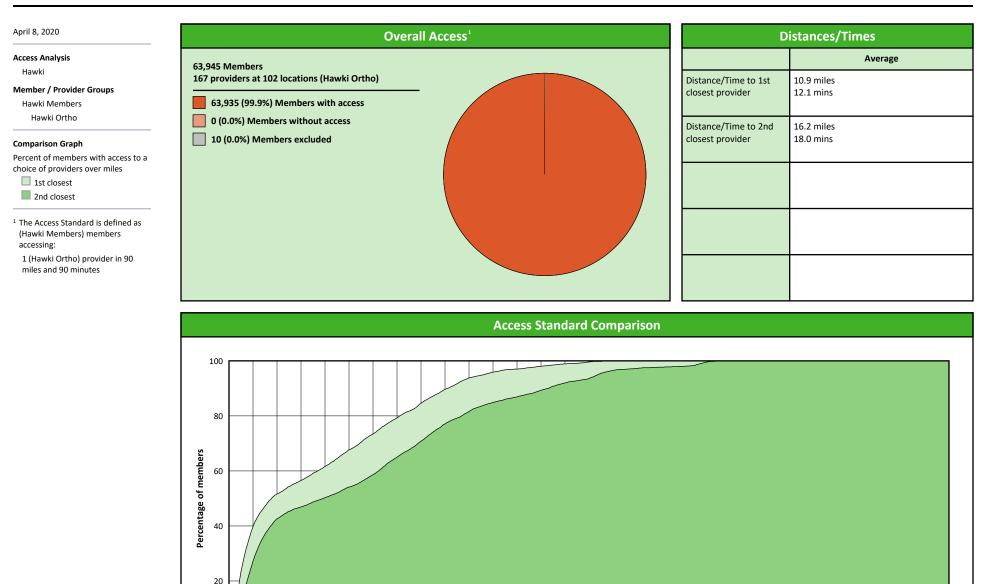




3 6 9 12 15 18 21 24 27 30 33 36 39 42 45 48 51 54 57 60 63 66 69 72 75 78 81 84 87 90 Miles to a choice of providers







18 21 24 27 30 33 36

39

42 45 48 51 54 57

Miles to a choice of providers

60 63 66 69

72 75

78

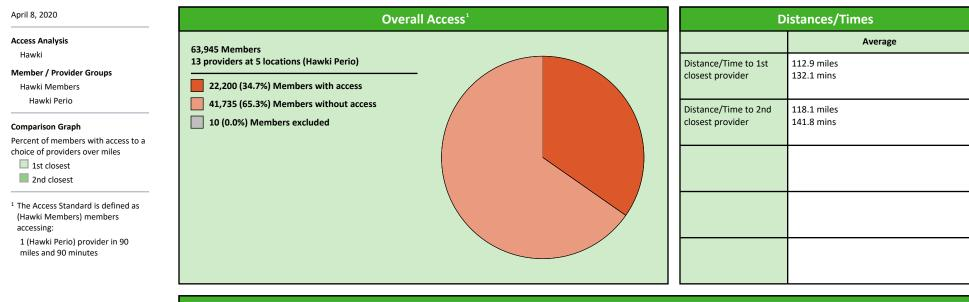
81 84 87 90

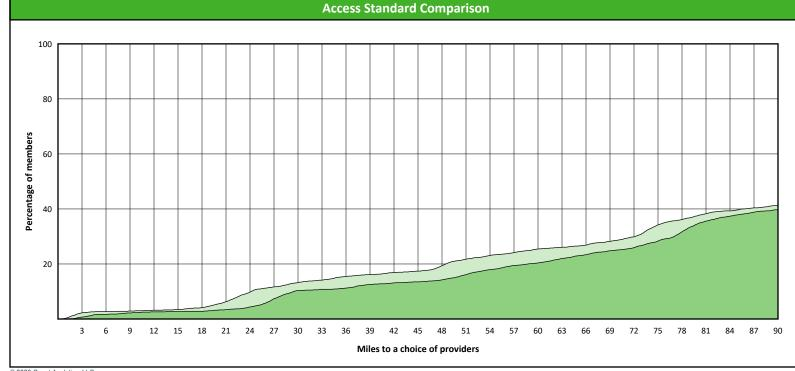
© 2020 Quest Analytics, LLC.

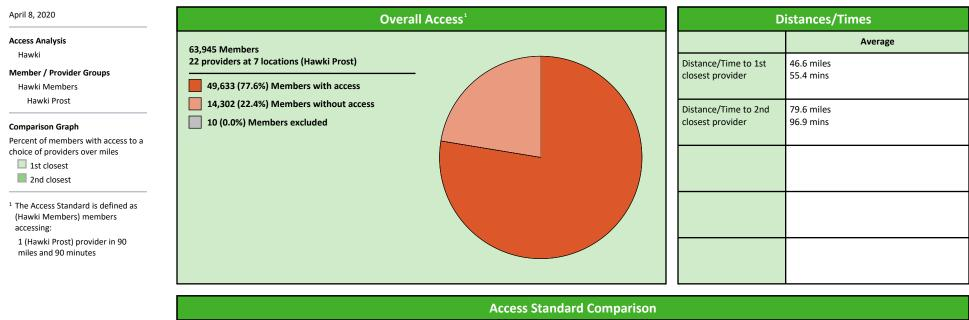
69

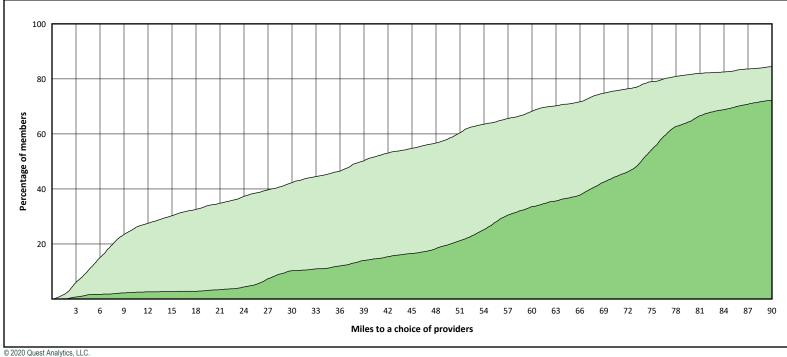
12 15

3









Network Analysis

Hawki GP Access Map

April 8, 2020

Hawki GP

1,746 providers at 796 locations

- All providers
- 30 mile radius
- 60 mile radius
- 90 mile radius



April 8, 2020

Hawki OS

218 providers at 77 locations

All providers

30 mile radius

60 mile radius

90 mile radius



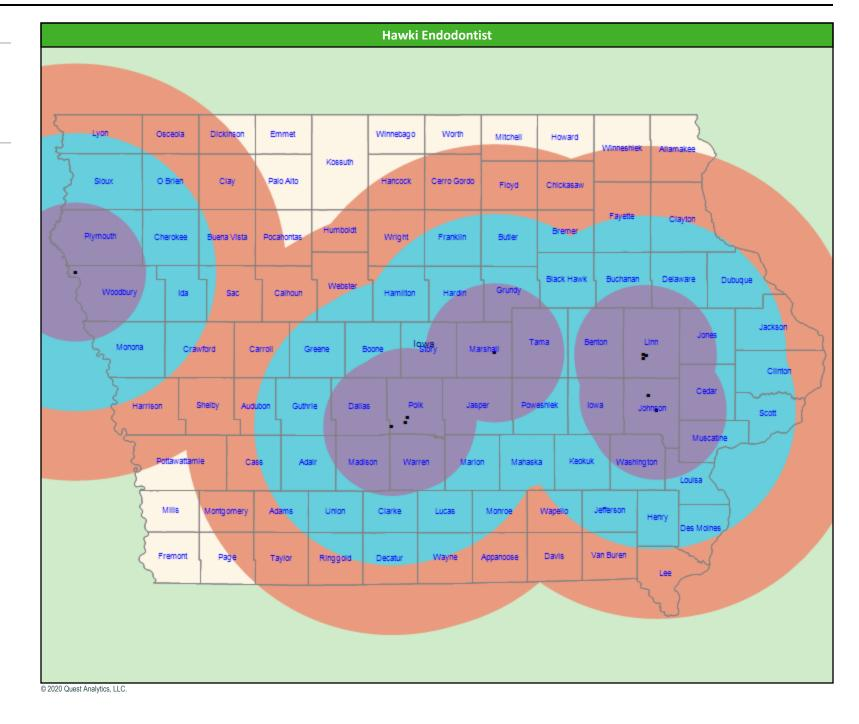
Network Analysis Hawki Endodontist Access Map

April 8, 2020

Hawki Endo

20 providers at 10 locations

- All providers
- 30 mile radius
- 60 mile radius
- 90 mile radius



Network Analysis Hawki Orthodontist Access Map

April 8, 2020

Hawki Ortho

167 providers at 102 locations

- All providers
- 30 mile radius
- 60 mile radius
- 90 mile radius



April 8, 2020 Hawki Perio

13 providers at 5 locations

All providers

30 mile radius

60 mile radius

90 mile radius

41.42 miles

Lyan	Osceola	Dickinson	Emmet		Winnebago	Worth	Mitchell	Howard	Winneshiek	Allamakee
Sloux	O Brien	Clay	Palo Alto	Kossuth	Hancock	Cerro Gordo	Floyd	Chickasaw		
Plymouth	Cherokee	Buena Vista	Pocahontas	Humboldt	Wright	Franklin	Buter	Bremer	Fayette	Clayton
Woodbury	L Ida	Sac	Calhoun	Webster	Hamilton	Hardin	Grundy	Black Hawk	Buchanan	Delaware Dubuque
Ha		Shelby Audu	bon Guthr	le Dallas	s Poli	38L	per Pow	vesniek iz	wa Jon	inn Jones Jackson Climon Cedar Scott Muscatine Louisa
	Fremont	Montgomery Page	Adams Taylor	Union Ringgold	Clarke	Lucas Wayne	Monroe Appanoose	Wapelio Davis	Jefferson Van Buren	Henry Des Moines
	<u>}</u>						ľ			Lee

Hawki Periodontist



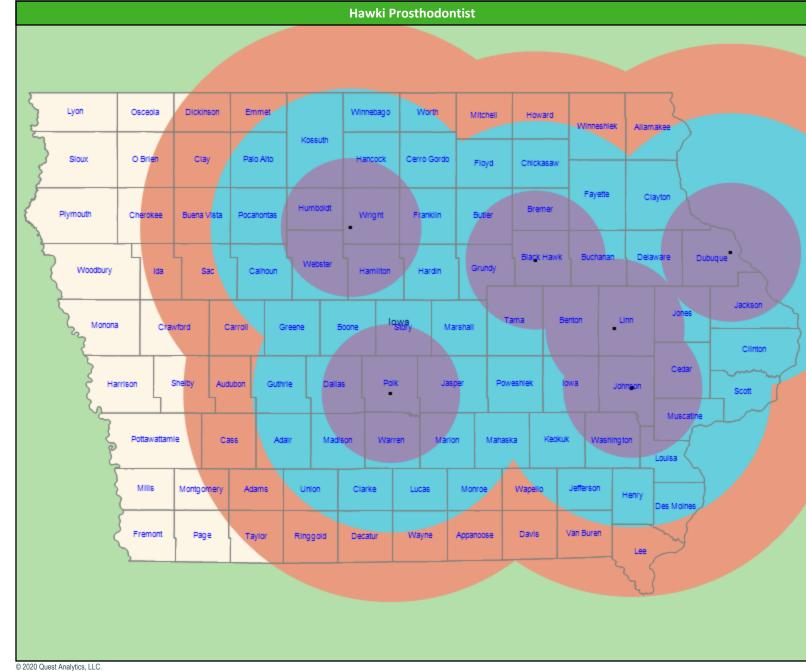
22 providers at 7 locations

All providers

30 mile radius

60 mile radius

90 mile radius



Access Summary By State Name

April 8, 2020	All Members													
Access Analysis	Member		Provider		With Access		Without Access		Counts ¹		Average Distance		e Average Time	
Hawki	Group	#	Group	Standard	#	%	#	%	Р	L	1	2	1	
Member Group	Hawki Members	63,935	Hawki GP	1 in 30 miles an	63,924	99.9	11	0.1	1,746	796	3.1	4.0	3.4	
Hawki Members			Hawki GP	1 in 60 miles an	63,935	100.0	0	0.0	1,746	796	3.1	4.0	3.4	
Provider Group			Hawki GP	1 in 90 miles an	63,935	100.0	0	0.0	1,746	796	3.1	4.0	3.4	
Hawki GP			Hawki OS	1 in 30 miles an	52,026	81.4	11,909	18.6	218	77	14.2	17.3	16.0	
Hawki OS			Hawki OS	1 in 60 miles an	62,728	98.1	1,207	1.9	218	77	14.2	17.3	16.0	
Hawki Endo			Hawki OS	1 in 90 miles an	63,917	99.9	18	0.1	218	77	14.2	17.3	16.0	
Hawki Ortho			Hawki Endo	1 in 30 miles an	23,150	36.2	40,785	63.8	20	10	42.5	58.1	52.1	
Hawki Perio			Hawki Endo	1 in 60 miles an	35,306	55.2	28,629	44.8	20	10	42.5	58.1	52.1	
Hawki Prost			Hawki Endo	1 in 90 miles an	53,234	83.3	10,701	16.7	20	10	42.5	58.1	52.1	
¹ Provider counts represent:			Hawki Ortho	1 in 30 miles an	57,150	89.4	6,785	10.6	167	102	10.9	16.2	12.1	
P: Unique providers			Hawki Ortho	1 in 60 miles an	63,933	99.9	2	0.1	167	102	10.9	16.2	12.1	
L: Unique provider locations			Hawki Ortho	1 in 90 miles an	63,935	100.0	0	0.0	167	102	10.9	16.2	12.1	
			Hawki Perio	1 in 30 miles an	6,668	10.4	57,267	89.6	13	5	112.9	118.1	132.1	
** These records have been excluded			Hawki Perio	1 in 60 miles an	14,114	22.1	49,821	77.9	13	5	112.9	118.1	132.1	
from the analysis because of invalid zip codes.			Hawki Perio	1 in 90 miles an	22,200	34.7	41,735	65.3	13	5	112.9	118.1	132.1	
			Hawki Prost	1 in 30 miles an	24,888	38.9	39,047	61.1	22	7	46.6	79.6	55.4	
			Hawki Prost	1 in 60 miles an	38,348	60.0	25,587	40.0	22	7	46.6	79.6	55.4	
			Hawki Prost	1 in 90 miles an	49,633	77.6	14,302	22.4	22	7	46.6	79.6	55.4	

Key Geographic Areas													
State	Member		Provider	With Acc	cess	Without A	ccess	Average	Distance	Average Time			
Name	#	Group	Standard	#	%	#	%	1	2	1			
owa	63,935	Hawki GP	1 in 60 miles and 60 mins	63,935	100.0	0	0.0	3.1	4.0	3.4			
		Hawki GP	1 in 90 miles and 90 mins	63,935	100.0	0	0.0	3.1	4.0	3.4			
		Hawki Ortho	1 in 90 miles and 90 mins	63,935	100.0	0	0.0	10.9	16.2	12.1			
		Hawki Ortho	1 in 60 miles and 60 mins	63,933	99.9	2	0.1	10.9	16.2	12.1			
		Hawki GP	1 in 30 miles and 30 mins	63,924	99.9	11	0.1	3.1	4.0	3.4			
		Hawki OS	1 in 90 miles and 90 mins	63,917	99.9	18	0.1	14.2	17.3	16.0			
		Hawki OS	1 in 60 miles and 60 mins	62,728	98.1	1,207	1.9	14.2	17.3	16.0			
		Hawki Ortho	1 in 30 miles and 30 mins	57,150	89.4	6,785	10.6	10.9	16.2	12.1			
		Hawki Endo	1 in 90 miles and 90 mins	53,234	83.3	10,701	16.7	42.5	58.1	52.1			
		Hawki OS	1 in 30 miles and 30 mins	52,026	81.4	11,909	18.6	14.2	17.3	16.0			
		Hawki Prost	1 in 90 miles and 90 mins	49,633	77.6	14,302	22.4	46.6	79.6	55.4			
		Hawki Prost	1 in 60 miles and 60 mins	38,348	60.0	25,587	40.0	46.6	79.6	55.4			
		Hawki Endo	1 in 60 miles and 60 mins	35,306	55.2	28,629	44.8	42.5	58.1	52.1			
		Hawki Prost	1 in 30 miles and 30 mins	24,888	38.9	39,047	61.1	46.6	79.6	55.4			
		Hawki Endo	1 in 30 miles and 30 mins	23,150	36.2	40,785	63.8	42.5	58.1	52.1			
		Hawki Perio	1 in 90 miles and 90 mins	22,200	34.7	41,735	65.3	112.9	118.1	132.1			
		Hawki Perio	1 in 60 miles and 60 mins	14,114	22.1	49,821	77.9	112.9	118.1	132.1			

Access Summary By City

April 8, 2020	All Members													
Access Analysis	Member		Provider		With Access		Without Access		Counts ¹		Average Distance		Average Time	
Hawki	Group	#	Group	Standard	#	%	#	%	Р	L	1	2	1	
Member Group	Hawki Members	63,935	Hawki GP	1 in 30 miles an	63,924	99.9	11	0.1	1,746	796	3.1	4.0	3.4	
Hawki Members			Hawki GP	1 in 60 miles an	63,935		0	0.0	1,746	796	3.1	4.0	3.4	
Provider Group			Hawki GP	1 in 90 miles an	63,935	100.0	0	0.0	1,746	796	3.1	4.0	3.4	
Hawki GP			Hawki OS	1 in 30 miles an	52,026	81.4	11,909	18.6	218	77	14.2	17.3	16.0	
Hawki OS Hawki Endo			Hawki OS	1 in 60 miles an	62,728	98.1	1,207	1.9	218	77	14.2	17.3	16.0	
			Hawki OS	1 in 90 miles an	63,917	99.9	18	0.1	218	77	14.2	17.3	16.0	
Hawki Ortho			Hawki Endo	1 in 30 miles an	23,150	36.2	40,785	63.8	20	10	42.5	58.1	52.1	
Hawki Perio			Hawki Endo	1 in 60 miles an	35,306	55.2	28,629	44.8	20	10	42.5	58.1	52.1	
Hawki Prost			Hawki Endo	1 in 90 miles an	53,234	83.3	10,701	16.7	20	10	42.5	58.1	52.1	
Provider counts represent:			Hawki Ortho	1 in 30 miles an	57,150	89.4	6,785	10.6	167	102	10.9	16.2	12.1	
P: Unique providers			Hawki Ortho	1 in 60 miles an	63,933	99.9	2	0.1	167	102	10.9	16.2	12.1	
L: Unique provider locations			Hawki Ortho	1 in 90 miles an	63,935	100.0	0	0.0	167	102	10.9	16.2	12.1	
			Hawki Perio	1 in 30 miles an	6,668	10.4	57,267	89.6	13	5	112.9	118.1	132.1	
* These records have been excluded			Hawki Perio	1 in 60 miles an	14,114	22.1	49,821	77.9	13	5	112.9	118.1	132.1	
from the analysis because of invalid zip codes.			Hawki Perio	1 in 90 miles an	22,200	34.7	41,735	65.3	13	5	112.9	118.1	132.1	
			Hawki Prost	1 in 30 miles an	24,888	38.9	39,047	61.1	22	7	46.6	79.6	55.4	
			Hawki Prost	1 in 60 miles an	38,348	60.0	25,587	40.0	22	7	46.6	79.6	55.4	
			Hawki Prost	1 in 90 miles an	49,633	77.6	14,302	22.4	22	7	46.6	79.6	55.4	

Key Geographic Areas													
	Member		With Acc	ess	Without A	ccess	Average	Distance	Average Time				
City	#	Group	Standard	#	%	#	%	1	2	1			
Des Moines, IA	5,073	Hawki Endo	1 in 30 miles and 30 mins	5,073	100.0	0	0.0	3.8	4.5	6.0			
		Hawki Endo	1 in 60 miles and 60 mins	5,073	100.0	0	0.0	3.8	4.5	6.0			
		Hawki Endo	1 in 90 miles and 90 mins	5,073	100.0	0	0.0	3.8	4.5	6.0			
		Hawki GP	1 in 30 miles and 30 mins	5,073	100.0	0	0.0	0.8	1.0	1.3			
		Hawki GP	1 in 60 miles and 60 mins	5,073	100.0	0	0.0	0.8	1.0	1.3			
		Hawki GP	1 in 90 miles and 90 mins	5,073	100.0	0	0.0	0.8	1.0	1.3			
		Hawki Ortho	1 in 30 miles and 30 mins	5,073	100.0	0	0.0	3.0	3.5	4.6			
		Hawki Ortho	1 in 60 miles and 60 mins	5,073	100.0	0	0.0	3.0	3.5	4.6			
		Hawki Ortho	1 in 90 miles and 90 mins	5,073	100.0	0	0.0	3.0	3.5	4.6			
		Hawki OS	1 in 30 miles and 30 mins	5,073	100.0	0	0.0	3.0	3.4	4.7			
		Hawki OS	1 in 60 miles and 60 mins	5,073	100.0	0	0.0	3.0	3.4	4.7			
		Hawki OS	1 in 90 miles and 90 mins	5,073	100.0	0	0.0	3.0	3.4	4.7			
		Hawki Prost	1 in 30 miles and 30 mins	5,073	100.0	0	0.0	5.3	77.5	7.8			
		Hawki Prost	1 in 60 miles and 60 mins	5,073	100.0	0	0.0	5.3	77.5	7.8			
		Hawki Prost	1 in 90 miles and 90 mins	5,073	100.0	0	0.0	5.3	77.5	7.8			
		Hawki Perio	1 in 30 miles and 30 mins	0	0.0	5,073	100.0	106.2	109.2	145.6			
		Hawki Perio	1 in 60 miles and 60 mins	0	0.0	5,073	100.0	106.2	109.2	145.6			