Network Access Analysis

Hawki Delta Dental of Iowa

October 30, 2019

Contents

Report Contents	
Access Overview 30 Miles	
Access Overview 60 Miles	
Access Overview 90 Miles	
Hawki GP Access Map 21	
Hawki Oral Surgeon Access Map	
Hawki Endodontist Access Map	
Hawki Orthodontist Access Map	
Hawki Periodontist Access Map	
Hawki Prothodontist Access Map	
Access Summary By State Name	
Access Summary By City	

Access Overview 30 Miles

October 30, 2019

Access Analysis Hawki

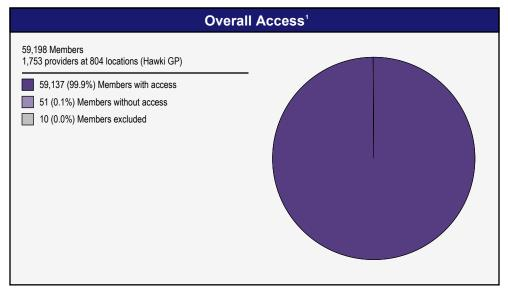
Member / Provider Groups Hawki Members

Hawki GP

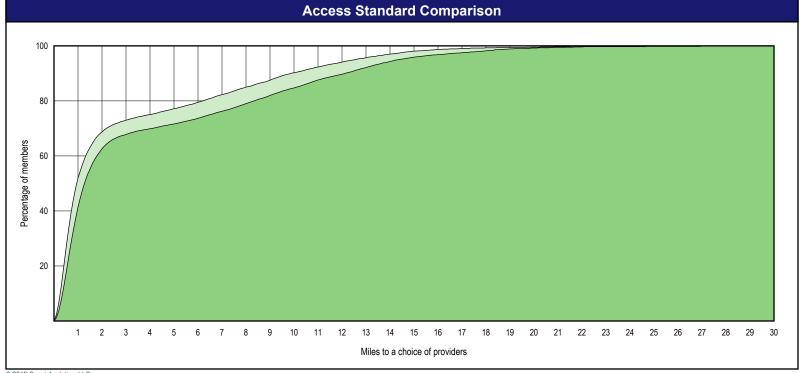
Comparison Graph
Percent of members with access to a choice of providers over miles

1st closest
2nd closest

¹ The Access Standard is defined as (Hawki Members) members accessing: 1 (Hawki GP) provider in 30 miles and 30 minutes



Distances/Times	
	Average
Distance/Time to 1st closest provider	3.5 miles 3.9 mins
Distance/Time to 2nd closest provider	4.3 miles 4.8 mins



Access Overview 30 Miles

October 30, 2019

Access Analysis Hawki

Member / Provider Groups

Hawki Members

Hawki OS

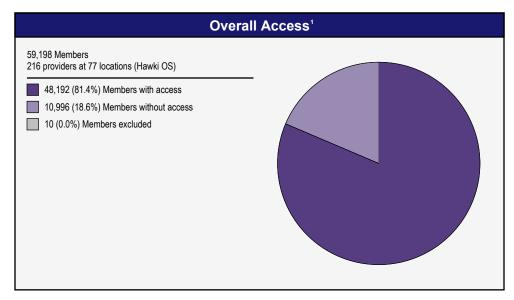
Comparison Graph

Percent of members with access to a choice of providers over miles

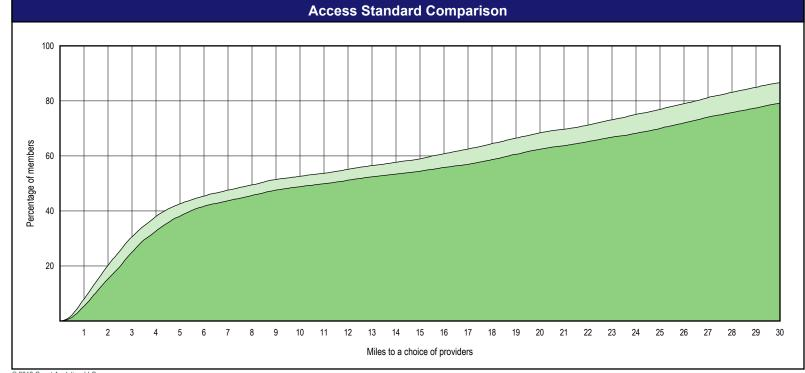
1st closest

2nd closest

¹ The Access Standard is defined as (Hawki Members) members accessing: 1 (Hawki OS) provider in 30 miles and 30 minutes



Distances/Times	
	Average
Distance/Time to 1st closest provider	14.6 miles 16.6 mins
Distance/Time to 2nd closest provider	17.7 miles 19.9 mins



Access Overview 30 Miles

October 30, 2019

Access Analysis Hawki

Member / Provider Groups

Hawki Members

Hawki Endo

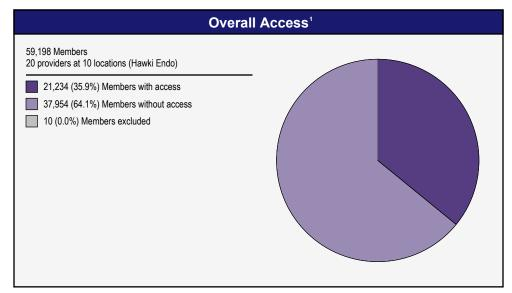
Comparison Graph

Percent of members with access to a choice of providers over miles

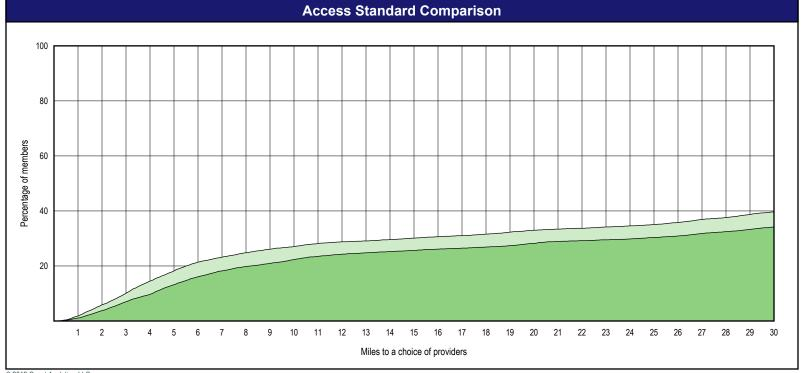
1st closest

2nd closest

 The Access Standard is defined as (Hawki Members) members accessing:
 (Hawki Endo) provider in 30 miles and 30 minutes



Distances/Times	
	Average
Distance/Time to 1st closest provider	43.1 miles 53.0 mins
Distance/Time to 2nd closest provider	59.1 miles 71.0 mins



Access Overview 30 Miles

October 30, 2019

Access Analysis Hawki

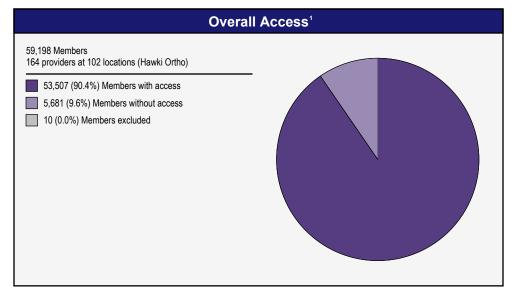
Member / Provider Groups Hawki Members

Hawki Ortho

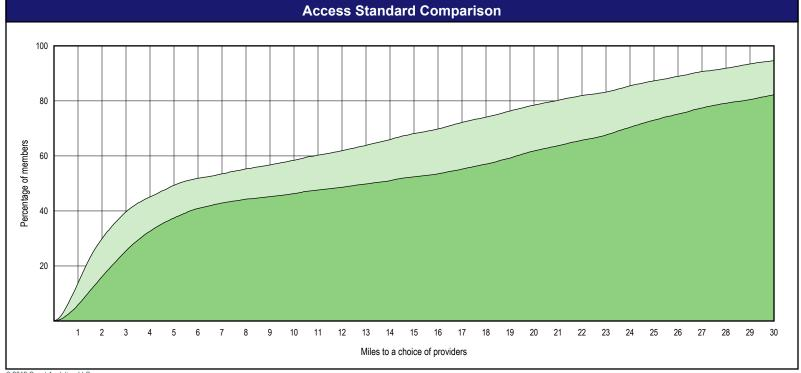
Comparison Graph
Percent of members with access to a choice of providers over miles

1st closest
2nd closest

¹ The Access Standard is defined as (Hawki Members) members accessing: 1 (Hawki Ortho) provider in 30 miles and 30 minutes



Distances/Times	
	Average
Distance/Time to 1st closest provider	11.1 miles 12.3 mins
Distance/Time to 2nd closest provider	16.8 miles 18.7 mins



Access Overview 30 Miles

October 30, 2019
Access Analysis

Hawki

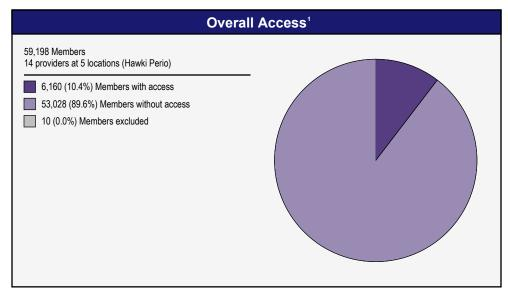
Member / Provider Groups Hawki Members Hawki Perio

Comparison Graph
Percent of members with access to a choice of providers over miles

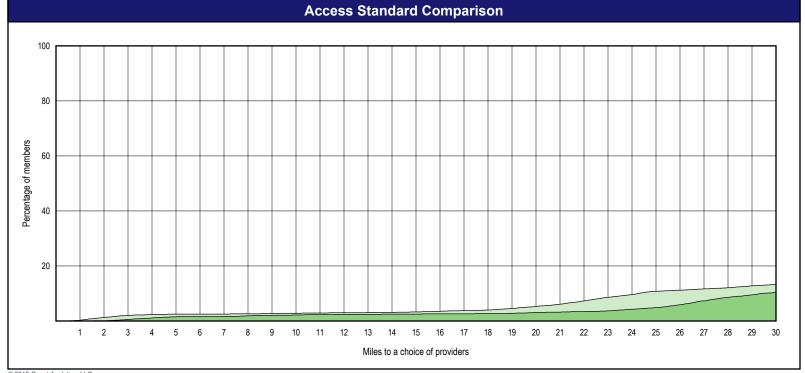
1st closest

2nd closest

 The Access Standard is defined as (Hawki Members) members accessing:
 (Hawki Perio) provider in 30 miles and 30 minutes



Distances/Times	
	Average
Distance/Time to 1st closest provider	113.8 miles 133.2 mins
Distance/Time to 2nd closest provider	119.0 miles 142.9 mins



Access Overview 30 Miles

October 30, 2019

Access Analysis Hawki

Member / Provider Groups

Hawki Members

Hawki Prost

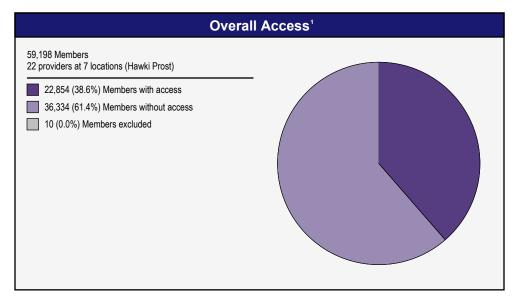
Comparison Graph

Percent of members with access to a choice of providers over miles

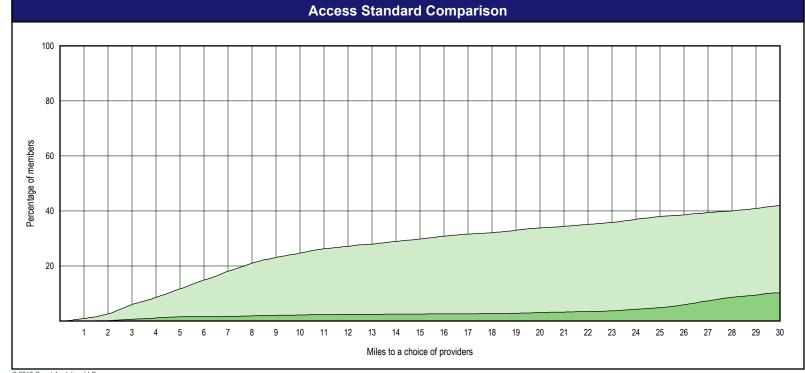
1st closest

2nd closest

 The Access Standard is defined as (Hawki Members) members accessing:
 (Hawki Prost) provider in 30 miles and 30 minutes



Distances/Times	
	Average
Distance/Time to 1st closest provider	47.4 miles 56.3 mins
Distance/Time to 2nd closest provider	80.2 miles 97.7 mins



Access Overview 60 Miles

October 30, 2019 Access Analysis

Hawki

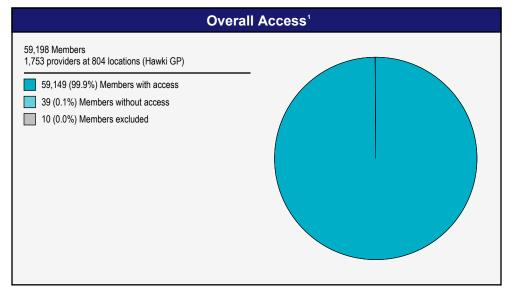
Member / Provider Groups Hawki Members

Hawki GP

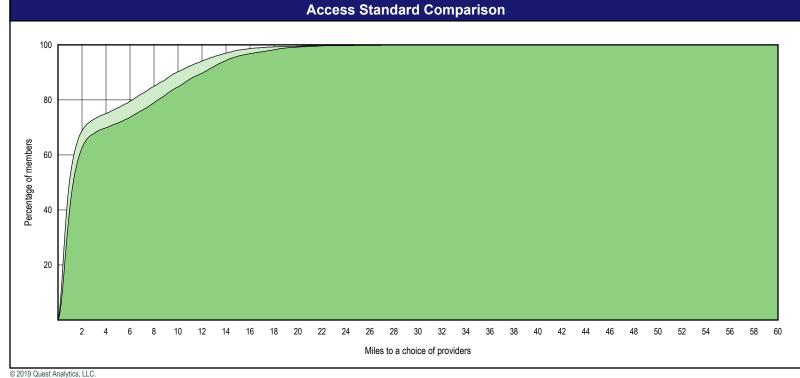
Comparison Graph Percent of members with access to a choice of providers over miles

1st closest 2nd closest

¹ The Access Standard is defined as (Hawki Members) members accessing: 1 (Hawki GP) provider in 60 miles and 60 minutes



Distances/Times	
	Average
Distance/Time to 1st closest provider	3.5 miles 3.9 mins
Distance/Time to 2nd closest provider	4.3 miles 4.8 mins



Access Overview 60 Miles

October 30, 2019

Access Analysis Hawki

Member / Provider Groups Hawki Members

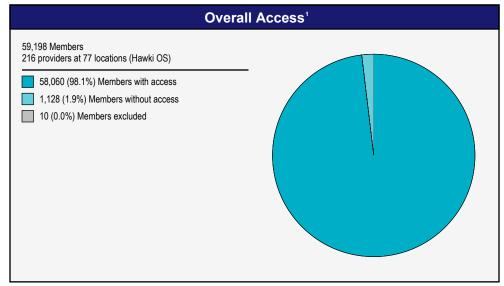
Hawki OS

Comparison Graph

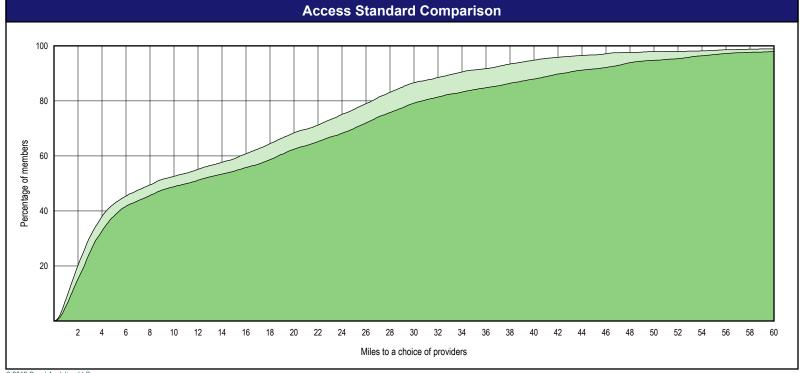
Percent of members with access to a choice of providers over miles

1st closest 2nd closest

¹ The Access Standard is defined as (Hawki Members) members accessing: 1 (Hawki OS) provider in 60 miles and 60 minutes



Distances/Times	
	Average
Distance/Time to 1st closest provider	14.6 miles 16.6 mins
Distance/Time to 2nd closest provider	17.7 miles 19.9 mins



Access Overview 60 Miles

October 30, 2019

Access Analysis Hawki

Member / Provider Groups Hawki Members

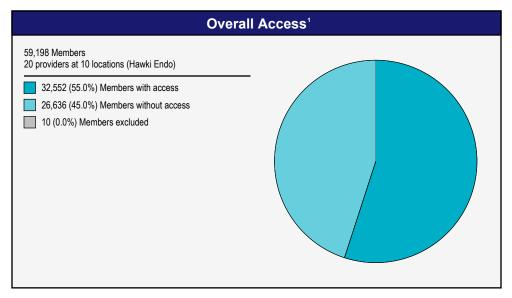
Hawki Endo

Comparison Graph Percent of members with access to a choice of providers over miles

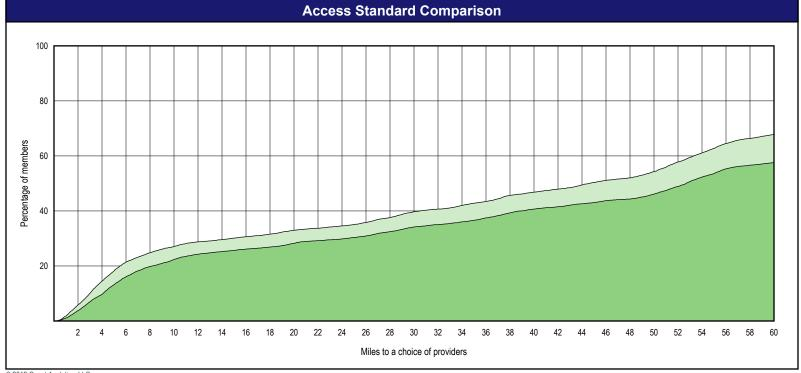
1st closest 2nd closest

¹ The Access Standard is defined as

(Hawki Members) members accessing: 1 (Hawki Endo) provider in 60 miles and 60 minutes



Distances/Times	
	Average
Distance/Time to 1st closest provider	43.1 miles 53.0 mins
Distance/Time to 2nd closest provider	59.1 miles 71.0 mins



Access Overview 60 Miles

October 30, 2019

Access Analysis Hawki

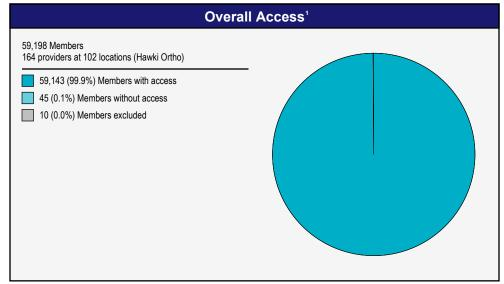
Member / Provider Groups Hawki Members Hawki Ortho

Comparison Graph

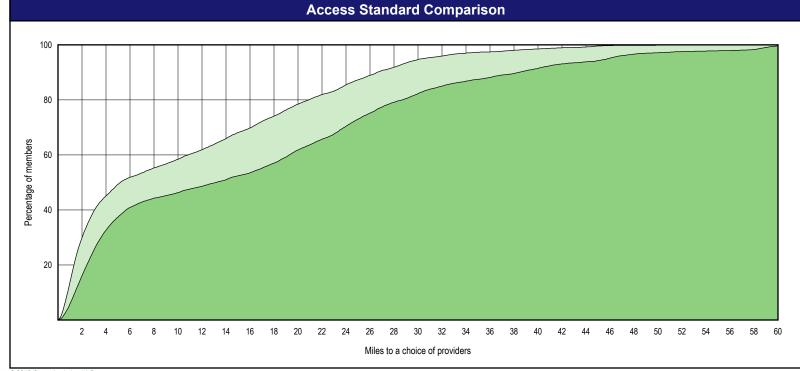
Percent of members with access to a choice of providers over miles

1st closest
2nd closest

 The Access Standard is defined as (Hawki Members) members accessing:
 (Hawki Ortho) provider in 60 miles and 60 minutes



Distances/Times	
	Average
Distance/Time to 1st closest provider	11.1 miles 12.3 mins
Distance/Time to 2nd closest provider	16.8 miles 18.7 mins



Access Overview 60 Miles

October 30, 2019

Access Analysis
Hawki

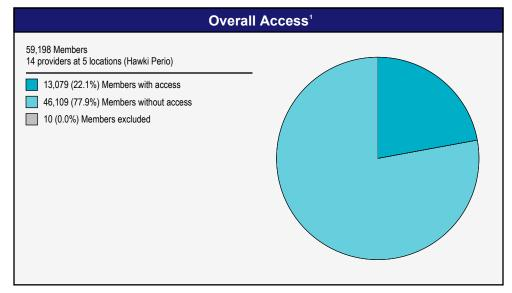
Member / Provider Groups
Hawki Members
Hawki Perio

Comparison Graph
Percent of members with access to a choice of providers over miles

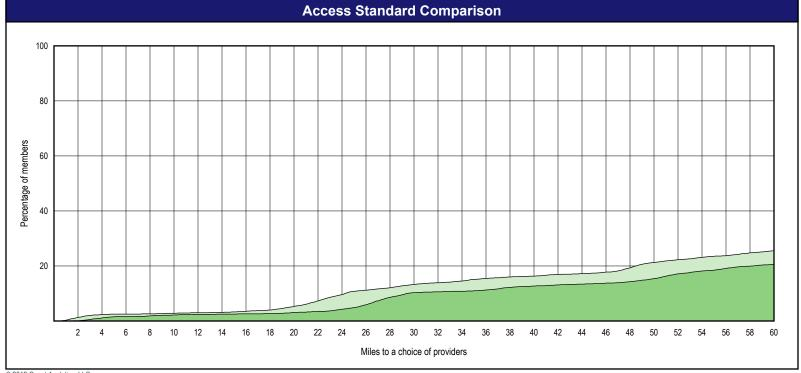
1st closest

2nd closest

 The Access Standard is defined as (Hawki Members) members accessing:
 (Hawki Perio) provider in 60 miles and 60 minutes



Distances/Times	
	Average
Distance/Time to 1st closest provider	113.8 miles 133.2 mins
Distance/Time to 2nd closest provider	119.0 miles 142.9 mins



Access Overview 60 Miles

October 30, 2019 Access Analysis

Hawki

Member / Provider Groups Hawki Members

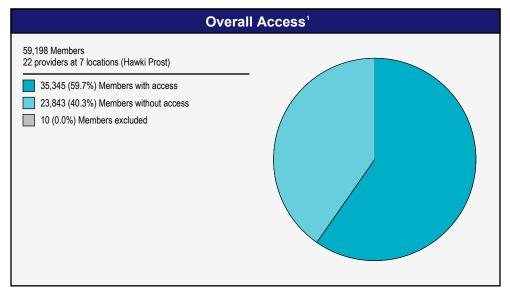
Hawki Prost

Comparison Graph Percent of members with access to a choice of providers over miles

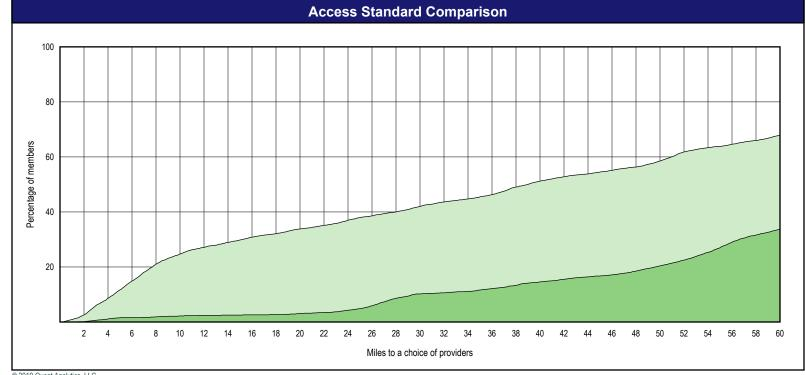
1st closest 2nd closest

¹ The Access Standard is defined as (Hawki Members) members accessing:

1 (Hawki Prost) provider in 60 miles and 60 minutes



Distances/Times								
	Average							
Distance/Time to 1st closest provider	47.4 miles 56.3 mins							
Distance/Time to 2nd closest provider	80.2 miles 97.7 mins							



Access Overview 90 Miles

October 30, 2019 Access Analysis

Hawki

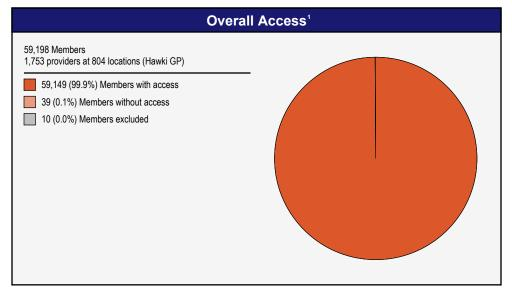
Member / Provider Groups Hawki Members Hawki GP

Comparison Graph

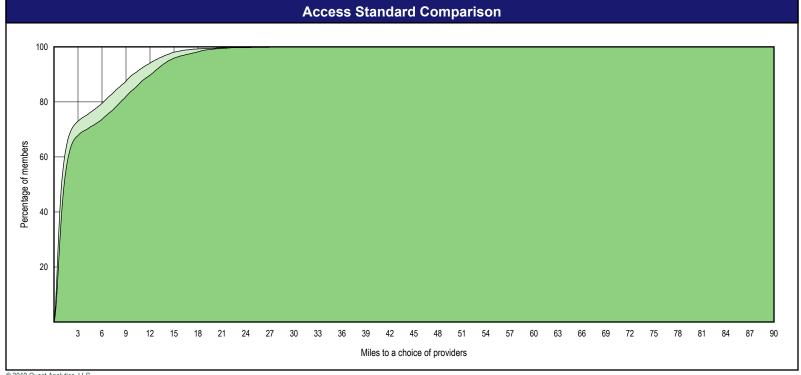
Percent of members with access to a choice of providers over miles

1st closest 2nd closest

¹ The Access Standard is defined as (Hawki Members) members accessing: 1 (Hawki GP) provider in 90 miles and 90 minutes



Distances/Times								
	Average							
Distance/Time to 1st closest provider	3.5 miles 3.9 mins							
Distance/Time to 2nd closest provider	4.3 miles 4.8 mins							



Access Overview 90 Miles

October 30, 2019

Access Analysis Hawki

Member / Provider Groups Hawki Members

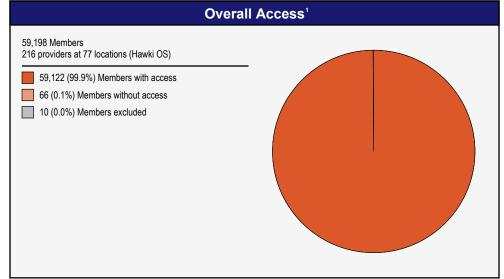
Hawki OS

Comparison Graph

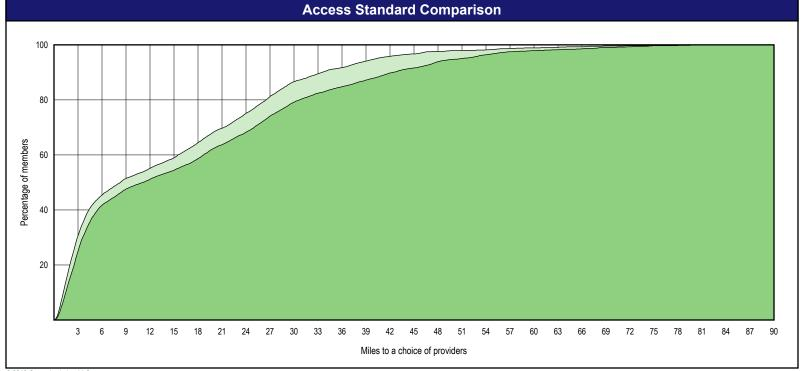
Percent of members with access to a choice of providers over miles

1st closest 2nd closest

¹ The Access Standard is defined as (Hawki Members) members accessing: 1 (Hawki OS) provider in 90 miles and 90 minutes



Distances/Times								
	Average							
Distance/Time to 1st closest provider	14.6 miles 16.6 mins							
Distance/Time to 2nd closest provider	17.7 miles 19.9 mins							



Access Overview 90 Miles

October 30, 2019

Access Analysis Hawki

Member / Provider Groups Hawki Members

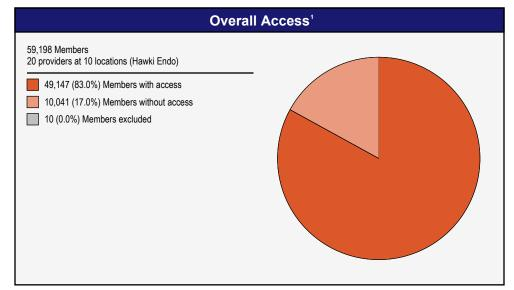
Hawki Endo

Comparison Graph

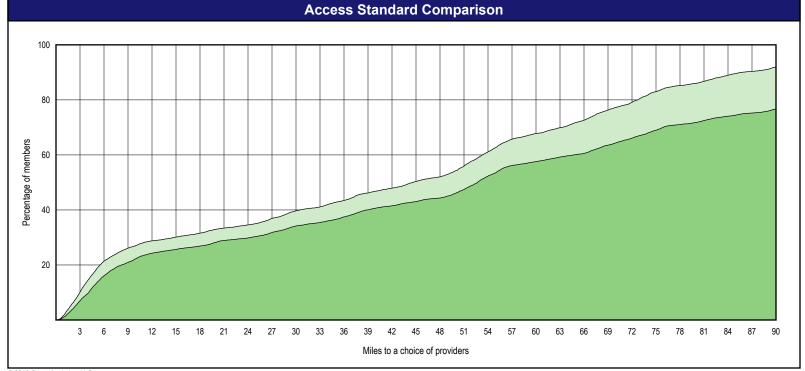
Percent of members with access to a choice of providers over miles

1st closest 2nd closest

 The Access Standard is defined as (Hawki Members) members accessing:
 (Hawki Endo) provider in 90 miles and 90 minutes



Distances/Times								
	Average							
Distance/Time to 1st closest provider	43.1 miles 53.0 mins							
Distance/Time to 2nd closest provider	59.1 miles 71.0 mins							



Access Overview 90 Miles

October 30, 2019

Access Analysis Hawki

Member / Provider Groups Hawki Members

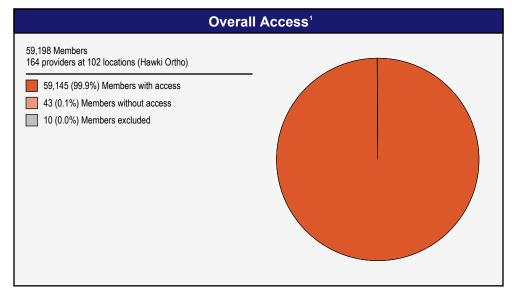
Hawki Ortho

Comparison Graph

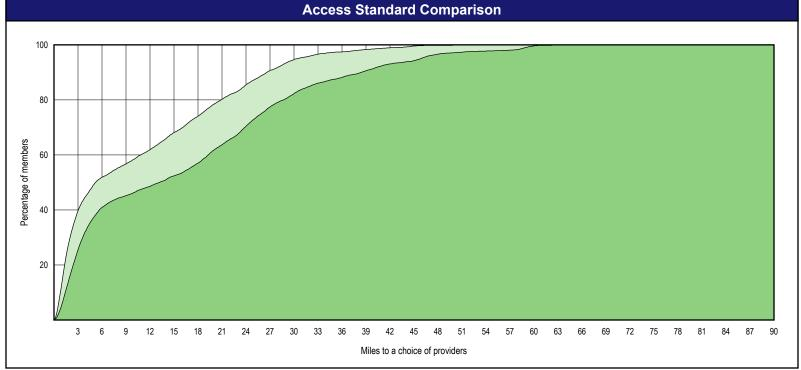
Percent of members with access to a choice of providers over miles

1st closest
2nd closest

 The Access Standard is defined as (Hawki Members) members accessing:
 (Hawki Ortho) provider in 90 miles and 90 minutes



Distances/Times								
	Average							
Distance/Time to 1st closest provider	11.1 miles 12.3 mins							
Distance/Time to 2nd closest provider	16.8 miles 18.7 mins							



Access Overview 90 Miles

October 30, 2019

Access Analysis
Hawki

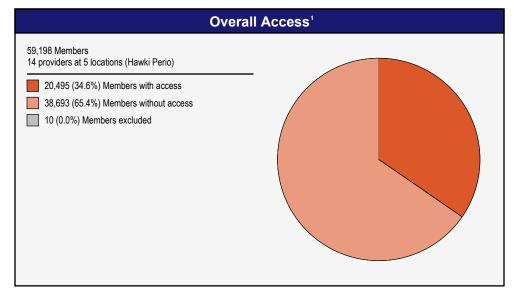
Member / Provider Groups Hawki Members Hawki Perio

Comparison Graph
Percent of members with access to a choice of providers over miles

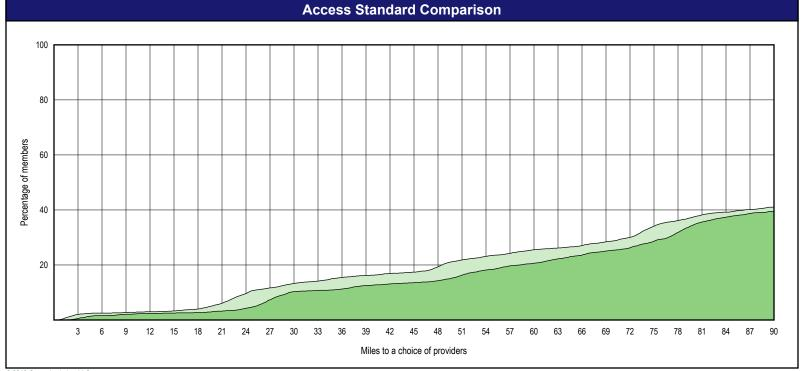
1st closest

2nd closest

 The Access Standard is defined as (Hawki Members) members accessing:
 (Hawki Perio) provider in 90 miles and 90 minutes



Distances/Times								
	Average							
Distance/Time to 1st closest provider	113.8 miles 133.2 mins							
Distance/Time to 2nd closest provider	119.0 miles 142.9 mins							



Access Overview 90 Miles

October 30, 2019

Access Analysis Hawki

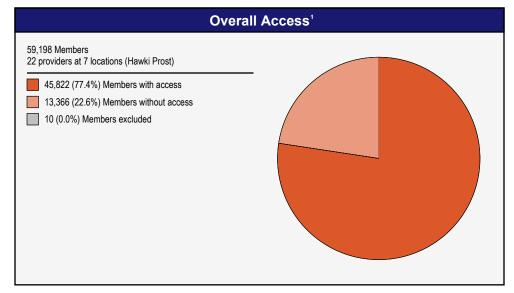
Member / Provider Groups Hawki Members

Hawki Prost

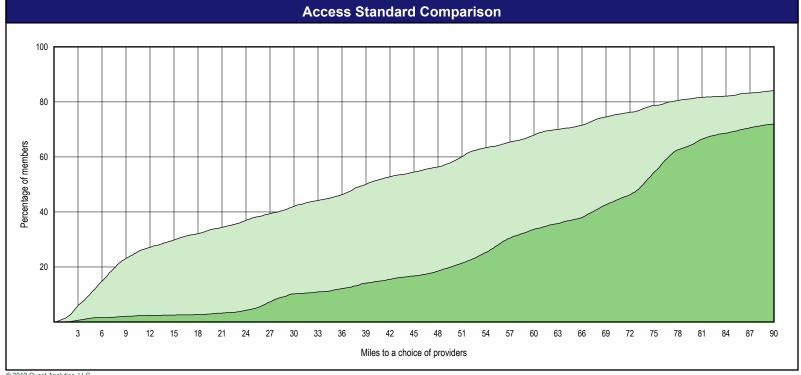
Comparison Graph Percent of members with access to a choice of providers over miles

1st closest 2nd closest

¹ The Access Standard is defined as (Hawki Members) members accessing: 1 (Hawki Prost) provider in 90 miles and 90 minutes



Distances/Times								
	Average							
Distance/Time to 1st closest provider	47.4 miles 56.3 mins							
Distance/Time to 2nd closest provider	80.2 miles 97.7 mins							



Network Analysis 21

Hawki GP Access Map

October 30, 2019

Hawki GP

1,753 providers at 804 locations

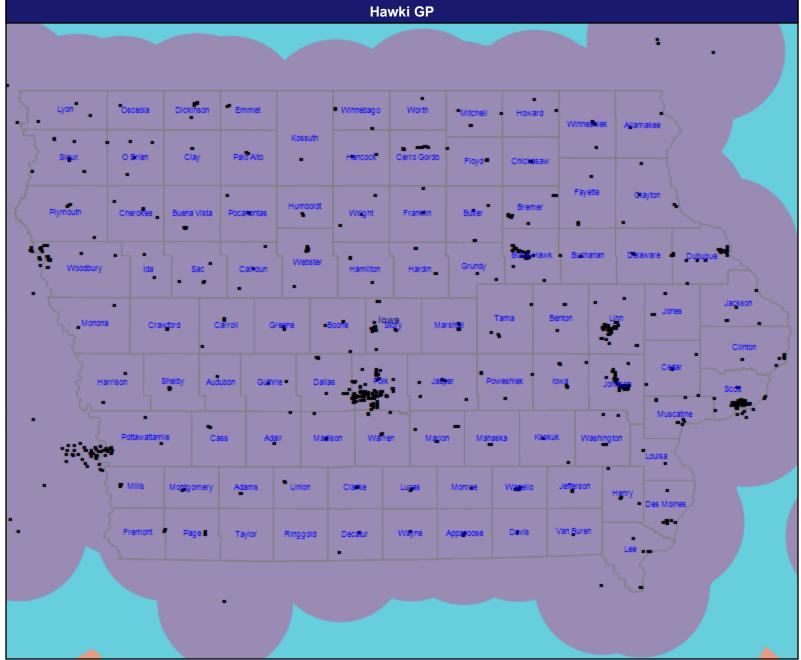
All providers

30 mile radius

60 mile radius

90 mile radius

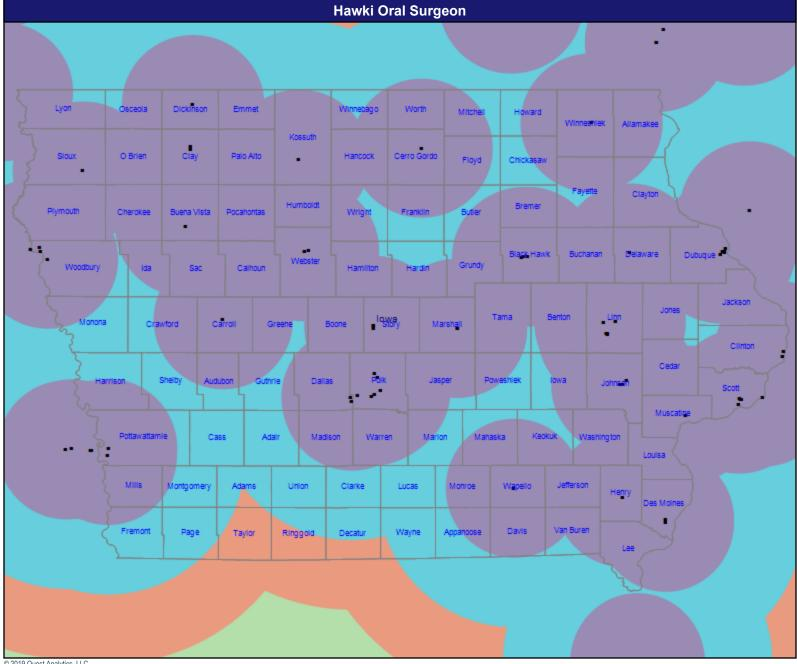
41.42 miles



Hawki Oral Surgeon Access Map

October 30, 2019 Hawki OS 216 providers at 77 locations ■ All providers 30 mile radius 60 mile radius 90 mile radius

41.42 miles



© 2019 Quest Analytics, LLC.

Hawki Endodontist Access Map

October 30, 2019

Hawki Endo

20 providers at 10 locations

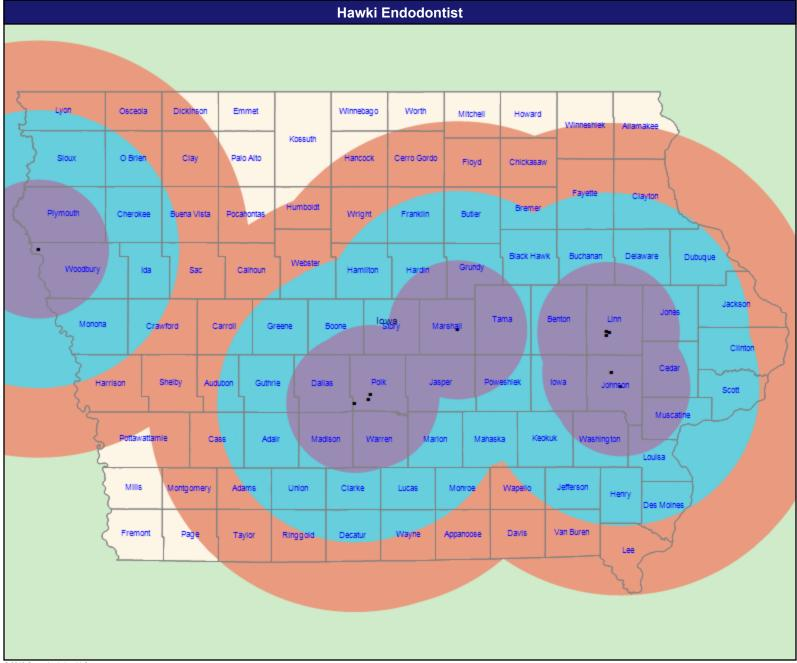
All providers

30 mile radius

60 mile radius

90 mile radius

41.42 miles



Hawki Orthodontist Access Map

October 30, 2019

Hawki Ortho

164 providers at 102 locations

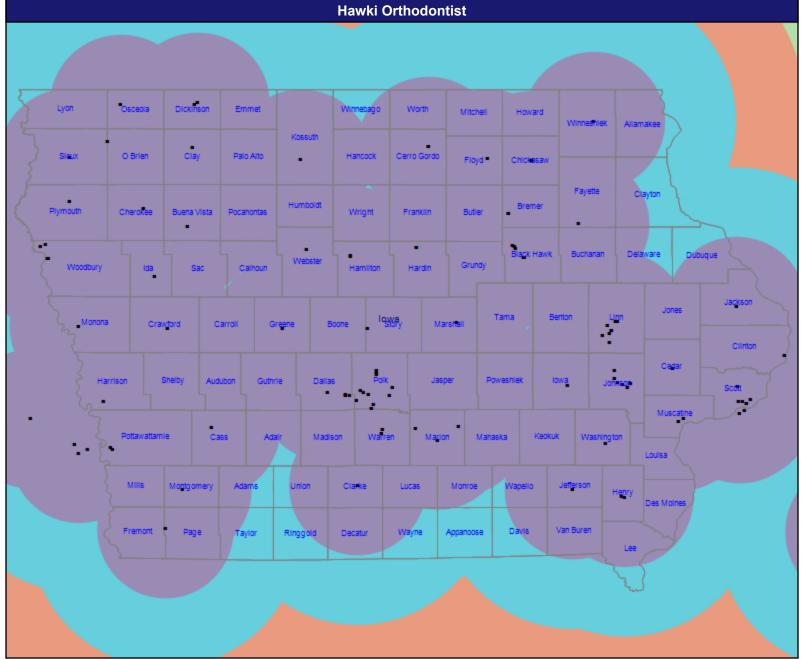
All providers

30 mile radius

60 mile radius

90 mile radius

41.42 miles



Hawki Periodontist Access Map

October 30, 2019

Hawki Perio

14 providers at 5 locations

All providers

30 mile radius

60 mile radius

90 mile radius

41.42 miles

Hawki Periodontist Lyon Oscedia Dickinson Emmet Winnebago Worth Mitchell Howard Winneshiek Allamakee Kossuth Sloux O Brien Clay Palo Alto Hancock Cerro Gordo Floyd Chickasaw Fayette Clayton Humboldt Bremer Plymouth Cherokee Buena Vista Pocahontas Wright Franklin Butler Black Hawk Buchanan Delaware Dubuque Webster Grundy Woodbury lda Sac Calhoun Hamilton Hardin Jackson Tama Benton lowa Monona Crawford Carroll Greene Boone Marshall Clinton Cedar Poweshiek Harrison Shelby Audubon Guthrie Polk Jasper Scott Pottawattamie Keakuk Madison Marion Mahaska Cass Adalir Warren Louisa Mills Montgomery Adams Union Clarke Monroe Wapello Lucas Van Buren Fremont Page Davis Wayne Appanoose Taylor Ringgold Decatur Lee

Hawki Prothodontist Access Map

October 30, 2019

Hawki Prost

22 providers at 7 locations

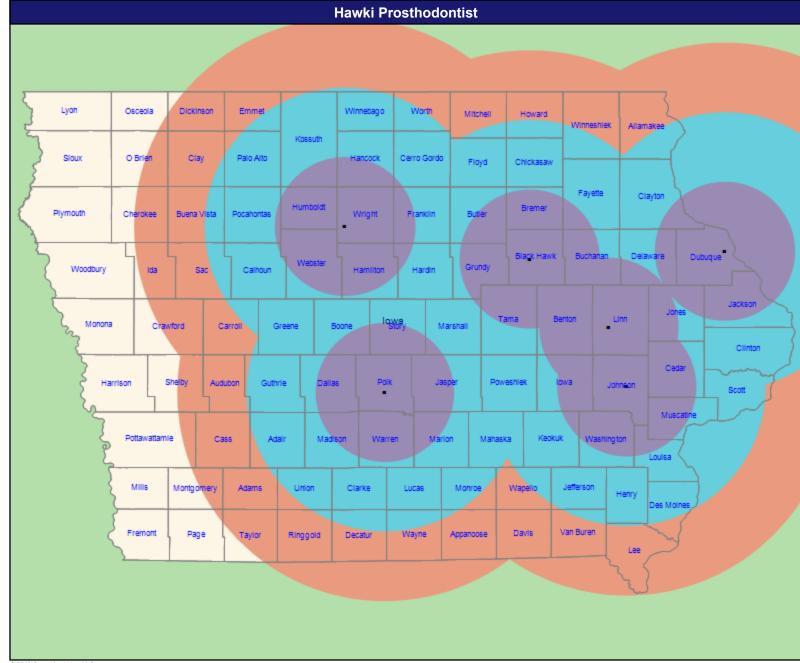
■ All providers

30 mile radius

60 mile radius

90 mile radius

41.42 miles



Access Summary By State Name

October 30, 2019

Access Analysis Hawki

Member Group

Hawki Members

Provider Group

Hawki GP

Hawki OS

Hawki Endo

Hawki Ortho

Hawki Perio

Hawki Prost

¹ Provider counts represent:

P: Unique providers

L: Unique provider locations

^{**} These records have been excluded from the analysis because of invalid zip codes.

	All Members											
Member		Provider		With Acc	With Access		Without Access		Counts ¹		Distance	Average Time
Group	#	Group	Standard	#	%	#	%	Р	L	1	2	1
Hawki Members	59,188	Hawki GP	1 in 30 miles and	59,137	99.9	51	0.1	1,753	804	3.5	4.3	3.9
		Hawki GP	1 in 60 miles and	59,149	99.9	39	0.1	1,753	804	3.5	4.3	3.9
		Hawki GP	1 in 90 miles and	59,149	99.9	39	0.1	1,753	804	3.5	4.3	3.9
		Hawki OS	1 in 30 miles and	48,192	81.4	10,996	18.6	216	77	14.6	17.7	16.6
		Hawki OS	1 in 60 miles and	58,060	98.1	1,128	1.9	216	77	14.6	17.7	16.6
		Hawki OS	1 in 90 miles and	59,122	99.9	66	0.1	216	77	14.6	17.7	16.6
		Hawki Endo	1 in 30 miles and	21,234	35.9	37,954	64.1	20	10	43.1	59.1	53.0
		Hawki Endo	1 in 60 miles and	32,552	55.0	26,636	45.0	20	10	43.1	59.1	53.0
		Hawki Endo	1 in 90 miles and	49,147	83.0	10,041	17.0	20	10	43.1	59.1	53.0
		Hawki Ortho	1 in 30 miles and	53,507	90.4	5,681	9.6	164	102	11.1	16.8	12.3
		Hawki Ortho	1 in 60 miles and	59,143	99.9	45	0.1	164	102	11.1	16.8	12.3
		Hawki Ortho	1 in 90 miles and	59,145	99.9	43	0.1	164	102	11.1	16.8	12.3
		Hawki Perio	1 in 30 miles and	6,160	10.4	53,028	89.6	14	5	113.8	119.0	133.2
		Hawki Perio	1 in 60 miles and	13,079	22.1	46,109	77.9	14	5	113.8	119.0	133.2
		Hawki Perio	1 in 90 miles and	20,495	34.6	38,693	65.4	14	5	113.8	119.0	133.2
		Hawki Prost	1 in 30 miles and	22,854	38.6	36,334	61.4	22	7	47.4	80.2	56.3
		Hawki Prost	1 in 60 miles and	35,345	59.7	23,843	40.3	22	7	47.4	80.2	56.3
		Hawki Prost	1 in 90 miles and	45,822	77.4	13,366	22.6	22	7	47.4	80.2	56.3

	Key Geographic Areas											
	State	Member		With Ac	cess	Without Ac	cess	Average	Distance	Average Time		
	Name	#	Group	Standard	# %		#	%	1	2	1	
lowa		59,130	Hawki GP	1 in 60 miles and 60 mins	59,130	100.0	0	0.0	3.1	4.0	3.4	
			Hawki GP	1 in 90 miles and 90 mins	59,130	100.0	0	0.0	3.1	4.0	3.4	
			Hawki Ortho	1 in 90 miles and 90 mins	59,130	100.0	0	0.0	10.6	16.4	11.8	
			Hawki Ortho	1 in 60 miles and 60 mins	59,128	99.9	2	0.1	10.6	16.4	11.8	
			Hawki GP	1 in 30 miles and 30 mins	59,120	99.9	10	0.1	3.1	4.0	3.4	
			Hawki OS	1 in 90 miles and 90 mins	59,107	99.9	23	0.1	14.2	17.3	16.1	
			Hawki OS	1 in 60 miles and 60 mins	58,045	98.2	1,085	1.8	14.2	17.3	16.1	
			Hawki Ortho	1 in 30 miles and 30 mins	53,495	90.5	5,635	9.5	10.6	16.4	11.8	
			Hawki Endo	1 in 90 miles and 90 mins	49,139	83.1	9,991	16.9	42.6	58.6	52.4	
			Hawki OS	1 in 30 miles and 30 mins	48,180	81.5	10,950	18.5	14.2	17.3	16.1	
			Hawki Prost	1 in 90 miles and 90 mins	45,819	77.5	13,311	22.5	46.9	79.7	55.7	
			Hawki Prost	1 in 60 miles and 60 mins	35,344	59.8	23,786	40.2	46.9	79.7	55.7	
			Hawki Endo	1 in 60 miles and 60 mins	32,547	55.0	26,583	45.0	42.6	58.6	52.4	
			Hawki Prost	1 in 30 miles and 30 mins	22,853	38.6	36,277	61.4	46.9	79.7	55.7	
			Hawki Endo	1 in 30 miles and 30 mins	21,229	35.9	37,901	64.1	42.6	58.6	52.4	
			Hawki Perio	1 in 90 miles and 90 mins	20,493	34.7	38,637	65.3	113.3	118.6	132.6	
			Hawki Perio	1 in 60 miles and 60 mins	13,079	22.1	46,051	77.9	113.3	118.6	132.6	

Access Summary By City

October 30, 2019

Access Analysis Hawki

Member Group

Hawki Members

Provider Group

Hawki GP

Hawki OS

Hawki Endo

Hawki Ortho

Hawki Perio

Hawki Prost

¹ Provider counts represent:

P: Unique providers

L: Unique provider locations

^{**} These records have been excluded from the analysis because of invalid zip codes.

	All Members											
Member Provider		ider	With Access		Without Access		Counts ¹		Average Distance		Average Time	
Group	#	Group	Standard	#	%	#	%	Р	L	1	2	1
Hawki Members	59,188	Hawki GP	1 in 30 miles and	59,137	99.9	51	0.1	1,753	804	3.5	4.3	3.9
		Hawki GP	1 in 60 miles and	59,149	99.9	39	0.1	1,753	804	3.5	4.3	3.9
		Hawki GP	1 in 90 miles and	59,149	99.9	39	0.1	1,753	804	3.5	4.3	3.9
		Hawki OS	1 in 30 miles and	48,192	81.4	10,996	18.6	216	77	14.6	17.7	16.6
		Hawki OS	1 in 60 miles and	58,060	98.1	1,128	1.9	216	77	14.6	17.7	16.6
		Hawki OS	1 in 90 miles and	59,122	99.9	66	0.1	216	77	14.6	17.7	16.6
		Hawki Endo	1 in 30 miles and	21,234	35.9	37,954	64.1	20	10	43.1	59.1	53.0
		Hawki Endo	1 in 60 miles and	32,552	55.0	26,636	45.0	20	10	43.1	59.1	53.0
		Hawki Endo	1 in 90 miles and	49,147	83.0	10,041	17.0	20	10	43.1	59.1	53.0
		Hawki Ortho	1 in 30 miles and	53,507	90.4	5,681	9.6	164	102	11.1	16.8	12.3
		Hawki Ortho	1 in 60 miles and	59,143	99.9	45	0.1	164	102	11.1	16.8	12.3
		Hawki Ortho	1 in 90 miles and	59,145	99.9	43	0.1	164	102	11.1	16.8	12.3
		Hawki Perio	1 in 30 miles and	6,160	10.4	53,028	89.6	14	5	113.8	119.0	133.2
		Hawki Perio	1 in 60 miles and	13,079	22.1	46,109	77.9	14	5	113.8	119.0	133.2
		Hawki Perio	1 in 90 miles and	20,495	34.6	38,693	65.4	14	5	113.8	119.0	133.2
		Hawki Prost	1 in 30 miles and	22,854	38.6	36,334	61.4	22	7	47.4	80.2	56.3
		Hawki Prost	1 in 60 miles and	35,345	59.7	23,843	40.3	22	7	47.4	80.2	56.3
		Hawki Prost	1 in 90 miles and	45,822	77.4	13,366	22.6	22	7	47.4	80.2	56.3

28

Key Geographic Areas											
	Member		Provider	With Ac	cess	Without Ac	cess	Average	Distance	Average Time	
City	#	Group	Standard	# %		# %		1	2	1	
Des Moines, IA	4,641	Hawki Endo	1 in 30 miles and 30 mins	4,641	100.0	0	0.0	3.9	4.5	6.1	
		Hawki Endo	1 in 60 miles and 60 mins	4,641	100.0	0	0.0	3.9	4.5	6.1	
		Hawki Endo	1 in 90 miles and 90 mins	4,641	100.0	0	0.0	3.9	4.5	6.1	
		Hawki GP	1 in 30 miles and 30 mins	4,641	100.0	0	0.0	0.8	1.0	1.3	
		Hawki GP	1 in 60 miles and 60 mins	4,641	100.0	0	0.0	0.8	1.0	1.3	
		Hawki GP	1 in 90 miles and 90 mins	4,641	100.0	0	0.0	0.8	1.0	1.3	
		Hawki Ortho	1 in 30 miles and 30 mins	4,641	100.0	0	0.0	3.0	3.6	4.7	
		Hawki Ortho	1 in 60 miles and 60 mins	4,641	100.0	0	0.0	3.0	3.6	4.7	
		Hawki Ortho	1 in 90 miles and 90 mins	4,641	100.0	0	0.0	3.0	3.6	4.7	
		Hawki OS	1 in 30 miles and 30 mins	4,641	100.0	0	0.0	3.1	3.5	4.7	
		Hawki OS	1 in 60 miles and 60 mins	4,641	100.0	0	0.0	3.1	3.5	4.7	
		Hawki OS	1 in 90 miles and 90 mins	4,641	100.0	0	0.0	3.1	3.5	4.7	
		Hawki Prost	1 in 30 miles and 30 mins	4,641	100.0	0	0.0	5.2	77.4	7.7	
		Hawki Prost	1 in 60 miles and 60 mins	4,641	100.0	0	0.0	5.2	77.4	7.7	
		Hawki Prost	1 in 90 miles and 90 mins	4,641	100.0	0	0.0	5.2	77.4	7.7	
		Hawki Perio	1 in 30 miles and 30 mins	0	0.0	4,641	100.0	106.0	109.2	145.1	
		Hawki Perio	1 in 60 miles and 60 mins	0	0.0	4,641	100.0	106.0	109.2	145.1	