Iowa Total Care

Managed Care Network Geographic Access Reports

Reporting Period: SFY2025 Q2

Date Prepared: 2/10/2025



### Index

owa Total Care1
Nanaged Care Network Geographic Access Reports1
Reporting Period: SFY2025 Q21
Pate Prepared: 2/10/20251
Table 1: Provider Category - Primary Care Provider4
Table 2: Provider Category – Specialty Care5
Table 3: Provider Category – Behavioral Health9
Table 4: Provider Category – Hospital10
Table 5: Provider Category – Other Services
Table 6: Provider Category – Long-Term Care Services
Table 1A Map: ICF/ID – Urban - 30 minutes or miles: Less than 100% standard17
Table 1B Map: Waiver – Brain Injury – Adult Day Care – Urban - 30 minutes or miles: Less than 100% standard
Table 1C Map: Waiver – Brain Injury – Supported Employment– Urban - 30 minutes or miles: Less than 100% standard
Table 1D Map: Waiver – Brain Injury – IMMT – Urban - 30 minutes or miles: Less than 100% standard
Table 1E Map: Waiver – Brain Injury – Respite – Urban - 30 minutes or miles: Less than 100% standard21
Table 1F Map: Waiver – Children's Mental Health – Respite – Urban - 30 minutes or miles: Less than 100% standard22
Table 1G Map: Waiver – Children's Mental Health – Respite – Rural - 60 minutes or miles: Less than 100% standard23
Table 1H Map: Waiver – Elderly – Adult Daycare – Urban - 30 minutes or miles: Less than 100% standard24
Table 1I Map: Waiver – Elderly – Respite – Urban - 30 minutes or miles: Less than 100% standard 25
Table 1J Map: Waiver – Health & Disability – Adult Daycare – Urban - 30 minutes or miles: Less than 100% standard26
Table 1K Map: Waiver – Health & Disability – IMMT – Urban - 30 minutes or miles: Less than 100% standard
Table 1L Map: Waiver – Health & Disability – IMMT – Rural - 60 minutes or miles: Less than 100% standard



Table 1M Map: Waiver – Health & Disability – Respite – Urban - 30 minutes or miles: Less than 100% standard29
Table 1N Map: Waiver – Intellectual Disability – Prevocational Services – Urban - 30 minutes or miles: Less than 100% standard
Table 10 Map: Waiver – Intellectual Disability – Prevocational Services – Rural - 60 minutes or miles: Less than 100% standard
Table 1P Map: Waiver – Intellectual Disability – Supported Employment – Urban - 30 minutes or miles: Less than 100% standard
Table 1Q Map: Waiver – Intellectual Disability – IMMT – Urban - 30 minutes or miles: Less than 100% standard
Table 1R Map: Waiver – Intellectual Disability – Respite – Urban - 30 minutes or miles: Less than 100% standard
Table 1S Map: Waiver – Intellectual Disability – Transportation – Urban - 30 minutes or miles: Less than 100% standard
Table 1T Map: Waiver – Habilitation – Day Habilitation – Urban - 30 minutes or miles: Less than 100% standard
Table 1U Map: Waiver – Habilitation – Prevocational Services – Urban - 30 minutes or miles: Less than 100% standard
Table 1V Map: Waiver – Habilitation – Supported Employment – Urban - 30 minutes or miles: Less than 100% standard



#### Table 1: Provider Category - Primary Care Provider

Table displays the percentage of members within the contract standards for Adult [all adults 19 years or older] and Pediatric [all children with age 0 to 18] PCP providers and whether or not the contract standard was met (Y/N). The contract standard is have access within 30 minutes or miles from their personal residence for 100% of population. Percentages marked in red did not meet contract standards.

Provider Category	Provider Type	Time/Distance Standard	Provider Count	Total Member Count	% with Access	Standard Met Y/N	Avg Distance (Miles)
Primary Care Provider	Adult - PCP	30 minutes or miles	8,949	105,081	100.0%	Y	2.1
Primary Care Provider	Pediatric – PCP	30 minutes or miles	9,544	107,357	100.0%	Y	2.3



#### Table 2: Provider Category – Specialty Care

Table displays the percentage of members within the contract standards for Specialty Care Adult [all adults 19 years or older] and Pediatric [all children with age 0 to 18], OB/GYN [all females with age 12 or older], and Neonatology [all newborns with age less than 1] providers and whether or not the contract standard was met (Y/N). The contract standard is have access within 60 minutes or miles for 75% of population, and 90 minutes or miles for 99.5% of population from their personal residence. Percentages marked in red did not meet contract standards.

Provider Category	Provider Type	Time/Distance Standard	Provider Count	Total Member Count	% with Access	Standard Met Y/N	Avg Distance (Miles)
Specialty Care	Allergy - Adult	60 minutes or miles	106	94,524	99.9%	Υ	11.7
Specialty Care	Allergy - Adult	90 minutes or miles	106	94,524	100.0%	Υ	11.7
Specialty Care	Cardiology - Adult	60 minutes or miles	1,716	94,524	100.0%	Υ	5.5
Specialty Care	Cardiology - Adult	90 minutes or miles	1,716	94,524	100.0%	Υ	5.5
Specialty Care	Dermatology - Adult	60 minutes or miles	231	94,524	100.0%	Υ	9.7
Specialty Care	Dermatology - Adult	90 minutes or miles	231	94,524	100.0%	Υ	9.7
Specialty Care	Endocrinology - Adult	60 minutes or miles	93	94,524	98.5%	Υ	14.5
Specialty Care	Endocrinology - Adult	90 minutes or miles	93	94,524	100.0%	Υ	14.5
Specialty Care	Gastroenterology - Adult	60 minutes or miles	268	94,524	99.9%	Υ	9.5
Specialty Care	Gastroenterology - Adult	90 minutes or miles	268	94,524	100.0%	Υ	9.5
Specialty Care	General Surgery - Adult	60 minutes or miles	968	94,524	100.0%	Υ	4.8
Specialty Care	General Surgery - Adult	90 minutes or miles	968	94,524	100.0%	Υ	4.8
Specialty Care	Hematology - Adult	60 minutes or miles	380	94,524	100.0%	Υ	8.2
Specialty Care	Hematology - Adult	90 minutes or miles	380	94,524	100.0%	Υ	8.2
Specialty Care	Nephrology - Adult	60 minutes or miles	201	94,524	100.0%	Υ	9.0
Specialty Care	Nephrology - Adult	90 minutes or miles	201	94,524	100.0%	Υ	9.0
Specialty Care	Neurology - Adult	60 minutes or miles	472	94,524	100.0%	Υ	8.5
Specialty Care	Neurology - Adult	90 minutes or miles	472	94,524	100.0%	Υ	8.5
Specialty Care	Neurosurgery - Adult	60 minutes or miles	132	94,524	99.9%	Y	12.0
Specialty Care	Neurosurgery - Adult	90 minutes or miles	132	94,524	100.0%	Υ	12.0
Specialty Care	OB/GYN - Adult	60 minutes or miles	888	73,636	100.0%	Υ	5.8
Specialty Care	OB/GYN - Adult	90 minutes or miles	888	73,636	100.0%	Υ	5.8
Specialty Care	Occupational Therapy - Adult	60 minutes or miles	732	94,524	100.0%	Υ	7.6
Specialty Care	Occupational Therapy - Adult	90 minutes or miles	732	94,524	100.0%	Υ	7.6
Specialty Care	Oncology - Adult	60 minutes or miles	501	94,524	100.0%	Υ	8.2



Provider Category	Provider Type	Time/Distance Standard	Provider Count	Total Member Count	% with Access	Standard Met Y/N	Avg Distance (Miles)
Specialty Care	Oncology - Adult	90 minutes or miles	501	94,524	100.0%	Υ	8.2
Specialty Care	Ophthalmology - Adult	60 minutes or miles	274	94,524	99.9%	Υ	10.0
Specialty Care	Ophthalmology - Adult	90 minutes or miles	274	94,524	100.0%	Υ	10.0
Specialty Care	Orthopedics - Adult	60 minutes or miles	822	94,524	100.0%	Υ	5.0
Specialty Care	Orthopedics - Adult	90 minutes or miles	822	94,524	100.0%	Υ	5.0
Specialty Care	Otolaryngology (ENT) - Adult	60 minutes or miles	321	94,524	100.0%	Υ	7.0
Specialty Care	Otolaryngology (ENT) - Adult	90 minutes or miles	321	94,524	100.0%	Υ	7.0
Specialty Care	Pathology - Adult	60 minutes or miles	501	94,524	99.8%	Υ	11.1
Specialty Care	Pathology - Adult	90 minutes or miles	501	94,524	100.0%	Υ	11.1
Specialty Care	Physical Therapy- Adult	60 minutes or miles	2,820	94,524	100.0%	Υ	4.3
Specialty Care	Physical Therapy- Adult	90 minutes or miles	2,820	94,524	100.0%	Υ	4.3
Specialty Care	Psychiatry- Adult	60 minutes or miles	800	94,524	100.0%	Υ	5.5
Specialty Care	Psychiatry- Adult	90 minutes or miles	800	94,524	100.0%	Υ	5.5
Specialty Care	Pulmonology - Adult	60 minutes or miles	388	94,524	100.0%	Υ	7.8
Specialty Care	Pulmonology - Adult	90 minutes or miles	388	94,524	100.0%	Υ	7.8
Specialty Care	Radiology - Adult	60 minutes or miles	1,968	94,524	100.0%	Υ	8.1
Specialty Care	Radiology - Adult	90 minutes or miles	1,968	94,524	100.0%	Υ	8.1
Specialty Care	Reconstructive Surgery - Adult	60 minutes or miles	89	94,524	96.1%	Υ	16.9
Specialty Care	Reconstructive Surgery - Adult	90 minutes or miles	89	94,524	100.0%	Υ	16.9
Specialty Care	Rheumatology - Adult	60 minutes or miles	90	94,524	99.9%	Υ	14.1
Specialty Care	Rheumatology - Adult	90 minutes or miles	90	94,524	100.0%	Υ	14.1
Specialty Care	Speech Therapy - Adult	60 minutes or miles	432	94,524	99.9%	Υ	9.9
Specialty Care	Speech Therapy - Adult	90 minutes or miles	432	94,524	100.0%	Υ	9.9
Specialty Care	Urology - Adult	60 minutes or miles	290	94,524	100.0%	Υ	7.9
Specialty Care	Urology - Adult	90 minutes or miles	290	94,524	100.0%	Υ	7.9
Specialty Care	Allergy - Pediatric	60 minutes or miles	104	107,355	99.9%	Υ	12.6
Specialty Care	Allergy - Pediatric	90 minutes or miles	104	107,355	100.0%	Υ	12.6
Specialty Care	Cardiology - Pediatric	60 minutes or miles	1,632	107,355	100.0%	Υ	6.0
Specialty Care	Cardiology - Pediatric	90 minutes or miles	1,632	107,355	100.0%	Υ	6.0



Provider Category	Provider Type	Time/Distance Standard	Provider Count	Total Member Count	% with Access	Standard Met Y/N	Avg Distance (Miles)
Specialty Care	Dermatology - Pediatric	60 minutes or miles	246	107,355	100.0%	Υ	9.1
Specialty Care	Dermatology - Pediatric	90 minutes or miles	246	107,355	100.0%	Υ	9.1
Specialty Care	Endocrinology - Pediatric	60 minutes or miles	127	107,355	99.4%	Y	13.5
Specialty Care	Endocrinology - Pediatric	90 minutes or miles	127	107,355	100.0%	Υ	13.5
Specialty Care	Gastroenterology - Pediatric	60 minutes or miles	285	107,355	99.9%	Υ	10.0
Specialty Care	Gastroenterology - Pediatric	90 minutes or miles	285	107,355	100.0%	Υ	10.0
Specialty Care	General Surgery - Pediatric	60 minutes or miles	977	107,355	100.0%	Υ	5.2
Specialty Care	General Surgery - Pediatric	90 minutes or miles	977	107,355	100.0%	Υ	5.2
Specialty Care	Hematology - Pediatric	60 minutes or miles	270	107,355	100.0%	Υ	10.1
Specialty Care	Hematology - Pediatric	90 minutes or miles	270	107,355	100.0%	Υ	10.1
Specialty Care	Neonatology - Pediatric	60 minutes or miles	355	5,262	99.0%	Υ	14.2
Specialty Care	Neonatology - Pediatric	90 minutes or miles	355	5,262	100.0%	Υ	14.2
Specialty Care	Nephrology - Pediatric	60 minutes or miles	201	107,355	100.0%	Υ	9.7
Specialty Care	Nephrology - Pediatric	90 minutes or miles	201	107,355	100.0%	Υ	9.7
Specialty Care	Neurology - Pediatric	60 minutes or miles	605	107,355	100.0%	Υ	8.7
Specialty Care	Neurology - Pediatric	90 minutes or miles	605	107,355	100.0%	Υ	8.7
Specialty Care	Oncology - Pediatric	60 minutes or miles	508	107,355	100.0%	Υ	9.2
Specialty Care	Oncology - Pediatric	90 minutes or miles	508	107,355	100.0%	Υ	9.2
Specialty Care	Ophthalmology - Pediatric	60 minutes or miles	249	107,355	99.9%	Υ	10.8
Specialty Care	Ophthalmology - Pediatric	90 minutes or miles	249	107,355	100.0%	Υ	10.8
Specialty Care	Orthopedics - Pediatric	60 minutes or miles	811	107,355	100.0%	Υ	5.5
Specialty Care	Orthopedics - Pediatric	90 minutes or miles	811	107,355	100.0%	Υ	5.5
Specialty Care	Otolaryngology (ENT) - Pediatric	60 minutes or miles	136	107,355	100.0%	Υ	11.0
Specialty Care	Otolaryngology (ENT) - Pediatric	90 minutes or miles	136	107,355	100.0%	Υ	11.0
Specialty Care	Pulmonology - Pediatric	60 minutes or miles	394	107,355	100.0%	Υ	8.5
Specialty Care	Pulmonology - Pediatric	90 minutes or miles	394	107,355	100.0%	Υ	8.5
Specialty Care	Rheumatology - Pediatric	60 minutes or miles	95	107,355	99.9%	Υ	15.3
Specialty Care	Rheumatology - Pediatric	90 minutes or miles	95	107,355	100.0%	Υ	15.3
Specialty Care	Urology - Pediatric	60 minutes or miles	285	107,355	100.0%	Υ	8.4



Provider Category	Provider Type	Time/Distance Standard	Provider Count	Total Member Count	% with Access	Standard Met Y/N	Avg Distance (Miles)
Specialty Care	Urology - Pediatric	90 minutes or miles	285	107,355	100.0%	Υ	8.4



#### Table 3: Provider Category – Behavioral Health

Table displays the percentage of all members [all age groups] within the contract standards for Behavioral Health providers and whether or not the contract standard was met (Y/N). The contract standard is have access within 30 minutes or miles, 60 minutes or miles for Urban counties, and 90 minutes or miles for Rural counties from their personal residence for 100% of population. Zip codes with population lesser than 1,000 per square mile are classified as Rural and zip codes with a population of 1,000 or higher per square mile are classified as Urban. Percentages marked in red did not meet contract standards.

Provider Category	Provider Type	Time/Distance Standard	Provider Count	Total Member Count	% with Access	Standard Met Y/N	Avg Distance (Miles)
Behavioral Health	Behavioral Health - Outpatient	30 minutes or miles	7,904	212,438	100.0%	Υ	2.4
Behavioral Health	Behavioral Health - Inpatient - URBAN	60 minutes or miles - URBAN	26	128,227	100.0%	Υ	7.4
Behavioral Health	Behavioral Health - Inpatient - RURAL	90 minutes or miles - RURAL	26	84,211	100.0%	Υ	35.3



#### Table 4: Provider Category – Hospital

Table displays the percentage of all members [all age groups] within the contract standards for Hospitals and whether or not the contract standard was met (Y/N). The contract standard is have access within 30 minutes or miles from their personal residence for 99.5% of population. Percentages marked in red did not meet contract standards.

Provider Category	Provider Type	Time/Distance Standard	Provider Count	Total Member Count	% with Access	Standard Met Y/N	Avg Distance (Miles)
Hospital	Hospital	30 minutes or miles	134	212,438	99.9%	Υ	5.6



### Table 5: Provider Category – Other Services

Table displays the percentage of all members [all age groups] within the contract standards for Other Services (General Optometry, Lab and X-Ray Services, and Pharmacies) providers and whether or not the contract standard was met (Y/N). The contract standard is have access within 30 minutes or miles from their personal residence for 100% of population. Percentages marked in red did not meet contract standards.

Provider Category	Provider Type	Time/Distance Standard	Provider Count	Total Member Count	% with Access	Standard Met Y/N	Avg Distance (Miles)
Other Services	General Optometry	30 minutes or miles	1,070	212,438	99.9%	Υ	3.7
Other Services	Lab and X-ray Services	30 minutes or miles	169	212,438	99.9%	Υ	5.2
Other Services	Pharmacies	30 minutes or miles	729	212,438	100.0%	Υ	2.4



#### Table 6: Provider Category – Long-Term Care Services

Table displays the percentage of members [Waiver members are identified based on State designation of these members to waiver services] within the contract standards for Long-Term Care Services providers and whether or not the contract standard was met (Y/N). The contract standard is have access within 30 minutes or miles in Urban counties, and 60 minutes or miles for Rural counties from their personal residence for 100% of population. HCBS waiver services may be performed at the member's home, the provider's office, or both. All waiver services have a 2 provider per county standard; however time distance standards only apply to services where members must travel to the provider location. Zip codes with population lesser than 1,000 per square mile are classified as Rural and zip codes with a population of 1,000 or higher per square mile are classified as Urban. Percentages marked in red did not meet contract standards.

Provider Category	Provider Type	Time/Distance Standard	Provider Count	Total Member Count	% with Access	Standard Met Y/N	Avg Distance (Miles)
Long-Term Care Services	ICF/ID - Individuals with Intellectual Disabilities - URBAN	30 minutes or miles - URBAN	103	128,227	98.5%	N	5.8
Long-Term Care Services	ICF/ID - Individuals with Intellectual Disabilities - RURAL	60 minutes or miles - RURAL	103	84,211	100.0%	Υ	19.7
Long-Term Care Services	ICF/SNF - Skilled Nursing Care Facility - URBAN	30 minutes or miles - URBAN	388	128,227	100.0%	Υ	2.4
Long-Term Care Services	ICF/SNF - Skilled Nursing Care Facility - RURAL	60 minutes or miles - RURAL	388	84,211	100.0%	Υ	4.2
Long-Term Care Services	AIDS/HIV: Adult Day Care - URBAN	30 minutes or miles - URBAN	54	1	100.0%	Υ	.5
Long-Term Care Services	AIDS/HIV: Adult Day Care - RURAL	60 minutes or miles - RURAL	54	1	100.0%	Υ	18.6
Long-Term Care Services	AIDS/HIV - Counseling Services - URBAN	30 minutes or miles - URBAN	2	0	N/A	Υ	N/A
Long-Term Care Services	AIDS/HIV - Counseling Services - RURAL	60 minutes or miles - RURAL	2	0	N/A	Υ	N/A
Long-Term Care Services	AIDS/HIV: Respite - URBAN	30 minutes or miles - URBAN	63	1	100.0%	Υ	.5
Long-Term Care Services	AIDS/HIV: Respite - RURAL	60 minutes or miles - RURAL	63	1	100.0%	Υ	18.6
Long-Term Care Services	BI: Adult Day Care - URBAN	30 minutes or miles - URBAN	116	133	99.2%	N	4.5
Long-Term Care Services	BI: Adult Day Care - RURAL	60 minutes or miles - RURAL	116	85	100.0%	Y	10.9



Provider Category	Provider Type	Time/Distance Standard	Provider Count	Total Member Count	% with Access	Standard Met Y/N	Avg Distance (Miles)
Long-Term Care Services	BI: Prevocational Services - URBAN	30 minutes or miles - URBAN	31	57	100.0%	Y	4.1
Long-Term Care Services	BI: Prevocational Services - RURAL	60 minutes or miles - RURAL	31	27	100.0%	Y	11.5
Long-Term Care Services	BI: Supported Employment - URBAN	30 minutes or miles - URBAN	62	74	98.6%	N	4.1
Long-Term Care Services	BI: Supported Employment - RURAL	60 minutes or miles - RURAL	62	35	100.0%	Υ	11.7
Long-Term Care Services	BI: IMMT - URBAN	30 minutes or miles - URBAN	278	66	95.5%	N	7.7
Long-Term Care Services	BI: IMMT - RURAL	60 minutes or miles - RURAL	278	44	100.0%	Y	15.9
Long-Term Care Services	BI - Respite - URBAN	30 minutes or miles - URBAN	113	128	97.9%	N	6.2
Long-Term Care Services	BI - Respite - RURAL	60 minutes or miles - RURAL	113	85	100.0%	Y	12.2
Long-Term Care Services	BI - Transportation - URBAN	30 minutes or miles - URBAN	58	40	100.0%	Y	3.6
Long-Term Care Services	BI - Transportation - RURAL	60 minutes or miles - RURAL	58	6	100.0%	Y	19.3
Long-Term Care Services	CMH: Respite - URBAN	30 minutes or miles - URBAN	26	123	80.5%	N	14.2
Long-Term Care Services	CMH: Respite - RURAL	60 minutes or miles - RURAL	26	79	84.8%	N	42.9
Long-Term Care Services	Elderly: Adult Day Care - URBAN	30 minutes or miles - URBAN	99	361	99.2%	N	4.9
Long-Term Care Services	Elderly: Adult Day Care - RURAL	60 minutes or miles - RURAL	99	264	100.0%	Y	12.7



Provider Category	Provider Type	Time/Distance Standard	Provider Count	Total Member Count	% with Access	Standard Met Y/N	Avg Distance (Miles)
Long-Term Care Services	Elderly - Respite - URBAN	30 minutes or miles - URBAN	116	445	98.0%	N	6.2
Long-Term Care Services	Elderly - Respite - RURAL	60 minutes or miles - RURAL	116	299	100.0%	Y	11.3
Long-Term Care Services	Elderly - Transportation - URBAN	30 minutes or miles - URBAN	71	124	100.0%	Υ	3.0
Long-Term Care Services	Elderly - Transportation - RURAL	60 minutes or miles - RURAL	71	7	100.0%	Y	5.5
Long-Term Care Services	HD: Adult Day Care - URBAN	30 minutes or miles - URBAN	113	140	97.9%	N	6.1
Long-Term Care Services	HD: Adult Day Care - RURAL	60 minutes or miles - RURAL	113	88	100.0%	Y	15.9
Long-Term Care Services	HD: Counseling Services - URBAN	30 minutes or miles - URBAN	4	0	N/A	N/A	N/A
Long-Term Care Services	HD: Counseling Services - RURAL	60 minutes or miles - RURAL	4	2	100.0%	Υ	15.8
Long-Term Care Services	HD - IMMT - URBAN	30 minutes or miles - URBAN	60	85	95.3%	N	7.9
Long-Term Care Services	HD - IMMT - RURAL	60 minutes or miles - RURAL	60	57	98.2%	N	20.2
Long-Term Care Services	HD - Respite - URBAN	30 minutes or miles - URBAN	123	138	98.6%	N	6.3
Long-Term Care Services	HD - Respite - RURAL	60 minutes or miles - RURAL	123	89	100.0%	Υ	11.3
Long-Term Care Services	ID: Adult Day Care - URBAN	30 minutes or miles - URBAN	144	1430	100.0%	Υ	4.3
Long-Term Care Services	ID: Adult Day Care - RURAL	60 minutes or miles - RURAL	144	1072	100.0%	Υ	8.5



Provider Category	Provider Type	Time/Distance Standard	Provider Count	Total Member Count	% with Access	Standard Met Y/N	Avg Distance (Miles)
Long-Term Care Services	ID: Day Habilitation - URBAN	30 minutes or miles - URBAN	80	1,542	100.0%	Υ	5.1
ong-Term Care Services	ID: Day Habilitation - RURAL	60 minutes or miles - RURAL	80	1,003	100.0%	Υ	10.6
Long-Term Care Services	ID: Prevocational Services - URBAN	30 minutes or miles - URBAN	45	1,107	98.2%	N	6.4
Long-Term Care Services	ID: Prevocational Services - RURAL	60 minutes or miles - RURAL	45	727	99.4%	N	14.4
Long-Term Care Services	ID: Supported Employment - URBAN	30 minutes or miles - URBAN	72	1,330	99.1%	N	5.4
Long-Term Care Services	ID: Supported Employment - RURAL	60 minutes or miles - RURAL	72	938	100.0%	Υ	10.8
Long-Term Care Services	ID - IMMT - URBAN	30 minutes or miles - URBAN	65	735	97.6%	N	6.5
Long-Term Care Services	ID - IMMT - RURAL	60 minutes or miles - RURAL	65	406	100.0%	Υ	13.4
Long-Term Care Services	ID - Respite - URBAN	30 minutes or miles - URBAN	146	1,356	98.6%	N	5.9
Long-Term Care Services	ID - Respite - RURAL	60 minutes or miles - RURAL	146	1,079	100.0%	Υ	7.9
Long-Term Care Services	ID - Transportation - URBAN	30 minutes or miles - URBAN	106	1,144	99.4%	N	3.7
Long-Term Care Services	ID - Transportation - RURAL	60 minutes or miles - RURAL	106	795	100.0%	Υ	10.7
Long-Term Care Services	PD - Transportation - URBAN	30 minutes or miles - URBAN	48	13	100.0%	Υ	5.7
Long-Term Care Services	PD - Transportation - RURAL	60 minutes or miles - RURAL	48	0	N/A	N/A	N/A



Provider Category	Provider Type	Time/Distance Standard	Provider Count	Total Member Count	% with Access	Standard Met Y/N	Avg Distance (Miles)
Long-Term Care Services	Hab - Day Habilitation - URBAN	30 minutes or miles - URBAN	80	3,183	99.2%	N	5.5
Long-Term Care Services	Hab - Day Habilitation - RURAL	60 minutes or miles - RURAL	80	2,166	99.8%	Υ	13.7
Long-Term Care Services	Hab - Prevocational Services - URBAN	30 minutes or miles - URBAN	36	1,131	97.4%	N	7.3
Long-Term Care Services	Hab - Prevocational Services - RURAL	60 minutes or miles - RURAL	36	785	100.0%	Υ	15.8
Long-Term Care Services	Hab - Supported Employment - URBAN	30 minutes or miles - URBAN	60	1,550	99.3%	N	5.8
Long-Term Care Services	Hab - Supported Employment - RURAL	60 minutes or miles - RURAL	60	1,101	100.0%	Y	11.9



Table 1A Map: ICF/ID — Urban - 30 minutes or miles: Less than 100% standard Network Analysis

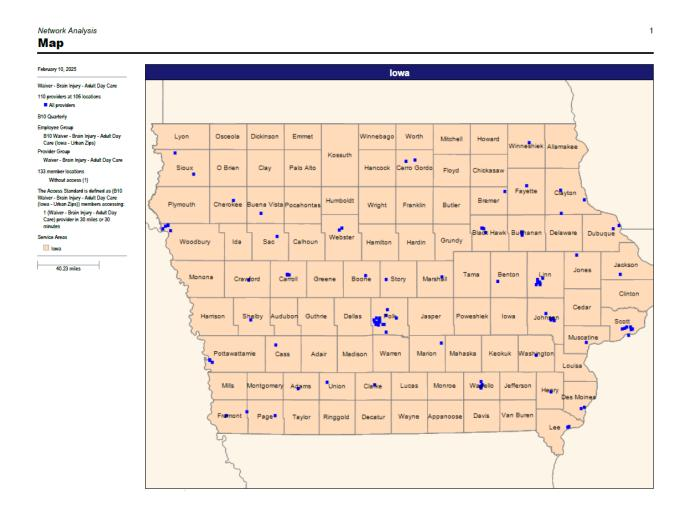
Map January 9, 2025 lowa B10 ICF/ ID 107 providers at 95 locations B10 Quarterly Employee Group B10 All Members (Iowa - Urban Zips) Winnebago Lyon Osceola Dickinson Emmet Worth Mitchell Howard Provider Group B10 ICF/ ID Winneshiek Allamakee 128 227 member locations Clay Palo Alto Hancock Sioux O Brien Cerro Gordo Floyd\* - vnurout access (1,888)

The Access Standard is defined as (B10 All Members (lowa - Urban Zips)) members accessing:

1 (B10 ICF/ID) provider in 30 miles or 30 minutes Clayton Bremer Wright Service Areas lowa Webster Ida Sac Calhoun Hamilton 40.23 miles Benton Monona Clinton Shelby Scott Muscatin Cass Louisa Montgomery Adams Lucas Monroe Wapello Clafke Union Jefferson Henry Des Moine Davis Van Buren



Table 1B Map: Waiver – Brain Injury – Adult Day Care – Urban - 30 minutes or miles: Less than 100% standard





### Table 1C Map: Waiver – Brain Injury – Supported Employment – Urban - 30 minutes or miles: Less than 100% standard

Network Analysis Мар February 10, 2025 lowa Waiver - Brain Injury - Suppported Employment 59 providers at 59 locations Dickinson Emmet Worth Mitchell Howard B10 Waiver - Brain Injury - Supported Employment (Iowa - Urban Zips) Provider Group Winneshiek Allamakee Kossuth Waiver - Brain Injury - Suppported Employment Sioux O Brien Palo Alto Floyd Chickasaw 74 member locations Fayette Clayton The Access (19)
The Access Standard is defined as (B10
Waiver - Brain Injury - Supported
Employment (Iowa - Urban Zips)
memibers accessing:
1 (Waiver - Brain Injury - Suppported
Employment) provider in 30 miles or 30
minutes Wright Butler Webster Sac Calhoun Woodbury lda Jackson lowa Jones Monona Greene Story 40.23 miles Clinton Cedar Shelby Audubon Gutinie Dallas Jasper Scott Muscatine Pottawattamie Cass Adair Medison Warren Marion Mahaska Keokuk Union Wapello Mills Montgomery Adams Clarke Lucas Monroe Jefferson Des Moine Page Wayne Appañoose Ringgold Decatur Taylor Lee



### Table 1D Map: Waiver – Brain Injury – IMMT – Urban - 30 minutes or miles: Less than 100% standard

Network Analysis Мар February 10, 2025 Waiver - Brain Injury - Interim Medical Monitoring and Treatment (IMMT) 51 providers at 48 locations All providers B10 Quarterly Lyon Osceola Dickinson Emmet Winnebago Worth Mitchell Howard B10 Waiver - Brain Injury - Interim Medical Monitoring and Treatment (IMMT) (Iowa - Urban Zips) Winneshiek Allamakee Kossuth Cerro Gordo Provider Group O Brien Clav Palo Alto Floyd Chickasaw 66 member locations Clayton Without access (3) Humboldt Bremer The Access Standard is defined as (B10 Waiver - Brain Injury - Interim Medical Monitoring and Treatment (IMMT) (lowa-Urban Zips)) members accessing:

1 (Waiver - Brain Injury - Interim Medical Monitoring and Treatment (IMMT)) provider in 30 miles or 30 minutes. Grundy Hamilton Hardin Service Areas Tama Benton lowa Crawford Greene Boone Story Marshall Clinton 40.23 miles Cedar Pottawattamie Mahaska Madison Warren Marion Keokuk Washington Wagello Mills Adams Union Clarke Lucas Monroe Jefferson Van Buren Taylor Ringgold Decatur Wayne Appanoose Lee



## Table 1E Map: Waiver – Brain Injury – Respite – Urban - 30 minutes or miles: Less than 100% standard

Network Analysis 1 Мар February 10, 2025 lowa Waiver - Brain Injury - Respite 107 providers at 102 locations

All providers B10 Quarterly Employee Group B10 Waiver - Brain Injury - Respite (Iowa - Urban Zips) Provider Group Waiver - Brain Injury - Respite Lyon Winnebago Mitchell Winneshiek Allamakee Kossuth Floyd Chickasaw Without access (3) The Access Standard is defined as (B10 Waiver - Brain Injury - Respite (Iowa -Urban Zips)) members accessing: Clayton Bremer Humboldt Cherokee Buena Vista Pocahontas Plymouth Wright Franklin Butler 1 (Waiver - Brain Injury - Respite) provider in 30 miles or 30 minutes Black Hawk Buchanan Service Areas Dubuque Delaware lowa Grundy 40.23 miles Jackson Benton Greene Story Marshall Clinton Johnson Poweshiek Jasper Muscatine Warren Marion Mahaska Louisa Union Heary Des Moine Van Buren Davis Appañoose



# Table 1F Map: Waiver – Children's Mental Health – Respite – Urban - 30 minutes or miles: Less than 100% standard

Network Analysis Мар February 10, 2025 lowa Waiver - CMH - Respite 25 providers at 25 locations B10 Quarterly Employee Group B10 Waiver - CMH - Respite (Iowa -Urban Zips) Emmet Mitchell Winneshiek Provider Group Kossuth Waiver - CMH - Respite Clay Without access (24) The Access Standard is defined as (B10 Waiver - CMH - Respite (lowa - Urban Zips)) members accessing: 1 (Waiver - CMH - Respite) provider in 30 miles or 30 minutes Clayton Bremer Humboldt Cherokee Buena Vista Pocahontas Wright Franklin lowa Woodbury lda Calhoun Hamilton Hardin 40.23 miles Tama Benton Linn Monona Clinton Shelby Guthrie Poweshiek Scott Pottawattamie Warren Keokuk Washington Madison Marion Mahaska Cass Adair Union Mills Montgomery Monroe Wapello Jefferson Des Moine Fremont Page Davis Ringgold Decatur Wayne Appanoose



## Table 1G Map: Waiver – Children's Mental Health – Respite – Rural - 60 minutes or miles: Less than 100% standard

Network Analysis Мар February 10, 2025 lowa Waiver - CMH - Respite All providers B10 Quarterly Employee Group B10 Waiver - CMH - Respite (Iowa -Rural Zips) Lvon Osceola Dickinson Emmet Winnebago Worth Howard Provider Group Waiver - CMH - Respite Kossuth Sioux O Brien Clay Palo Alto Cerro Gordo 79 member locations Without access (12) Floyd The Access Standard is defined as (B10 Waiver - CMH - Respite (lowa - Rural Zips)) members accessing:

1 (Waiver - CMH - Respite) provider in 60 miles or 60 minutes Clayton Bremer Humboldt Buena Vista Wright Franklin Butler Delaware lowa Calhoun Grundy lda Hamilton Hardin 40.23 miles Tama Benton Linn Carroll Greene Marshall Story Clinton Shelby Dallas Johnson Jasper Poweshiek Scott Muscatine Pottawattamie Warren Marion Mahaska Keokuk Louisa Union Mills Monroe Page Davis Ringgold Decatur Wayne Appanoose



## Table 1H Map: Waiver – Elderly – Adult Daycare – Urban - 30 minutes or miles: Less than 100% standard

Network Analysis Мар February 10, 2025 Waiver - Elderly - Adult Day Care 98 providers at 95 locations B10 Quarterly Employee Group B10 Waiver - Elderly - Adult Day Care (Iowa - Urban Zips) Provider Group Mitchell Howard Kossuth Waiver - Elderly - Adult Day Care O Brien Palo Alto Floyd 361 member locations Chickasaw Without access (3) The Access Standard is defined as (B10 Waiver - Elderly - Adult Day Care (Iowa -Urban Zips)) members accessing: Clayton Wright Franklin Butler 1 (Waiver - Elderly - Adult Day Care) provider in 30 miles or 30 minutes Service Areas **/** Webster Sac lowa Grundy Woodbury lda Calhoun 40.23 miles Jackson Boone Greene ■ Story Marshall Clinton Guthrie Dallas Muscatine Cass Pottawattamie Adair Madison Warren Marion Mahaska Keokuk Louisa Union Wadello Jefferson Montgomery Adams Clarke Ludas Monroe Des Moin Van Burer Appanoose Lee @ 2025 Quest Analytics. LLC.



#### Table 1I Map: Waiver – Elderly – Respite – Urban - 30 minutes or miles: Less than 100% standard

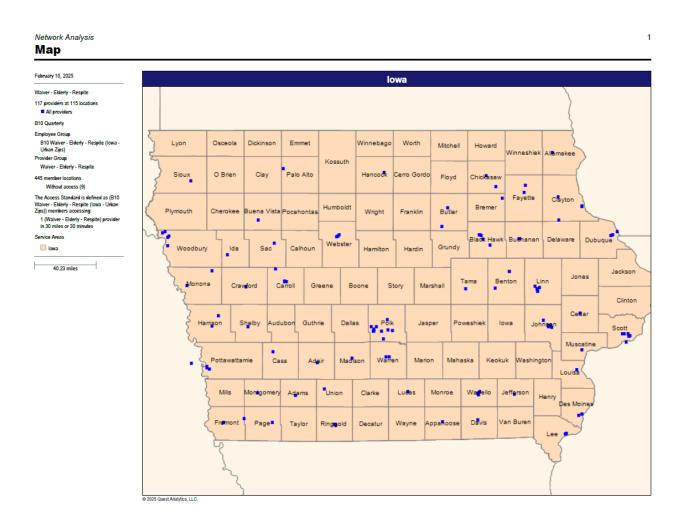




Table 1J Map: Waiver – Health & Disability – Adult Daycare – Urban - 30 minutes or miles: Less than 100% standard

Network Analysis Мар February 10, 2025 lowa Waiver - Health & Disability - Adult Day All providers B10 Quarterly Employee Group B10 Waiver - Health and Disability -Adult Day Care (Iowa - Urban Zips) Osceola Dickinson Emmet Winnebago Worth Lvon Kossuth Provider Group

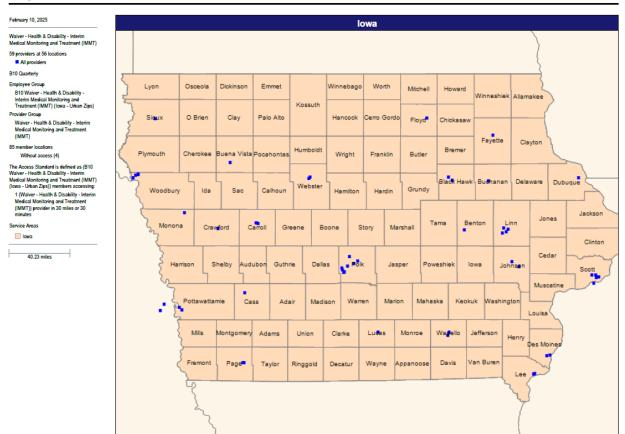
Waiver - Health & Disability - Adult Day
Care Cerro Gordo Sioux Palo Alto O Brien Clay Clayton Without access (3) Bremer The Access Standard is defined as (B10 Waiver - Health and Disability - Adult Day Care (lowa - Urban Zips)) members accessing: Wright 1 (Waiver - Health & Disability - Adult Day Care) provider in 30 miles or 30 minutes Delaware lda Hamilton Hardin Service Areas lowa Benton Greene Boone Story Marshall 40.23 miles Clinton Shelby Guthrie Poweshiek Jasper Johnson Muscatine Warren Louisa Union Des Moin Page Wayne Appanoose Davis Van Burer



### Table 1K Map: Waiver – Health & Disability – IMMT – Urban - 30 minutes or miles: Less than 100% standard

Network Analysis

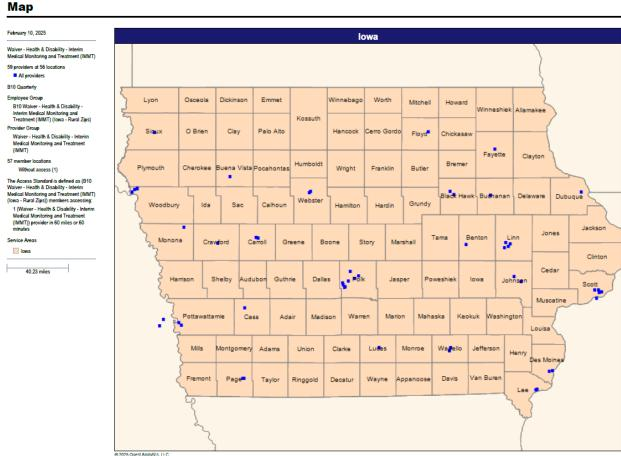
#### Мар





### Table 1L Map: Waiver – Health & Disability – IMMT – Rural - 60 minutes or miles: Less than 100% standard

Network Analysis





### Table 1M Map: Waiver – Health & Disability – Respite – Urban - 30 minutes or miles: Less than 100% standard

Network Analysis Map lowa Waiver - Health & Disability - Respite 121 providers at 118 locations All providers B10 Quarterly Employee Group B10 Waiver - Health and Disability -Respite (Iowa - Urban Zips) Lyon Osceola Dickinson Emmet Winnebago Worth Provider Group Waiver - Health & Disability - Respite Kossuth Cerro Gordo Sioux O Brien Clay Floyd Without access (2) The Access Standard is defined as (B10 Waiver - Health and Disability - Respite (lowa - Urban Zips)) members accessing: Clayton Humboldt Bremer Butler Plymouth Wright Franklin Dubuque Buthanan Delaware Service Areas Grundy Hamilton lowa 40.23 miles Tama Benton Greene Story Marshall Clinton Johnson Poweshiek Jasper Scott Muscatine Pottawattamie Warren Marion Mahaska Louisa Union Mills Monroe Jefferson Davis Page\* Wayne Appahoose Ringgold



### Table 1N Map: Waiver – Intellectual Disability – Prevocational Services – Urban - 30 minutes or miles: Less than 100% standard

Network Analysis Мар February 10, 2025 lowa Waiver - ID - Prevocational Service 44 providers at 44 locations B10 Quarterly Employee Group B10 Waiver - ID - Prevocational Service (Iowa - Urban Zips) Provider Group Waiver - ID - Prevocational Service Osceola Emmet Winnebago Worth Mitchell Howard Winneshiek Allamakee Cerro Gordo Sioux O Brien Clay Palo Alto Floyd\* Chickasaw 1,107 member locations The Access Standard is defined as (B10
Waiver - ID - Prevocational Service (Iowa
- Urban Zips)) members accessing:
1 (Waiver - ID - Prevocational Service)
provider in 30 miles or 30 minutes Fayette Wright Service Areas Sac Webster lowa Grundy Woodbury lda Calhoun Hamilton 40.23 miles Jones Monona lows Shelby Gu**m**rie Jasper Audubon Dallas Poweshiek Muscatine Warren Cass Adair Madison Louisa Union Wapello Montgomery Adams Clafke Des Moine Ringgold Davis Van Buren



## Table 10 Map: Waiver – Intellectual Disability – Prevocational Services – Rural - 60 minutes or miles: Less than 100% standard

Network Analysis Map February 10, 2025 lowa Waiver - ID - Prevocational Service 44 providers at 44 locations All providers B10 Quarterly Employee Group B10 Waiver - ID - Prevocational Service (lowa - Rural Zips) Provider Group Waiver - ID - Prevocational Service Lyon Emmet Osceola Dickinson Winnebago Worth Allamakee Kossuth Cerro Gordo Sioux O Brien Clay Palo Alto Hancock Floyd\* 727 member locations Without access (4) The Access Standard is defined as (B10 Waiver - ID - Prevocational Service (lowa - Rural Zips)) members accessing:

1 (Waiver - ID - Prevocational Service) provider in 60 miles or 60 minutes Clayton Humboldt Buena Vista Pocahonta Wright Butler Service Areas Black Hawk Buchanan Delaware Dubuque lowa Calhoun Hamilton Hardin 40.23 miles Benton Greene Boone Story Marshall lows Shelby Poweshiek Johnson Muscatine Mahaska Pottawattamie Warren Marion Union Monree Wagello Page Wayne Appanoose Davis Ringgold

@ 2025 Quest Analytics, LLC



Table 1P Map: Waiver – Intellectual Disability – Supported Employment – Urban - 30 minutes or miles: Less than 100% standard

Network Analysis Мар February 10, 2025 Waiver - ID - Supported Employment 69 providers at 69 locations

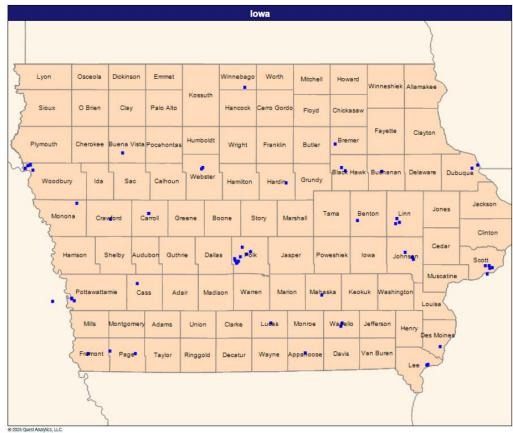
All providers B10 Quarterly Employee Group
B10 Waiver - ID - Supported
Employment (lowa - Urban Zips)
Provider Group
Waiver - ID - Supported Employment Lyon Dickinson Emmet Winnebago Worth Mitchell Howard Winneshiek Allamakee Kossuth O Brien 1,330 member locations Without access (12) Floyd\* Chickasaw The Access Standard is defined as (B10 Waiver - ID - Supported Employment (Iowa - Urban Zips)) members accessing: Clayton Bremer Buena Vista Pocahontas Franklin Wright Butler 1 (Waiver - ID - Supported Employment) provider in 30 miles or 30 minutes Dubuque Black Hawk Buchanan Delaware Service Areas Grundy lowa 40.23 miles Jackson Greene Boone Story Marshall Clinton Johnsen Scott Muscatine Pottawattamie Warren Marion Mahaska Louisa Wagello Davis Van Buren Fremont Page Appañoose



### Table 1Q Map: Waiver – Intellectual Disability – IMMT – Urban - 30 minutes or miles: Less than 100% standard

Network Analysis







### Table 1R Map: Waiver – Intellectual Disability – Respite – Urban - 30 minutes or miles: Less than 100% standard

Network Analysis Мар February 10, 2025 Waiver - ID - Respite 142 providers at 137 locations B10 Waiver - ID - Respite (Iowa -Urban Zips) Lyon Osceola Dickinson Emmet Winnebago Worth Mitchell Howard Winneshiek Allamakee Provider Group Waiver - ID - Respite Cerro Gordo Sioux O Brien Clay Palo Alto Hancock Floyd Chickasaw 1.356 member locations The Access Standard is defined as (B10 Waiver - ID - Respite (Iowa - Urban Zips)) members accessing: 1 (Waiver - ID - Respite) provider in 30 miles or 30 minutes Clayton Dubuque D**e**laware Webster Sac Woodbury Calhoun lda Hamilton Hardin 40.23 miles Jones Ling Benton Carroll Marshall Greene Boone Story Cedar Johnson Shelby Poweshiek Jasper Muscatine Pottawattamie Madison Warren Marion Mahaska Keokuk Louisa Union Mills Monroe Wagello Page\* Wayne Appañoose Taylor Decatur Ringgold Lee

© 2025 Quest Analytics, LLC.



Table 1S Map: Waiver – Intellectual Disability – Transportation – Urban - 30 minutes or miles: Less than 100% standard

Network Analysis Мар February 10, 2025 Waiver - ID - Transportation 93 providers at 108 locations B10 Quarterly Employee Group B10 Waiver - ID - Transportation (Iowa - Urban Zips) Provider Group Waiver - ID - Transportation Dickinson Winnebago Worth Howard \* Mitchell Winneshiek Allamakee Kossuth Sioux O Brien 1,144 member locations Without access (7) Floyd Chickasaw The Access Standard is defined as (B10 Waiver - ID - Transportation (Iowa - Urban Zips)) members accessing: Clayton Humboldt Buena Vista Pocahontas Wright Franklin Butler 1 (Waiver - ID - Transportation) provider in 30 miles or 30 minutes Service Areas Webster lowa Grundy Woodbury Calhoun Ida 40.23 miles Jackson Monona Greene Story Marshall Clinton Shelby Guthrie Muscatine Pottawattamie Marion Mahaska Keokuk Madison Warren Cass Adair Louisa Union • Mills Montgomery Adams Monree Wapello Jefferson Clarke Lucas Henry Des Moin Ringgold Van Buren Lee 



### Table 1T Map: Waiver – Habilitation – Day Habilitation – Urban - 30 minutes or miles: Less than 100% standard

Network Analysis
Map







### Table 1U Map: Waiver – Habilitation – Prevocational Services – Urban - 30 minutes or miles: Less than 100% standard

Network Analysis Мар Waiver - Habilitation - Prevocational Services 35 providers at 35 locations

All providers B10 Quarterly Employee Group Lyon Osceola Dickinson Winnebago Worth Mitchell Winneshiek Allamakee Kossuth Floyd Waiver - Habilitation - Prevocational Services 1,131 member locations Fayette Clayton Without access (29) Humboldt Bremer Cherokee Buena Vista Pocahontas Wright The Access Standard is defined as (B10 Waiver - Habilitation - Prevocational Services (lowa - Urban Zips)) members accessing: Franklin Butler Black Hawk Buchanan Delaware Dubuque Grundy Hamilton Service Areas Jackson lowa Tama Benton Carroll Greene Boone Story Marsh #1 40.23 miles Clinton Poweshiek Johnsen Scott Muscatine Pottawattamie Madison Warren Marion Mahaska Keokuk Louisa Union Mills Monree Wapello Jefferson Fremont Davis Page Decatur Wayne Ringgold Appanoose



### Table 1V Map: Waiver – Habilitation – Supported Employment – Urban - 30 minutes or miles: Less than 100% standard

Network Analysis Мар February 10, 2025 lowa Waiver - Habilitation - Supported Employment All providers B10 Quarterly Employee Group B10 Waiver - Habilitation - Suppor Employment (Iowa - Urban Zips) Dickinson Lyon Osceola Emmet Winnebago Worth Kossuth Provider Group Cerro Gordo Sioux O Brien Clay Floyd 1,550 member location Without access (11) Clayton The Access Standard is defined as (B10 Waiver - Habilitation - Supported Employment (Iowa - Urban Zips)) members accessing: Humboldt Bremer Cherokee Wright Franklin (Waiver - Habilitation - Supported Employment) provider in 30 miles or 30 minutes Black Hawk Buchanan Delaware Grundy Service Areas lowa Benton Greene Story Marsh 📶 Boone 40.23 miles Clinton Johnsen Muscatine Madison Warren Marion Mahaska Keokuk Louisa Union Mills Montgomery Adams Clarke Monr<del>5</del>e Wagello Jefferson Des Moin Page Wayne Taylor Ringgold Decatur Appanoose Lee