Network Access Analysis

Dental Wellness Plan

Delta Dental of Iowa

SFY23 Q1

Contents

Report Contents
Access Overview 30 Miles
Access Overview 60 Miles
Access Overview 90 Miles
DWP General Dentist Access Map
DWP Oral Surgeon Access Map
DWP Endodontist Access Map
DWP Periodontist Access Map
DWP Prosthodontist Access Map
DWP Orthodontist Access Map
Access Summary By State
Access Summary By City

Members: DWP Prosthodontist, DWP Members: DWP Orthodontist, DWP Orthodont

Access Overview 30 Miles All Providers

Access Analysis

DWP Network

Member / Provider Groups

DWP Members

DWP All Providers

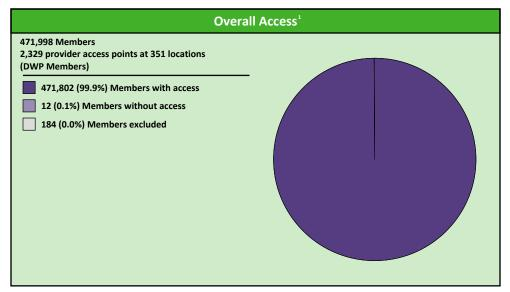
Comparison Graph

Percent of members with access to a choice of providers over miles

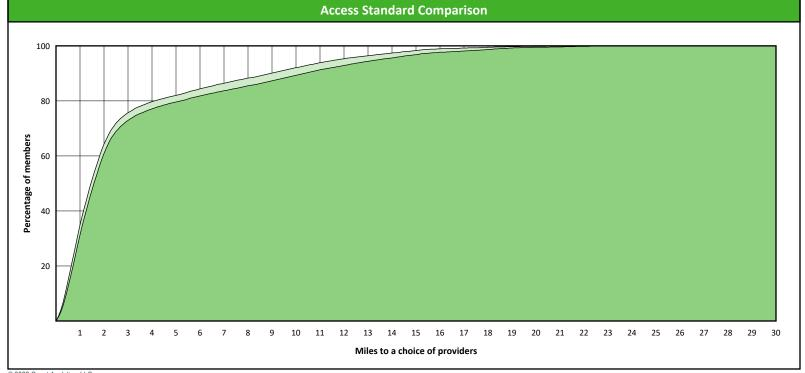
1st closest
2nd closest

¹ The Access Standard is defined as (DWP Members) members accessing:

1 (DWP All Providers) provider in 30 miles and 30 minutes



Distances/Times	
	Average
Distance/Time to 1st closest provider	3.0 miles 3.4 mins
Distance/Time to 2nd closest provider	3.4 miles 3.9 mins



Access Overview 30 Miles General Dentist

Access Analysis DWP Network Member / Provider Groups

DWP Members DWP General Dentist

Comparison Graph

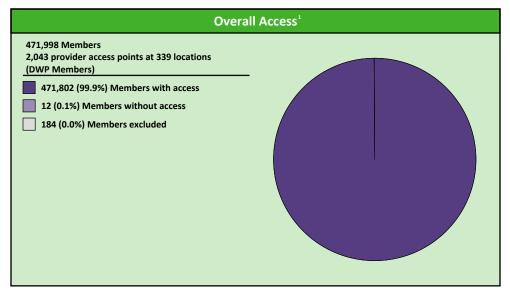
November 9, 2022

Percent of members with access to a choice of providers over miles

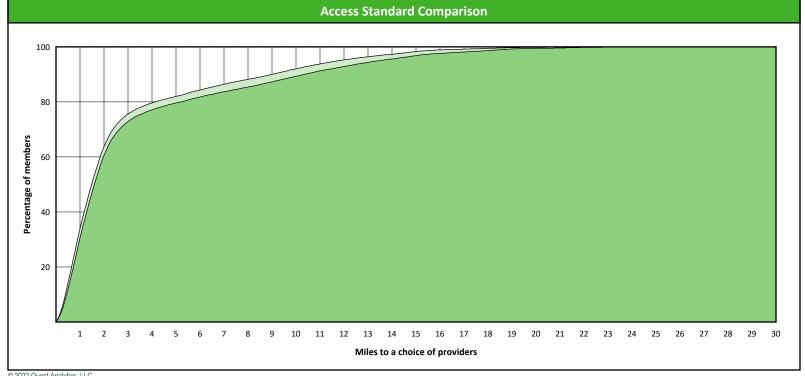
☐ 1st closest 2nd closest

¹ The Access Standard is defined as (DWP Members) members accessing:

1 (DWP General Dentist) provider in 30 miles and 30 minutes



Distances/Times	
	Average
Distance/Time to 1st closest provider	3.0 miles 3.4 mins
Distance/Time to 2nd closest provider	3.4 miles 3.9 mins



Access Overview 30 Miles Oral Surgeon

November 9, 2022 **Access Analysis DWP Network** Member / Provider Groups **DWP Members DWP Oral Surgeon**

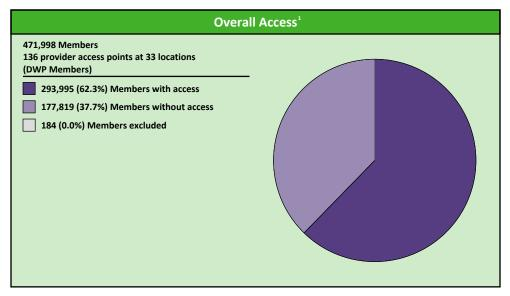
Comparison Graph

Percent of members with access to a choice of providers over miles

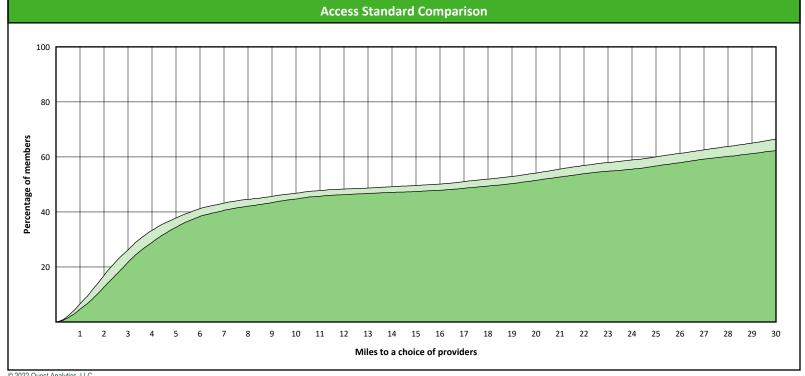
1st closest 2nd closest

¹ The Access Standard is defined as (DWP Members) members accessing:

1 (DWP Oral Surgeon) provider in 30 miles and 30 minutes



Distances/Times	
	Average
Distance/Time to 1st closest provider	21.2 miles 24.4 mins
Distance/Time to 2nd closest provider	24.7 miles 29.4 mins



Access Overview 30 Miles Endodontist

November 9, 2022 Access Analysis DWP Network Member / Provider Groups **DWP Members DWP Endodontist**

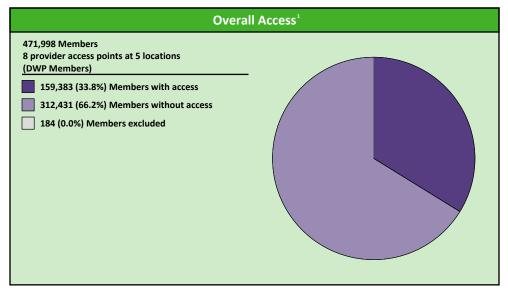
Comparison Graph

Percent of members with access to a choice of providers over miles

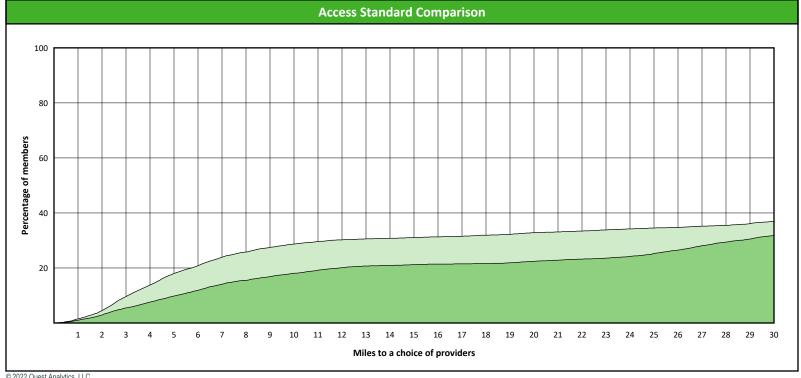
1st closest 2nd closest

¹ The Access Standard is defined as (DWP Members) members accessing:

1 (DWP Endodontist) provider in 30 miles and 30 minutes



Distances/Times	
	Average
Distance/Time to 1st closest provider	46.7 miles 62.2 mins
Distance/Time to 2nd closest provider	60.5 miles 83.1 mins



Access Overview 30 Miles Orthodontist

November 9, 2022 Access Analysis DWP Network

Member / Provider Groups

DWP Members

DWP Orthodontist

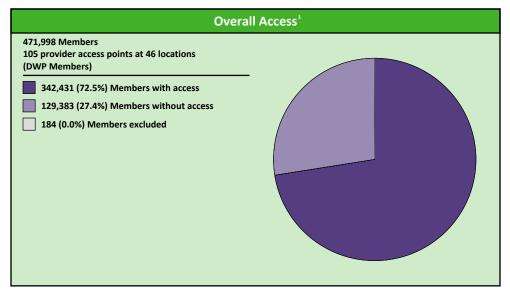
Comparison Graph

Percent of members with access to a choice of providers over miles

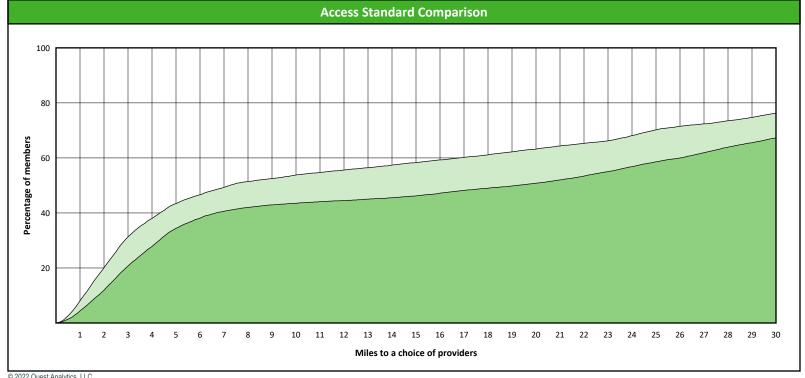
1st closest 2nd closest

¹ The Access Standard is defined as (DWP Members) members accessing:

1 (DWP Orthodontist) provider in 30 miles and 30 minutes



Distances/Times	
	Average
Distance/Time to 1st closest provider	17.4 miles 19.5 mins
Distance/Time to 2nd closest provider	22.2 miles 25.3 mins



Access Overview 30 Miles Periodontist

Access Analysis
DWP Network

Member / Provider Groups
DWP Members
DWP Periodontist

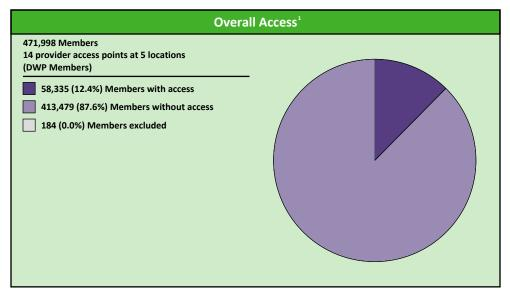
Comparison Graph

Percent of members with access to a choice of providers over miles

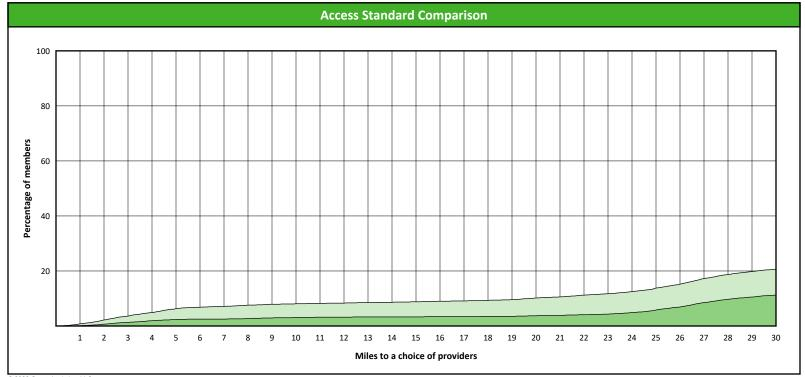
1st closest
2nd closest

¹ The Access Standard is defined as (DWP Members) members accessing:


1 (DWP Periodontist) provider in 30 miles and 30 minutes



Distances/Times	
	Average
Distance/Time to 1st closest provider	57.8 miles 74.4 mins
Distance/Time to 2nd closest provider	68.0 miles 87.4 mins



Access Overview 30 Miles Prosthodontist

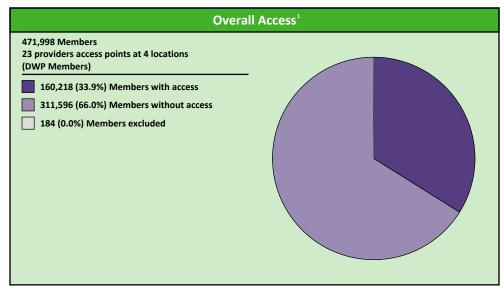


Comparison Graph

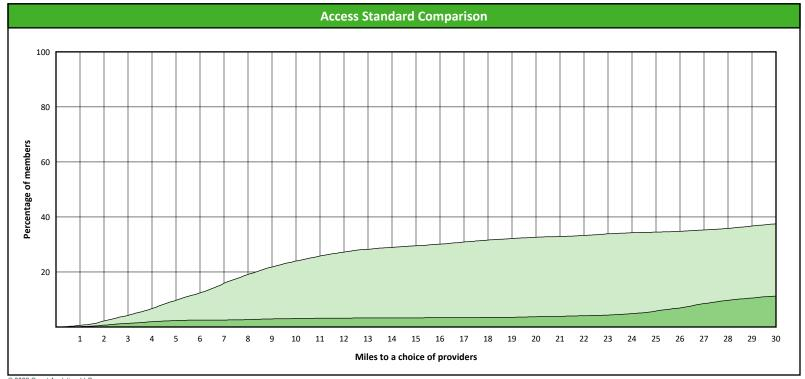
Percent of members with access to a choice of providers over miles

1st closest
2nd closest

1 (DWP Prosthodontist) provider in 30 miles and 30 minutes



Distances/Times	
	Average
Distance/Time to 1st closest provider	47.1 miles 62.3 mins
Distance/Time to 2nd closest provider	88.0 miles 118.4 mins



¹ The Access Standard is defined as (DWP Members) members accessing:

Access Overview 60 Miles All Providers

Access Analysis

DWP Network

Member / Provider Groups

DWP Members

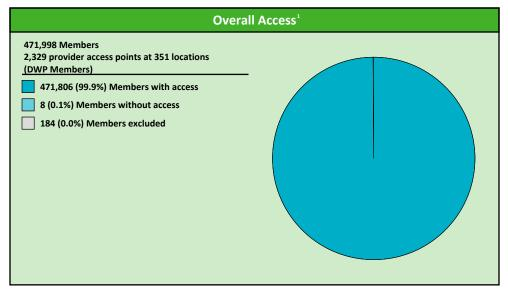
DWP All Providers

Comparison Graph

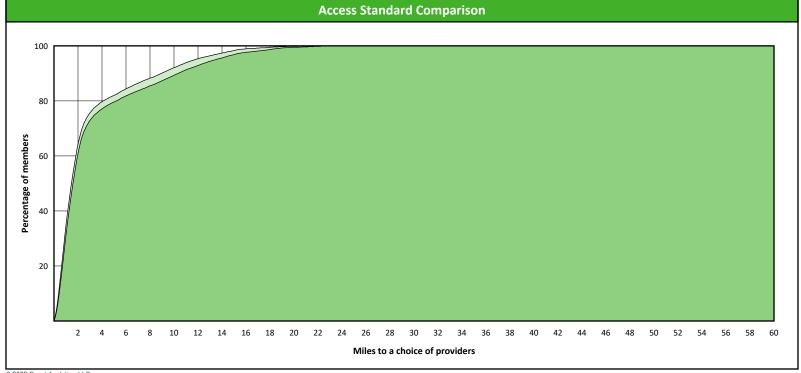
Percent of members with access to a choice of providers over miles

1st closest
2nd closest

1 (DWP All Providers) provider in 60 miles and 60 minutes



Distances/Times	
	Average
Distance/Time to 1st closest provider	3.0 miles 3.4 mins
Distance/Time to 2nd closest provider	3.4 miles 3.9 mins



¹ The Access Standard is defined as (DWP Members) members accessing:

Access Overview 60 Miles General Dentist

November 9, 2022

Access Analysis

DWP Network

Member / Provider Groups

DWP Members

DWP General Dentist

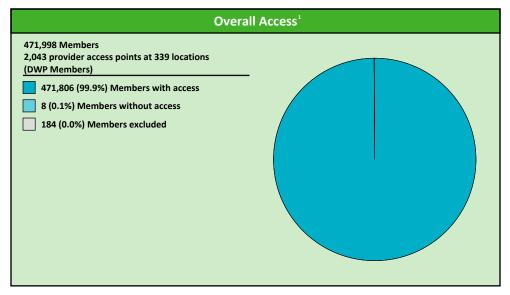
Comparison Graph

Percent of members with access to a choice of providers over miles

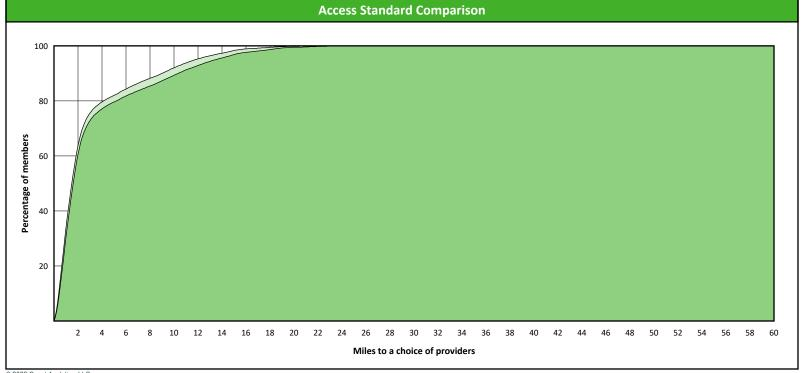
1st closest
2nd closest

¹ The Access Standard is defined as (DWP Members) members accessing:

1 (DWP General Dentist) provider in 60 miles and 60 minutes



Distances/Times	
	Average
Distance/Time to 1st closest provider	3.0 miles 3.4 mins
Distance/Time to 2nd closest provider	3.4 miles 3.9 mins



Access Overview 60 Miles Oral Surgeon

Access Analysis
DWP Network

Member / Provider Groups
DWP Members

DWP Oral Surgeon


Comparison Graph

Percent of members with access to a choice of providers over miles

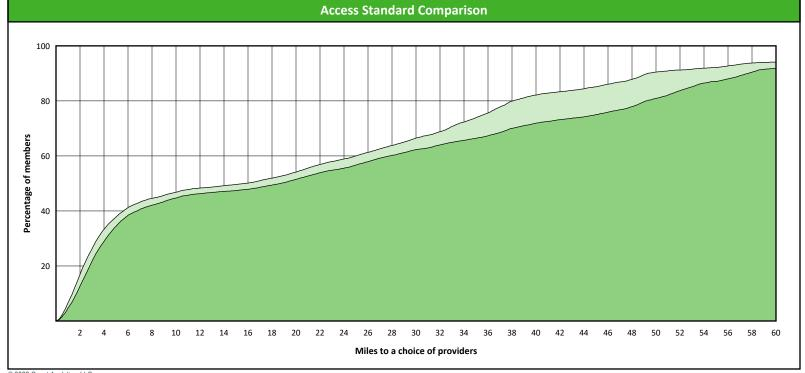
1st closest
2nd closest

¹ The Access Standard is defined as (DWP Members) members accessing:

1 (DWP Oral Surgeon) provider in 60 miles and 60 minutes



Distances/Times	
	Average
Distance/Time to 1st closest provider	21.2 miles 24.4 mins
Distance/Time to 2nd closest provider	24.7 miles 29.4 mins



Access Overview 60 Miles Endodontist

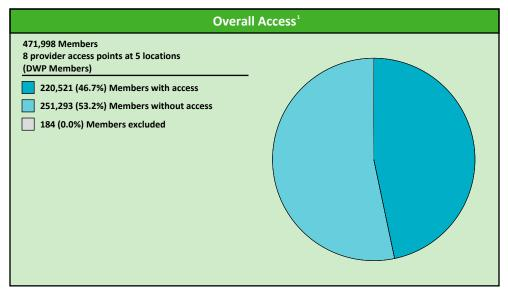
November 9, 2022 **Access Analysis** DWP Network Member / Provider Groups **DWP Members DWP Endodontist**

Comparison Graph Percent of members with access to a choice of providers over miles

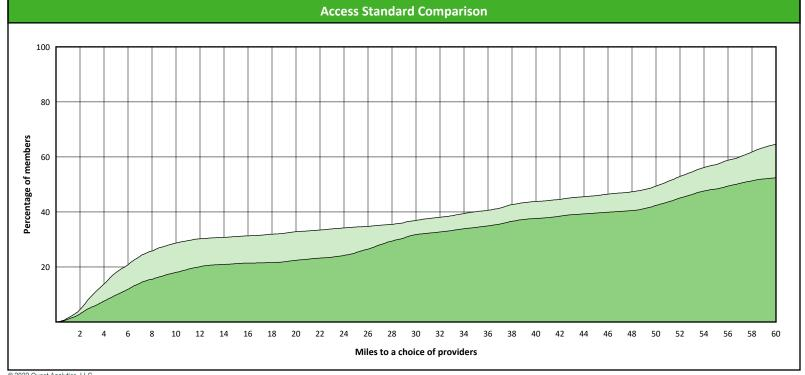
1st closest 2nd closest

¹ The Access Standard is defined as (DWP Members) members accessing:

1 (DWP Endodontist) provider in 60 miles and 60 minutes



Distances/Times	
	Average
Distance/Time to 1st closest provider	46.7 miles 62.2 mins
Distance/Time to 2nd closest provider	60.5 miles 83.1 mins



Access Overview 60 Miles Orthodontist

November 9, 2022 **Access Analysis** DWP Network Member / Provider Groups **DWP Members**

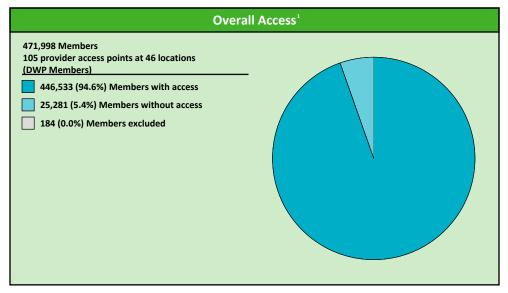
DWP Orthodontist

Comparison Graph

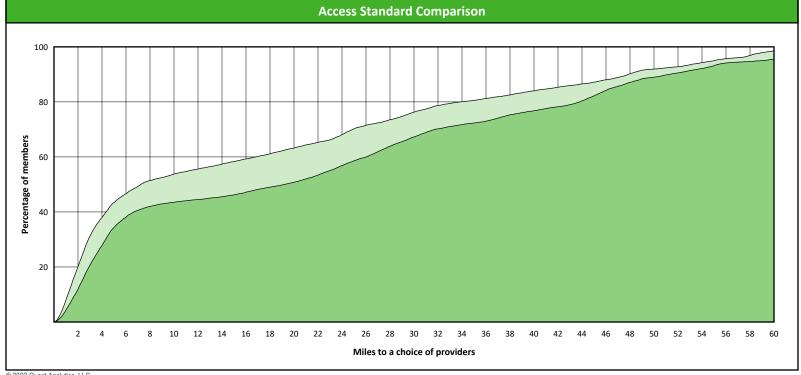
Percent of members with access to a choice of providers over miles

1st closest 2nd closest

1 (DWP Orthodontist) provider in 60 miles and 60 minutes



Distances/Times							
	Average						
Distance/Time to 1st closest provider	17.4 miles 19.5 mins						
Distance/Time to 2nd closest provider	22.2 miles 25.3 mins						



¹ The Access Standard is defined as (DWP Members) members accessing:

Access Overview 60 Miles Periodontist

November 9, 2022 Access Analysis DWP Network Member / Provider Groups **DWP Members DWP Periodontist**

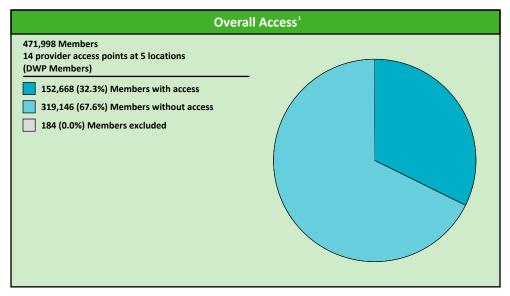
Comparison Graph

Percent of members with access to a choice of providers over miles

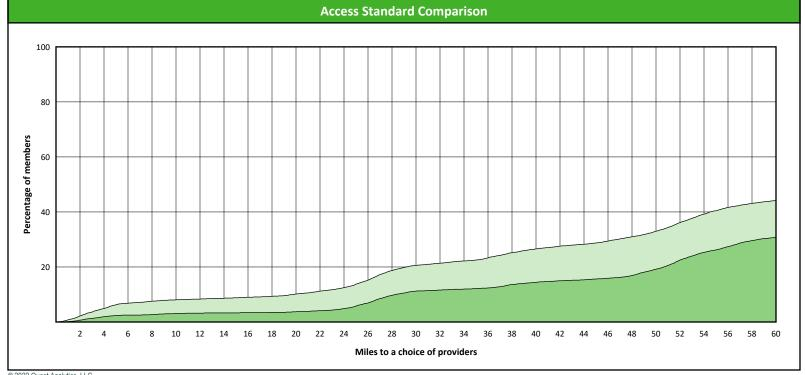
1st closest 2nd closest

¹ The Access Standard is defined as (DWP Members) members accessing:


1 (DWP Periodontist) provider in 60 miles and 60 minutes



Distances/Times								
Average								
Distance/Time to 1st closest provider	57.8 miles 74.4 mins							
Distance/Time to 2nd closest provider	68.0 miles 87.4 mins							



Access Overview 60 Miles Prosthodontist




Comparison Graph

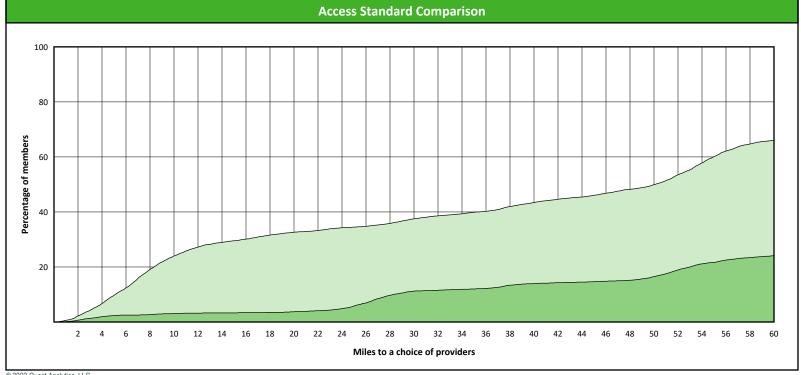
Percent of members with access to a choice of providers over miles

1st closest 2nd closest

1 (DWP Prosthodontist) provider in 60 miles and 60 minutes



Distances/Times							
	Average						
Distance/Time to 1st closest provider	47.1 miles 62.3 mins						
Distance/Time to 2nd closest provider	88.0 miles 118.4 mins						



¹ The Access Standard is defined as (DWP Members) members accessing:

Access Overview 90 Miles All Providers

Access Analysis

DWP Network

Member / Provider Groups

DWP Members

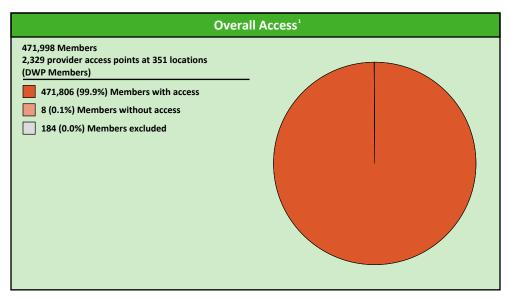
DWP All Providers

Comparison Graph

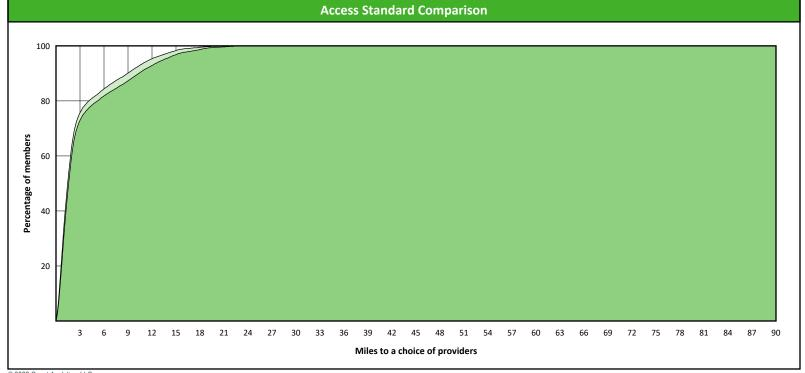
Percent of members with access to a choice of providers over miles

1st closest
2nd closest

1 (DWP All Providers) provider in 90 miles and 90 minutes



Distances/Times							
	Average						
Distance/Time to 1st closest provider	3.0 miles 3.4 mins						
Distance/Time to 2nd closest provider	3.4 miles 3.9 mins						



¹ The Access Standard is defined as (DWP Members) members accessing:

Access Overview 90 Miles General Dentist

Access Analysis

DWP Network

Member / Provider Groups

DWP Members

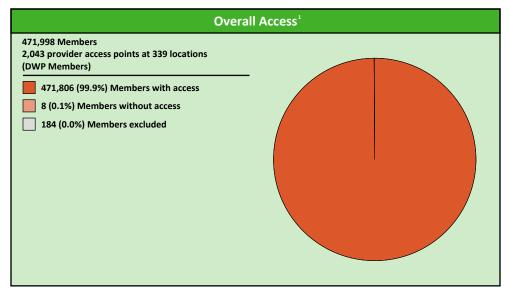
DWP General Dentist

Comparison Graph

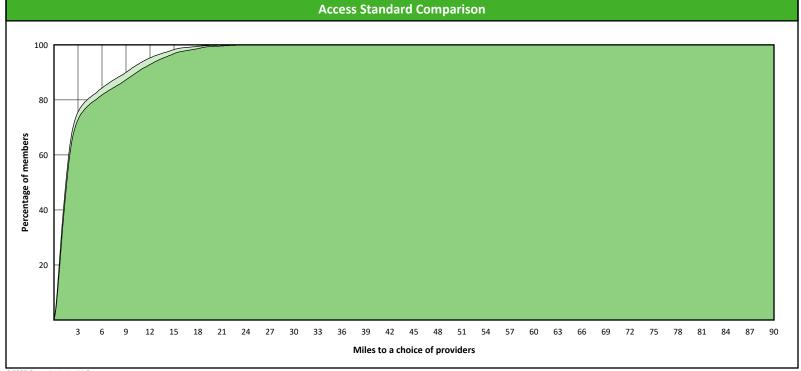
Percent of members with access to a choice of providers over miles

1st closest
2nd closest

1 (DWP General Dentist) provider in 90 miles and 90 minutes



Distances/Times								
	Average							
Distance/Time to 1st closest provider	3.0 miles 3.4 mins							
Distance/Time to 2nd closest provider	3.4 miles 3.9 mins							



¹ The Access Standard is defined as (DWP Members) members accessing:

Access Overview 90 Miles Oral Surgeon

November 9, 2022 **Access Analysis DWP Network** Member / Provider Groups **DWP Members DWP Oral Surgeon**

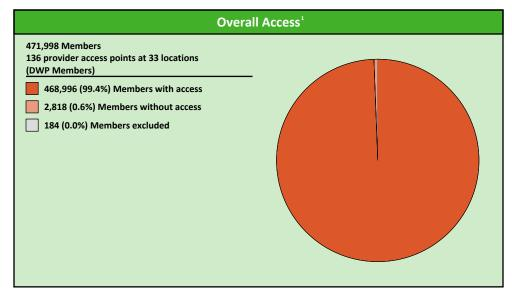
Comparison Graph

Percent of members with access to a choice of providers over miles

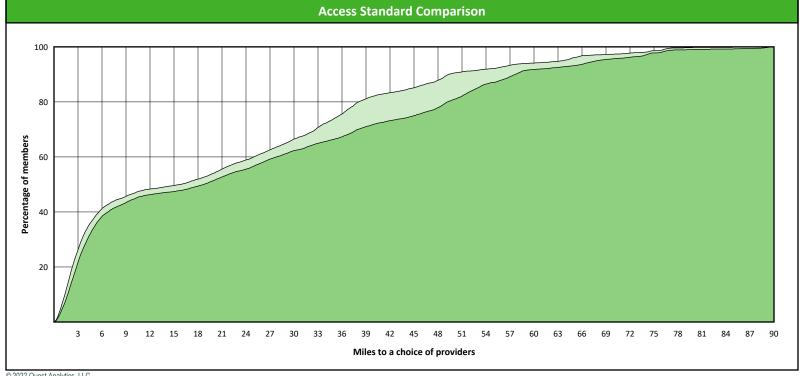
☐ 1st closest 2nd closest

¹ The Access Standard is defined as (DWP Members) members accessing:

1 (DWP Oral Surgeon) provider in 90 miles and 90 minutes



Distances/Times							
	Average						
Distance/Time to 1st closest provider	21.2 miles 24.4 mins						
Distance/Time to 2nd closest provider	24.7 miles 29.4 mins						



Access Overview 90 Miles Endodontist

November 9, 2022 Access Analysis DWP Network Member / Provider Groups **DWP Members DWP Endodontist**

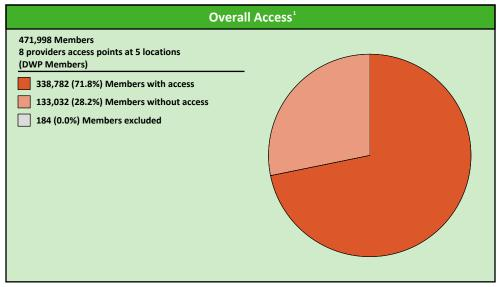
Comparison Graph

Percent of members with access to a choice of providers over miles

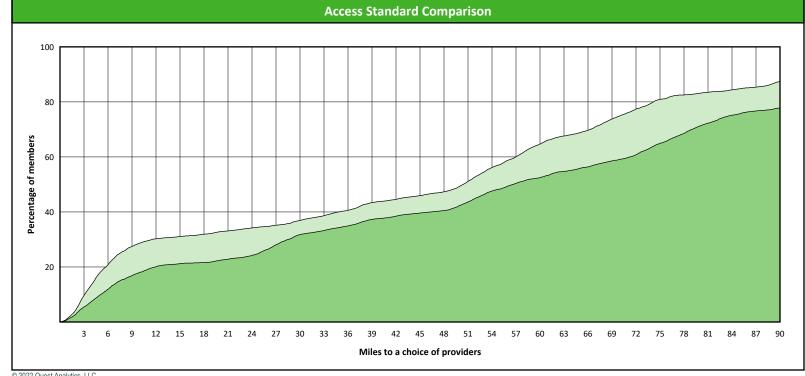
1st closest 2nd closest

¹ The Access Standard is defined as (DWP Members) members accessing:

1 (DWP Endodontist) provider in 90 miles and 90 minutes



D	Distances/Times								
	Average								
Distance/Time to 1st closest provider	46.7 miles 62.2 mins								
Distance/Time to 2nd closest provider	60.5 miles 83.1 mins								



Access Overview 90 Miles Orthodontist

November 9, 2022 **Access Analysis** DWP Network

Member / Provider Groups

DWP Members

DWP Orthodontist

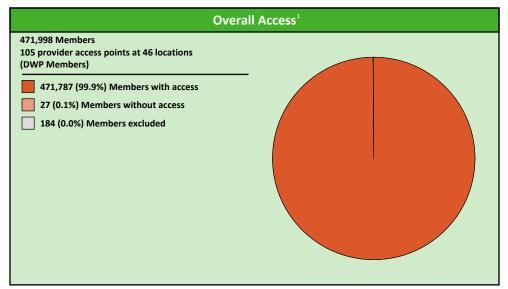
Comparison Graph

Percent of members with access to a choice of providers over miles

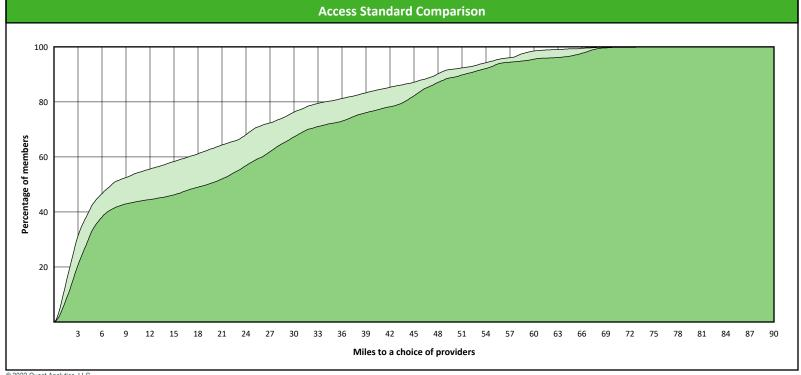
☐ 1st closest 2nd closest

¹ The Access Standard is defined as (DWP Members) members accessing:

1 (DWP Orthodontist) provider in 90 miles and 90 minutes



Distances/Times							
	Average						
Distance/Time to 1st closest provider	17.4 miles 19.5 mins						
Distance/Time to 2nd closest provider	22.2 miles 25.3 mins						



Access Overview 90 Miles Periodontist

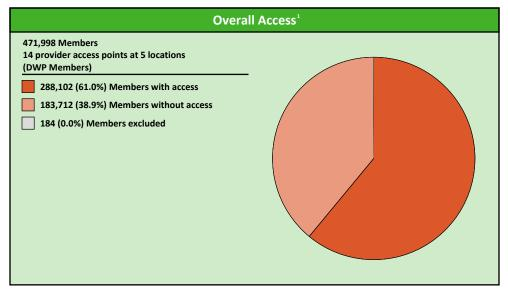
November 9, 2022 Access Analysis DWP Network Member / Provider Groups **DWP Members DWP Periodontist**

Comparison Graph

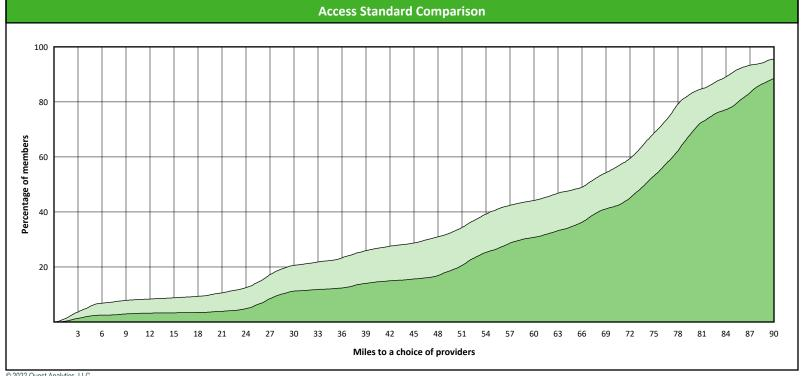
Percent of members with access to a choice of providers over miles

1st closest 2nd closest

1 (DWP Periodontist) provider in 90 miles and 90 minutes



Distances/Times							
	Average						
Distance/Time to 1st closest provider	57.8 miles 74.4 mins						
Distance/Time to 2nd closest provider	68.0 miles 87.4 mins						



¹ The Access Standard is defined as (DWP Members) members accessing:

Access Overview 90 Miles Prosthodontist

November 9, 2022 **Access Analysis** DWP Network Member / Provider Groups **DWP Members DWP Prosthodontist**

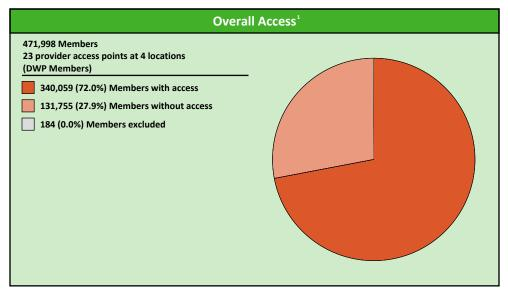
Comparison Graph

Percent of members with access to a choice of providers over miles

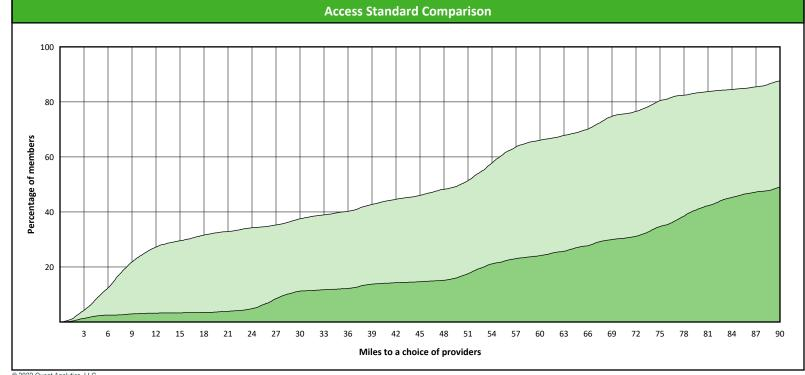
1st closest 2nd closest

¹ The Access Standard is defined as (DWP Members) members accessing:

1 (DWP Prosthodontist) provider in 90 miles and 90 minutes



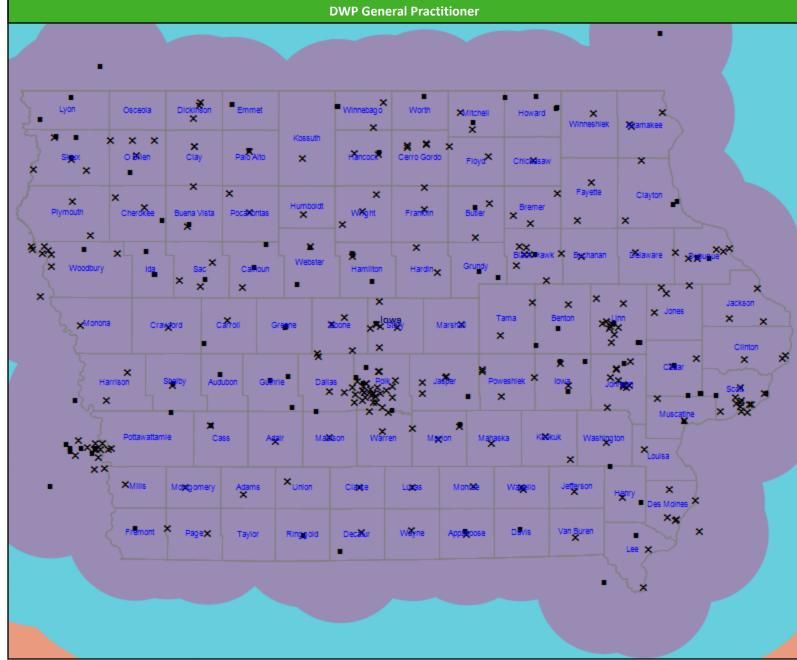
Distances/Times							
	Average						
Distance/Time to 1st closest provider	47.1 miles 62.3 mins						
Distance/Time to 2nd closest provider	88.0 miles 118.4 mins						



DWP General Dentist Access Map

DWP General Dentist
2,043 provider access points at
339 locations
Single providers (93)
Multiple providers (246)
30 mile radius
60 mile radius
90 mile radius

41.42 miles



DWP Oral Surgeon Access Map

November 9, 2022

DWP Oral Surgeon
136 providers access points at 33 locations

Single providers (8)

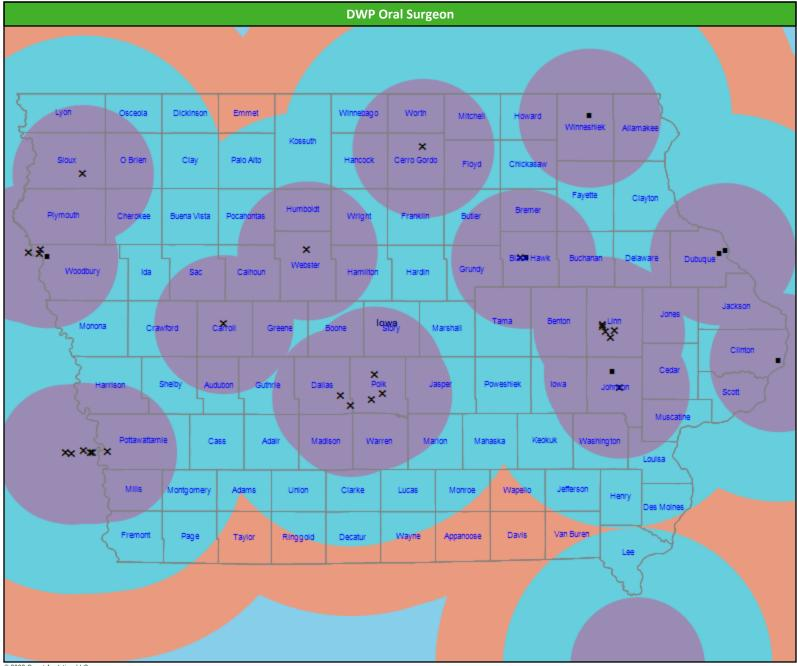
Multiple providers (25)

30 mile radius

60 mile radius

90 mile radius

41.42 miles



DWP Endodontist Access Map

November 9, 2022

DWP Endodontist
8 provider access points
at 5 locations

Single providers (3)

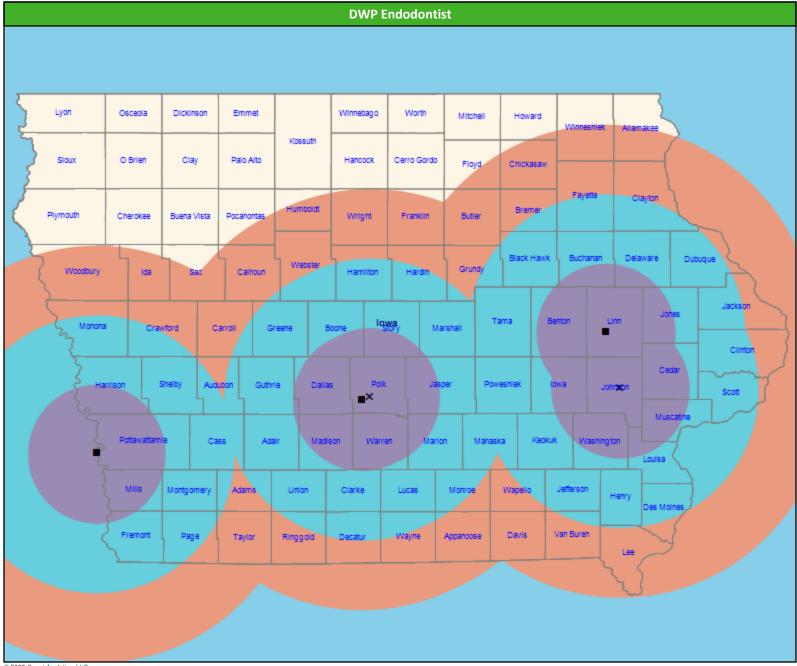
Multiple providers (2)

30 mile radius

60 mile radius

90 mile radius

41.42 miles



DWP Periodontist Access Map

November 9, 2022

DWP Periodontist

14 provider access points at 5 locations

Single providers (4)

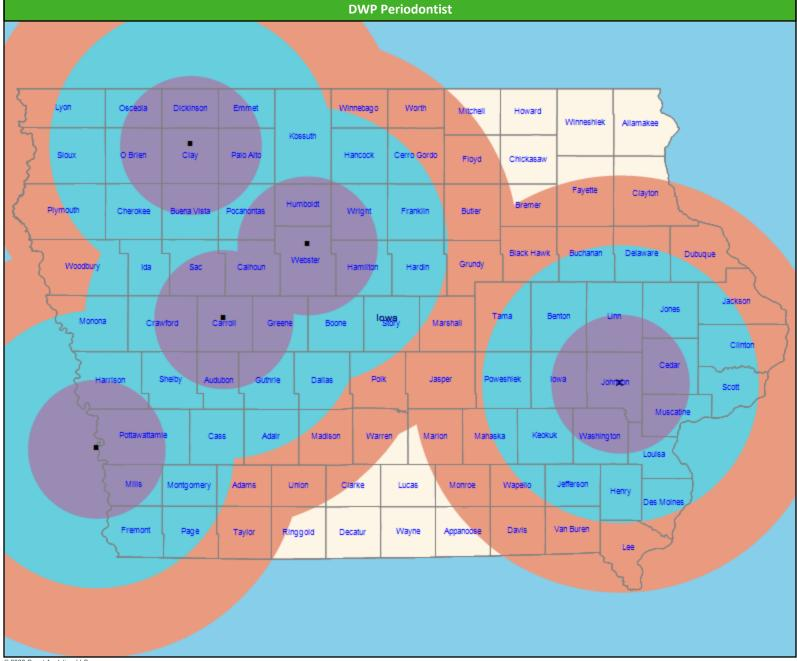
Multiple providers (1)

30 mile radius

60 mile radius

90 mile radius

41.42 miles



DWP Prosthodontist Access Map

DWP Prosthodontist
23 provider access points
at 4 locations

Single providers (3)

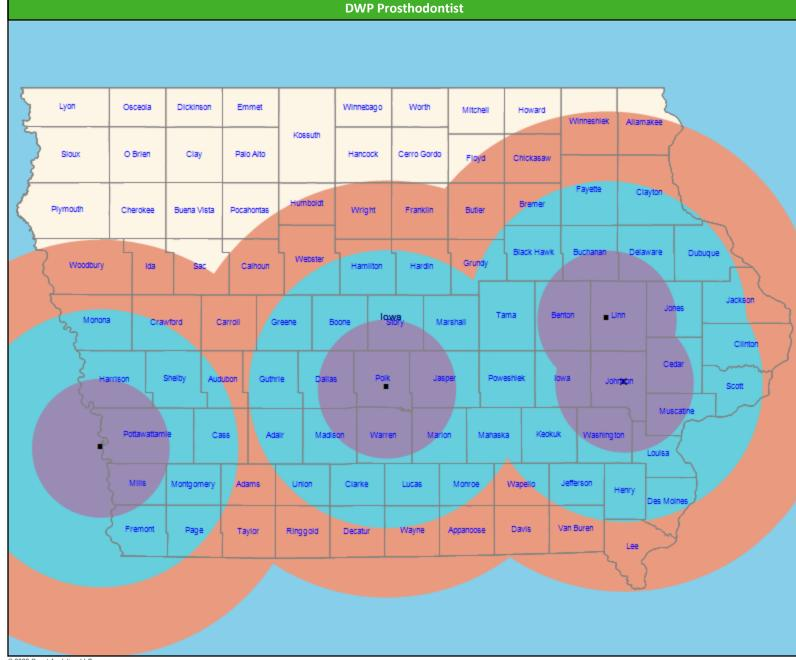
Multiple providers (1)

30 mile radius

60 mile radius

90 mile radius

41.42 miles



DWP Orthodontist Access Map

November 9, 2022

DWP Orthodontist
105 provider access points
at 46 locations

Single providers (24)

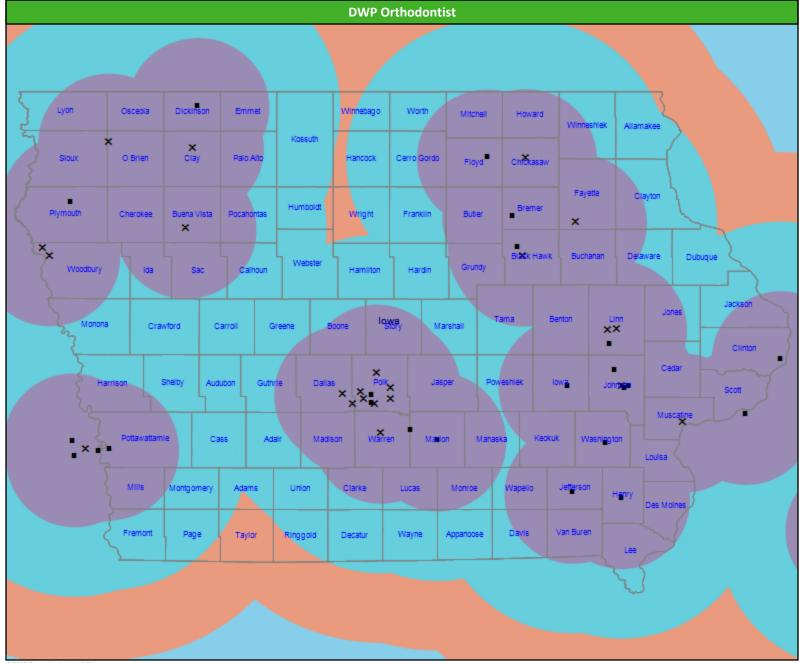
Multiple providers (22)

30 mile radius

60 mile radius

90 mile radius

41.42 miles



Access Summary By State

November 9, 2022

Access Analysis

DWP Network

Member Group

DWP Members

Provider Group

DWP All Providers

DWP General Dentist

DWP Oral Surgeon DWP Endodontist

DWP Orthodontist

DWP Periodontist

DWP Prosthodontist

¹ Provider counts represent:

#: Provider access points

P: Unique provider access points

L: Unique provider locations

^{**} These records have been excluded from the analysis because of invalid zip codes.

					All N	/lembers							
Member		Pro	vider	With Access		Without A	ccess	Counts ¹		Average	Distance	Average Time	
Group	#	Group	Standard	#	%	#	%	#	P	L	1	2	1
DWP Members	471,814	DWP All Provi	1 in 30 miles an	471,802	99.9	12	0.1	2,329	2,329	351	3.0	3.4	3.4
		DWP General	1 in 30 miles an	471,802	99.9	12	0.1	2,043	2,043	339	3.0	3.4	3.4
		DWP General	1 in 60 miles an	471,806	99.9	8	0.1	2,043	2,043	339	3.0	3.4	3.4
		DWP General	1 in 90 miles an	471,806	99.9	8	0.1	2,043	2,043	339	3.0	3.4	3.4
		DWP Oral Sur	1 in 30 miles an	293,995	62.3	177,819	37.7	136	136	33	21.2	24.7	24.4
		DWP Oral Sur	1 in 60 miles an	430,739	91.3	41,075	8.7	136	136	33	21.2	24.7	24.4
		DWP Oral Sur	1 in 90 miles an	468,996	99.4	2,818	0.6	136	136	33	21.2	24.7	24.4
		DWP Endodo	1 in 30 miles an	159,383	33.8	312,431	66.2	8	8	5	46.7	60.5	62.2
		DWP Endodo	1 in 60 miles an	220,521	46.7	251,293	53.3	8	8	5	46.7	60.5	62.2
		DWP Endodo	1 in 90 miles an	338,782	71.8	133,032	28.2	8	8	5	46.7	60.5	62.2
		DWP Orthod	1 in 30 miles an	342,431	72.6	129,383	27.4	105	105	46	17.4	22.2	19.5
		DWP Orthod	1 in 60 miles an	446,533	94.6	25,281	5.4	105	105	46	17.4	22.2	19.5
		DWP Orthod	1 in 90 miles an	471,787	99.9	27	0.1	105	105	46	17.4	22.2	19.5
		DWP Periodo	1 in 30 miles an	58,335	12.4	413,479	87.6	14	14	5	57.8	68.0	74.4
		DWP Periodo	1 in 60 miles an	152,668	32.4	319,146	67.6	14	14	5	57.8	68.0	74.4
		DWP Periodo	1 in 90 miles an	288,102	61.1	183,712	38.9	14	14	5	57.8	68.0	74.4
		DWP Prostho	1 in 30 miles an	160,218	34.0	311,596	66.0	23	23	4	47.1	88.0	62.3
		DWP Prostho	1 in 60 miles an	224,994	47.7	246,820	52.3	23	23	4	47.1	88.0	62.3
		DWP Prostho	1 in 90 miles an	340,059	72.1	131,755	27.9	23	23	4	47.1	88.0	62.3

			Key Geographic Areas								
State	Member	P	rovider	With Access		Without Access		Average Distance		Average Time	
Name	#	Group	Standard	# %		# %		1 2		1	
Iowa	471,787	DWP All Providers	1 in 30 miles and 30 mins	471,787	100.0	0	0.0	3.0	3.4	3.4	
		DWP General Dentist	1 in 30 miles and 30 mins	471,787	100.0	0	0.0	3.0	3.4	3.4	
		DWP General Dentist	1 in 60 miles and 60 mins	471,787	100.0	0	0.0	3.0	3.4	3.4	
		DWP General Dentist	1 in 90 miles and 90 mins	471,787	100.0	0	0.0	3.0	3.4	3.4	
		DWP Oral Surgeon	1 in 30 miles and 30 mins	293,990	62.3	177,797	37.7	21.2	24.7	24.4	
		DWP Oral Surgeon	1 in 60 miles and 60 mins	430,724	91.3	41,063	8.7	21.2	24.7	24.4	
		DWP Oral Surgeon	1 in 90 miles and 90 mins	468,977	99.4	2,810	0.6	21.2	24.7	24.4	
		DWP Endodontist	1 in 30 miles and 30 mins	159,381	33.8	312,406	66.2	46.6	60.5	62.1	
		DWP Endodontist	1 in 60 miles and 60 mins	220,519	46.7	251,268	53.3	46.6	60.5	62.1	
		DWP Endodontist	1 in 90 miles and 90 mins	338,780	71.8	133,007	28.2	46.6	60.5	62.1	
		DWP Orthodontist	1 in 30 miles and 30 mins	342,427	72.6	129,360	27.4	17.3	22.2	19.5	
		DWP Orthodontist	1 in 60 miles and 60 mins	446,521	94.6	25,266	5.4	17.3	22.2	19.5	
		DWP Orthodontist	1 in 90 miles and 90 mins	471,768	99.9	19	0.1	17.3	22.2	19.5	
		DWP Periodontist	1 in 30 miles and 30 mins	58,333	12.4	413,454	87.6	57.8	68.0	74.4	
		DWP Periodontist	1 in 60 miles and 60 mins	152,666	32.4	319,121	67.6	57.8	68.0	74.4	
		DWP Periodontist	1 in 90 miles and 90 mins	288,093	61.1	183,694	38.9	57.8	68.0	74.4	

Access Summary By City

November 9, 2022

Access Analysis

DWP Network

Member Group

DWP Members

Provider Group

DWP All Providers

DWP General Dentist

DWP Oral Surgeon DWP Endodontist

DWP Orthodontist

DWP Periodontist

DWP Prosthodontist

¹ Provider counts represent:

#: Provider access points

P: Unique provider access points
L: Unique provider locations

^{**} These records have been excluded from the analysis because of invalid zip codes.

All Members													
Member		Provider		With Access		Without Access		Counts ¹			Average Distance		Average Time
Group	#	Group	Standard	#	%	#	%	#	P	L	1	2	1
DWP Members	471,814	DWP All Provi	1 in 30 miles an	471,802	99.9	12	0.1	2,329	2,329	351	3.0	3.4	3.4
		DWP General	1 in 30 miles an	471,802	99.9	12	0.1	2,043	2,043	339	3.0	3.4	3.4
		DWP General	1 in 60 miles an	471,806	99.9	8	0.1	2,043	2,043	339	3.0	3.4	3.4
		DWP General	1 in 90 miles an	471,806	99.9	8	0.1	2,043	2,043	339	3.0	3.4	3.4
		DWP Oral Sur	1 in 30 miles an	293,995	62.3	177,819	37.7	136	136	33	21.2	24.7	24.4
		DWP Oral Sur	1 in 60 miles an	430,739	91.3	41,075	8.7	136	136	33	21.2	24.7	24.4
		DWP Oral Sur	1 in 90 miles an	468,996	99.4	2,818	0.6	136	136	33	21.2	24.7	24.4
		DWP Endodo	1 in 30 miles an	159,383	33.8	312,431	66.2	8	8	5	46.7	60.5	62.2
		DWP Endodo	1 in 60 miles an	220,521	46.7	251,293	53.3	8	8	5	46.7	60.5	62.2
		DWP Endodo	1 in 90 miles an	338,782	71.8	133,032	28.2	8	8	5	46.7	60.5	62.2
		DWP Orthod	1 in 30 miles an	342,431	72.6	129,383	27.4	105	105	46	17.4	22.2	19.5
		DWP Orthod	1 in 60 miles an	446,533	94.6	25,281	5.4	105	105	46	17.4	22.2	19.5
		DWP Orthod	1 in 90 miles an	471,787	99.9	27	0.1	105	105	46	17.4	22.2	19.5
		DWP Periodo	1 in 30 miles an	58,335	12.4	413,479	87.6	14	14	5	57.8	68.0	74.4
		DWP Periodo	1 in 60 miles an	152,668	32.4	319,146	67.6	14	14	5	57.8	68.0	74.4
		DWP Periodo	1 in 90 miles an	288,102	61.1	183,712	38.9	14	14	5	57.8	68.0	74.4
		DWP Prostho	1 in 30 miles an	160,218	34.0	311,596	66.0	23	23	4	47.1	88.0	62.3
		DWP Prostho	1 in 60 miles an	224,994	47.7	246,820	52.3	23	23	4	47.1	88.0	62.3
		DWP Prostho	1 in 90 miles an	340,059	72.1	131,755	27.9	23	23	4	47.1	88.0	62.3

Key Geographic Areas											
	Member		With Access		Without Access		Average Distance		Average Time		
City	#	Group	Standard	#	%	#	%	1	2	1	
Des Moines, IA	51,064	DWP All Providers	1 in 30 miles and 30 mins	51,064	100.0	0	0.0	1.3	1.3	2.1	
		DWP General Dentist	1 in 30 miles and 30 mins	51,064	100.0	0	0.0	1.3	1.3	2.1	
		DWP General Dentist	1 in 60 miles and 60 mins	51,064	100.0	0	0.0	1.3	1.3	2.1	
		DWP General Dentist	1 in 90 miles and 90 mins	51,064	100.0	0	0.0	1.3	1.3	2.1	
		DWP Oral Surgeon	1 in 30 miles and 30 mins	51,047	99.9	17	0.1	3.2	3.2	4.7	
		DWP Oral Surgeon	1 in 60 miles and 60 mins	51,057	99.9	7	0.1	3.2	3.2	4.7	
		DWP Oral Surgeon	1 in 90 miles and 90 mins	51,062	99.9	2	0.1	3.2	3.2	4.7	
		DWP Endodontist	1 in 30 miles and 30 mins	51,039	99.9	25	0.1	4.0	4.1	7.0	
		DWP Endodontist	1 in 60 miles and 60 mins	51,042	99.9	22	0.1	4.0	4.1	7.0	
		DWP Endodontist	1 in 90 miles and 90 mins	51,050	99.9	14	0.1	4.0	4.1	7.0	
		DWP Orthodontist	1 in 30 miles and 30 mins	51,050	99.9	14	0.1	2.6	3.6	4.2	
		DWP Orthodontist	1 in 60 miles and 60 mins	51,056	99.9	8	0.1	2.6	3.6	4.2	
		DWP Orthodontist	1 in 90 miles and 90 mins	51,064	100.0	0	0.0	2.6	3.6	4.2	
		DWP Periodontist	1 in 30 miles and 30 mins	7	0.1	51,057	99.9	74.7	77.6	97.3	
		DWP Periodontist	1 in 60 miles and 60 mins	9	0.1	51,055	99.9	74.7	77.6	97.3	
		DWP Periodontist	1 in 90 miles and 90 mins	12,136	23.8	38,928	76.2	74.7	77.6	97.3	