

# Network Access Analysis

Iowa Dental Wellness Plan Kids
MCNA Dental

May 16, 2022

### **Contents**

| Report Contents  |    |
|--|----|
| Access Overview - All Dentists (30 miles/30 minutes)         | 4  |
| Access Overview - Primary Care Dentist (30 miles/30 minutes) | 5  |
| Access Overview - Orthodontists (30 miles/30 minutes)        | 6  |
| Access Overview - Oral Surgeons (30 miles/30 minutes)        | 7  |
| Access Overview - Periodontists (30 miles/30 minutes)        | 8  |
| Access Overview - Endodontists (30 miles/30 minutes)         | 9  |
| Access Overview - Prosthodontists (30 miles/30 minutes)      | 10 |
| Access Overview - All Dentists (60 miles/60 minutes)         | 11 |
| Access Overview - Primary Care Dentist (60 miles/60 minutes) | 12 |
| Access Overview - Orthodontists (60 miles/60 minutes)        | 13 |
| Access Overview - Oral Surgeons (60 miles/60 minutes)        | 14 |
| Access Overview - Endodontists (60 miles/60 minutes)         | 15 |
| Access Overview - Prosthodontists (60 miles/60 minutes)      | 16 |
| Access Overview - Periodontists (60 miles/60 minutes)        | 17 |
| Access Overview - All Dentists (90 miles/90 minutes)         | 18 |
| Access Overview - Primary Care Dentist (90 miles/90 minutes) | 19 |
| Access Overview - Orthodontists (90 miles/90 minutes)        | 20 |
| Access Overview - Oral Surgeons (90 miles/90 minutes)        | 21 |
| Access Overview - Endodontists (90 miles/90 minutes)         | 22 |
| Access Overview - Prosthodontists (90 miles/90 minutes)      | 23 |
| Access Overview - Periodontists (90 miles/90 minutes)        | 24 |
| All Dentists Access Map                                      | 25 |
| Endodontists Access Map                                      | 26 |
| Primary Care Dentist Access Map                              | 27 |

Network Analysis

#### 3

### **Contents**

|                            |      |      |      |      |      |      | Rep | ort | Co | nter | nts |      |      |      |      |      |      |      |      |      |
|----------------------------|------|------|------|------|------|------|-----|-----|----|------|-----|------|------|------|------|------|------|------|------|------|
| Oral Surgeons Access Map   | <br> | <br> | <br> | <br> | <br> | <br> |     |     |    |      |     | <br> | . 28 |
| Orthodontists Access Map   | <br> | <br> | <br> | <br> | <br> | <br> |     |     |    |      |     | <br> | . 29 |
| Periodontists Access Map   | <br> | <br> | <br> | <br> | <br> | <br> |     |     |    |      |     | <br> | . 30 |
| Prosthodontists Access Man |      |      |      |      |      |      |     |     |    |      |     |      |      |      |      |      |      |      |      | 31   |

#### Access Overview - All Dentists (30 miles/30 minutes)

May 16, 2022

Access Analysis
All Dentists (30 miles/30 minutes)

DWP Member / Provider Access Points
Groups

DWP Members (Iowa)


All Dentists (Iowa)

Comparison Graph
Percent of dwp members with access to a choice of provider access points over miles

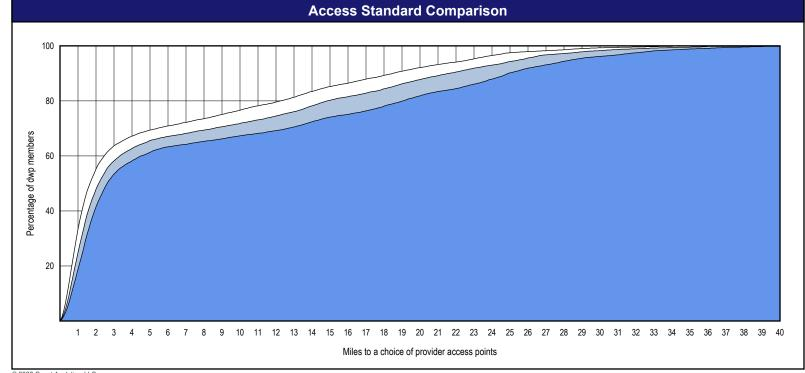
1st closest
2nd closest
3rd closest

<sup>1</sup> The Access Standard is defined as (DWP Members (Iowa)) dwp members accessing:


1 (All Dentists (Iowa)) provider access points in 30 miles and 30 minutes



| Distances/Times                                     |                       |  |  |  |  |  |  |
|---|-----------------------|--|--|--|--|--|--|
|   | Average               |  |  |  |  |  |  |
| Distance/Time to 1st closest provider access points | 5.8 miles<br>6.4 mins |  |  |  |  |  |  |
| Distance/Time to 2nd closest provider access points | 7.0 miles<br>7.9 mins |  |  |  |  |  |  |
| Distance/Time to 3rd closest provider access points | 8.6 miles<br>9.6 mins |  |  |  |  |  |  |
|   |                       |  |  |  |  |  |  |
|   |                       |  |  |  |  |  |  |

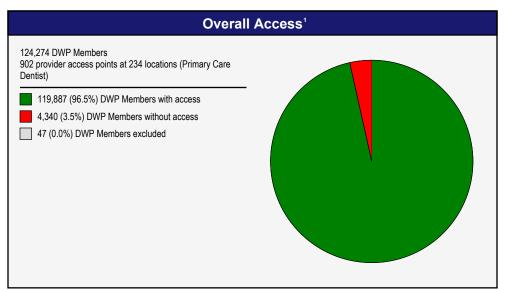


#### **Access Overview - Primary Care Dentist (30 miles/30 minutes)**

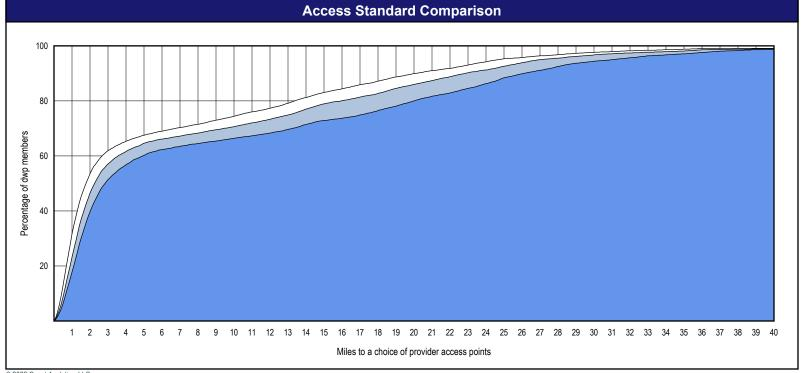


<sup>1</sup> The Access Standard is defined as (DWP Members (Iowa)) dwp members accessing:

<sup>1 (</sup>Primary Care Dentist (Iowa)) provider access points in 30 miles and 30 minutes



| Distances/Times                                     |                        |  |  |  |  |  |
|---|------------------------|--|--|--|--|--|
|   | Average                |  |  |  |  |  |
| Distance/Time to 1st closest provider access points | 6.5 miles<br>7.3 mins  |  |  |  |  |  |
| Distance/Time to 2nd closest provider access points | 7.7 miles<br>8.6 mins  |  |  |  |  |  |
| Distance/Time to 3rd closest provider access points | 9.3 miles<br>10.4 mins |  |  |  |  |  |
|   |                        |  |  |  |  |  |
|   |                        |  |  |  |  |  |



# Access Overview - Orthodontists (30 miles/30 minutes)

May 16, 2022

Access Analysis

Orthodontists (30 miles/30 minutes)

DWP Member / Provider Access Points Groups

DWP Members (Iowa)

Orthodontists (lowa)

Comparison Graph

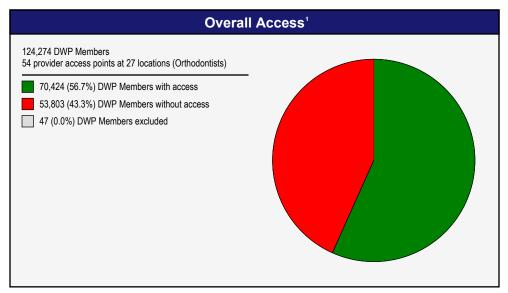
Percent of dwp members with access to a choice of provider access points over miles

☐ 1st closest

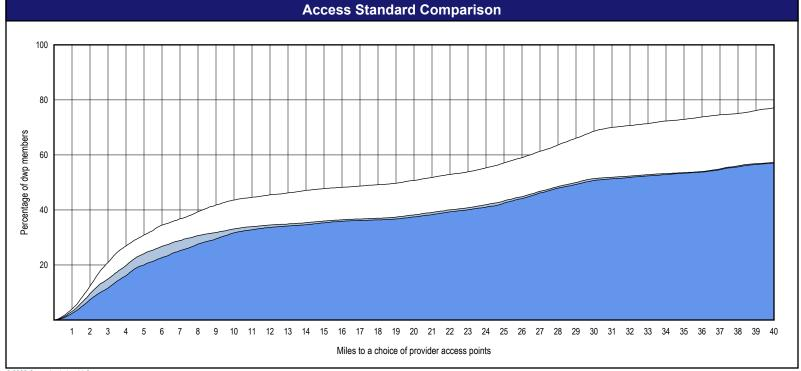
2nd closest

3rd closest

1 (Orthodontists (Iowa)) provider access points in 30 miles and 30 minutes




| Distances/Times                                     |                         |  |  |  |  |  |  |
|---|-------------------------|--|--|--|--|--|--|
|   | Average                 |  |  |  |  |  |  |
| Distance/Time to 1st closest provider access points | 23.0 miles<br>27.3 mins |  |  |  |  |  |  |
| Distance/Time to 2nd closest provider access points | 35.7 miles<br>46.7 mins |  |  |  |  |  |  |
| Distance/Time to 3rd closest provider access points | 36.4 miles<br>48.8 mins |  |  |  |  |  |  |
|   |                         |  |  |  |  |  |  |
|   |                         |  |  |  |  |  |  |



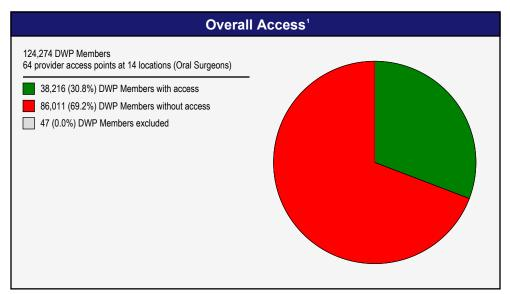
<sup>&</sup>lt;sup>1</sup> The Access Standard is defined as (DWP Members (Iowa)) dwp members accessing:

### Access Overview - Oral Surgeons (30 miles/30 minutes)

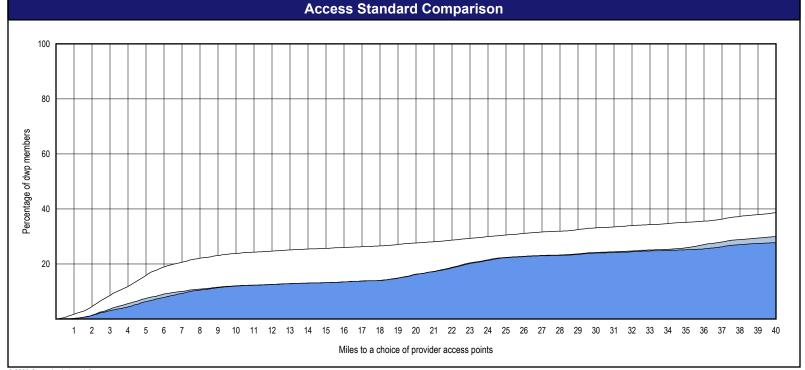


<sup>1</sup> The Access Standard is defined as (DWP Members (lowa)) dwp members accessing:

1 (Oral Surgeons (Iowa)) provider access points in 30 miles and 30 minutes



| Distances/Times                                     |                         |  |  |  |  |  |
|---|-------------------------|--|--|--|--|--|
|   | Average                 |  |  |  |  |  |
| Distance/Time to 1st closest provider access points | 52.1 miles<br>65.8 mins |  |  |  |  |  |
| Distance/Time to 2nd closest provider access points | 62.5 miles<br>76.5 mins |  |  |  |  |  |
| Distance/Time to 3rd closest provider access points | 65.9 miles<br>82.3 mins |  |  |  |  |  |
|   |                         |  |  |  |  |  |
|   |                         |  |  |  |  |  |



#### Access Overview - Periodontists (30 miles/30 minutes)

May 16, 2022

Access Analysis
Periodontists (30 miles/30 minutes)

DWP Member / Provider Access Points
Groups

DWP Members (Iowa)

Periodontists (Iowa)

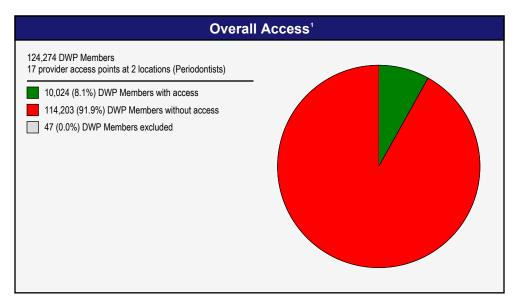
Comparison Graph

Percent of dwp members with access to a choice of provider access points over miles

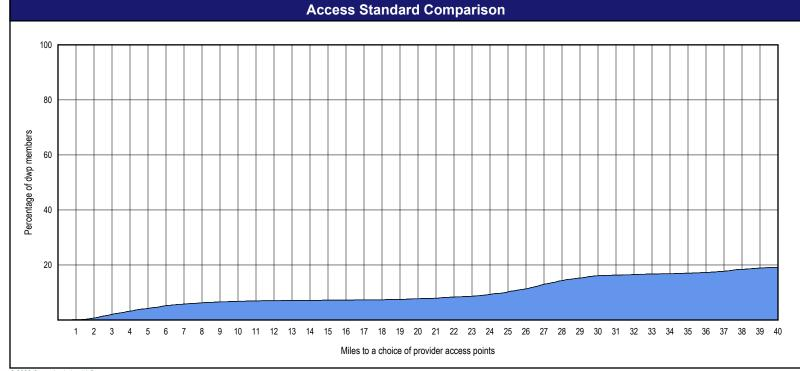
1st closest

2nd closest

1 (Periodontists (lowa)) provider access points in 30 miles and 30 minutes



| Distances/Times                                     |                          |  |  |  |  |  |  |
|---|--------------------------|--|--|--|--|--|--|
|   | Average                  |  |  |  |  |  |  |
| Distance/Time to 1st closest provider access points | 79.5 miles<br>120.3 mins |  |  |  |  |  |  |
| Distance/Time to 2nd closest provider access points | 79.5 miles<br>120.3 mins |  |  |  |  |  |  |
| Distance/Time to 3rd closest provider access points | 79.5 miles<br>120.3 mins |  |  |  |  |  |  |
|   |                          |  |  |  |  |  |  |
|   |                          |  |  |  |  |  |  |



<sup>&</sup>lt;sup>1</sup> The Access Standard is defined as (DWP Members (lowa)) dwp members accessing:

#### Access Overview - Endodontists (30 miles/30 minutes)

May 16, 2022

Access Analysis
Endodontists (30 miles/30 minutes)

DWP Member / Provider Access Points

DWP Members (Iowa)

Endodontists (lowa)

Comparison Graph

Percent of dwp members with access to a choice of provider access points over miles

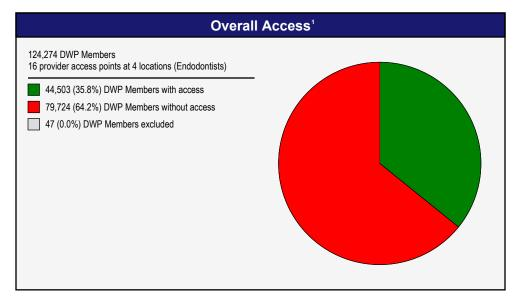
☐ 1st closest

2nd closest

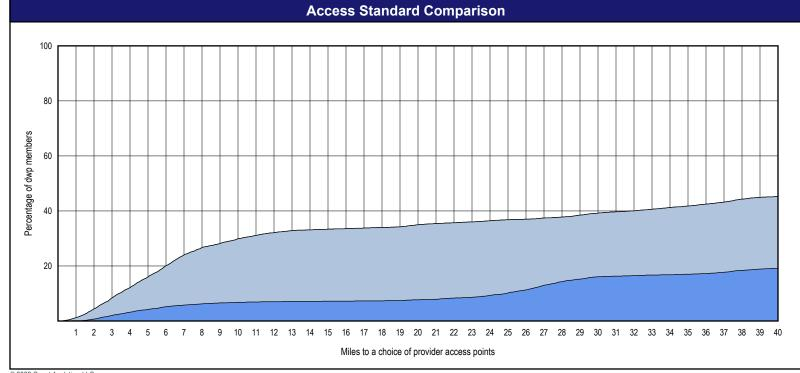
3rd closest

<sup>1</sup> The Access Standard is defined as (DWP Members (lowa)) dwp members accessing:

1 (Endodontists (lowa)) provider access points in 30 miles and 30 minutes



| Distances/Times                                     |                          |  |  |  |  |  |  |
|---|--------------------------|--|--|--|--|--|--|
|   | Average                  |  |  |  |  |  |  |
| Distance/Time to 1st closest provider access points | 46.1 miles<br>64.7 mins  |  |  |  |  |  |  |
| Distance/Time to 2nd closest provider access points | 46.1 miles<br>64.7 mins  |  |  |  |  |  |  |
| Distance/Time to 3rd closest provider access points | 77.8 miles<br>109.2 mins |  |  |  |  |  |  |
|   |                          |  |  |  |  |  |  |
|   |                          |  |  |  |  |  |  |



#### Access Overview - Prosthodontists (30 miles/30 minutes)

May 16, 2022

Access Analysis

Prosthodontists (30 miles/30 minutes)

DWP Member / Provider Access Points Groups

DWP Members (Iowa)

Prosthodontists (lowa)

Comparison Graph

Percent of dwp members with access to a choice of provider access points over miles

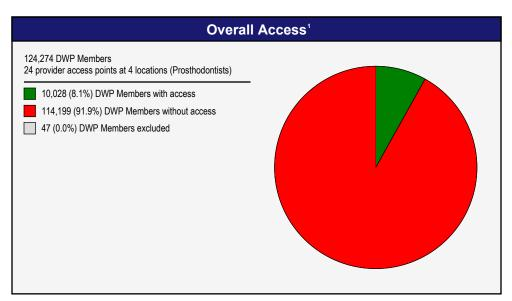
☐ 1st closest

2nd closest

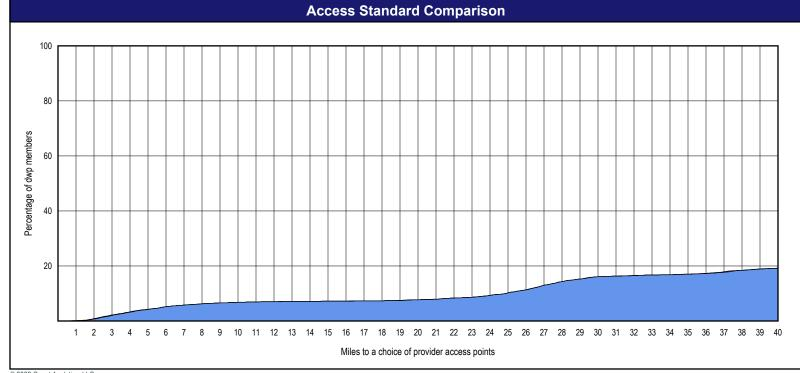
3rd closest

<sup>1</sup> The Access Standard is defined as (DWP Members (lowa)) dwp members accessing:

1 (Prosthodontists (lowa)) provider access points in 30 miles and 30 minutes



| Distances/Times                                     |                          |  |  |  |  |  |
|---|--------------------------|--|--|--|--|--|
|   | Average                  |  |  |  |  |  |
| Distance/Time to 1st closest provider access points | 79.4 miles<br>120.2 mins |  |  |  |  |  |
| Distance/Time to 2nd closest provider access points | 79.5 miles<br>120.3 mins |  |  |  |  |  |
| Distance/Time to 3rd closest provider access points | 79.5 miles<br>120.3 mins |  |  |  |  |  |
|   |                          |  |  |  |  |  |
|   |                          |  |  |  |  |  |




# Access Overview - All Dentists (60 miles/60 minutes)

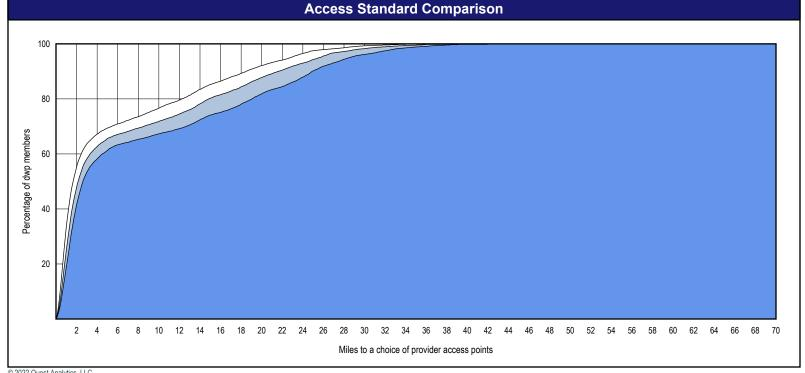
May 16, 2022 Access Analysis All Dentists (60 miles/60 minutes) DWP Member / Provider Access Points DWP Members (Iowa) All Dentists (Iowa) Comparison Graph Percent of dwp members with access to a choice of provider access points over ☐ 1st closest 2nd closest

3rd closest

1 (All Dentists (Iowa)) provider access points in 60 miles and 60 minutes



| Distances/Times                                     |                       |  |  |  |  |  |  |
|---|-----------------------|--|--|--|--|--|--|
|   | Average               |  |  |  |  |  |  |
| Distance/Time to 1st closest provider access points | 5.8 miles<br>6.4 mins |  |  |  |  |  |  |
| Distance/Time to 2nd closest provider access points | 7.0 miles<br>7.9 mins |  |  |  |  |  |  |
| Distance/Time to 3rd closest provider access points | 8.6 miles<br>9.6 mins |  |  |  |  |  |  |
|   |                       |  |  |  |  |  |  |
|   |                       |  |  |  |  |  |  |



<sup>&</sup>lt;sup>1</sup> The Access Standard is defined as (DWP Members (lowa)) dwp members accessing:

#### Access Overview - Primary Care Dentist (60 miles/60 minutes)

May 16, 2022

Access Analysis

Primary Care Dentist (60 miles/60 minutes)

DWP Member / Provider Access Points Groups

DWP Members (lowa)

Primary Care Dentist (Iowa)

Comparison Graph

Percent of dwp members with access to a choice of provider access points over miles

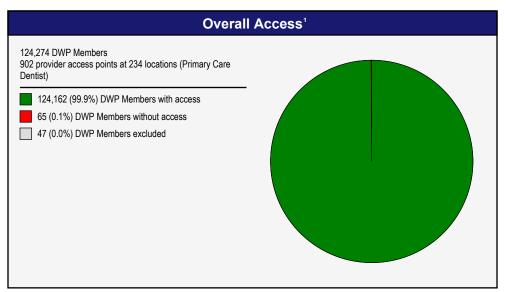
☐ 1st closest

2nd closest
3rd closest

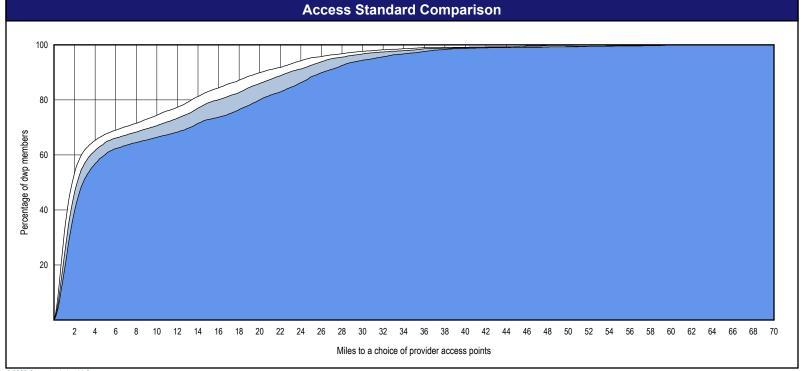
accessing:

<sup>1</sup> The Access Standard is defined as (DWP Members (Iowa)) dwp members

1 (Primary Care Dentist (Iowa)) provider access points in 60 miles and 60 minutes



| Distances/Times                                     |                        |  |  |  |  |  |
|---|------------------------|--|--|--|--|--|
|   | Average                |  |  |  |  |  |
| Distance/Time to 1st closest provider access points | 6.5 miles<br>7.3 mins  |  |  |  |  |  |
| Distance/Time to 2nd closest provider access points | 7.7 miles<br>8.6 mins  |  |  |  |  |  |
| Distance/Time to 3rd closest provider access points | 9.3 miles<br>10.4 mins |  |  |  |  |  |
|   |                        |  |  |  |  |  |
|   |                        |  |  |  |  |  |



#### **Access Overview - Orthodontists (60 miles/60 minutes)**

May 16, 2022

Access Analysis

Orthodontists (60 miles/60 minutes)

DWP Member / Provider Access Points Groups

DWP Members (Iowa)

Orthodontists (lowa)

Comparison Graph

Percent of dwp members with access to a choice of provider access points over miles

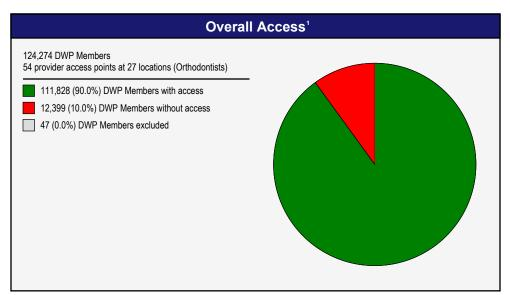
☐ 1st closest

2nd closest

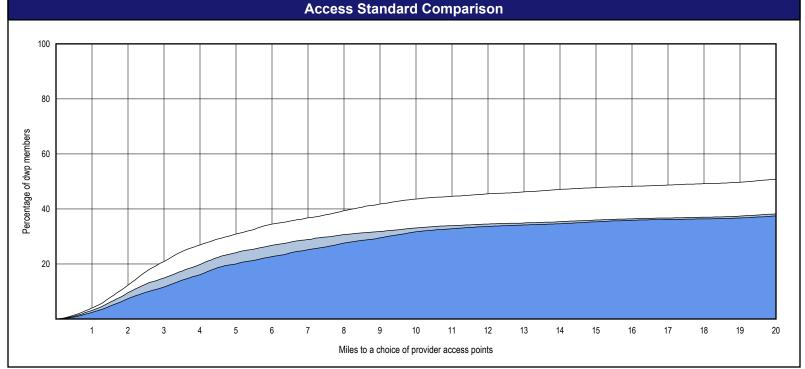
3rd closest

<sup>1</sup> The Access Standard is defined as (DWP Members (Iowa)) dwp members accessing:

1 (Orthodontists (Iowa)) provider access points in 60 miles and 60 minutes



| Distances/Times                                     |                         |  |  |  |  |  |  |
|---|-------------------------|--|--|--|--|--|--|
|   | Average                 |  |  |  |  |  |  |
| Distance/Time to 1st closest provider access points | 23.0 miles<br>27.3 mins |  |  |  |  |  |  |
| Distance/Time to 2nd closest provider access points | 35.7 miles<br>46.7 mins |  |  |  |  |  |  |
| Distance/Time to 3rd closest provider access points | 36.4 miles<br>48.8 mins |  |  |  |  |  |  |
|   |                         |  |  |  |  |  |  |
|   |                         |  |  |  |  |  |  |



## Access Overview - Oral Surgeons (60 miles/60 minutes)

May 16, 2022

Access Analysis
Oral Surgeons (60 miles/60 minutes)

DWP Member / Provider Access Points Groups

DWP Members (Iowa)

Oral Surgeons (Iowa)

Comparison Graph

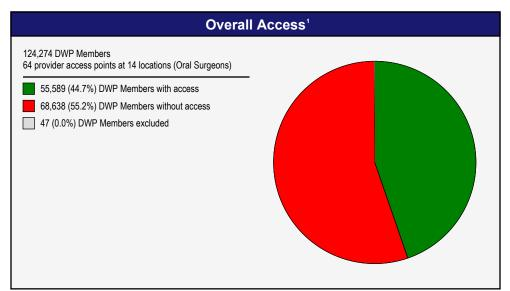
Percent of dwp members with access to a choice of provider access points over miles

☐ 1st closest

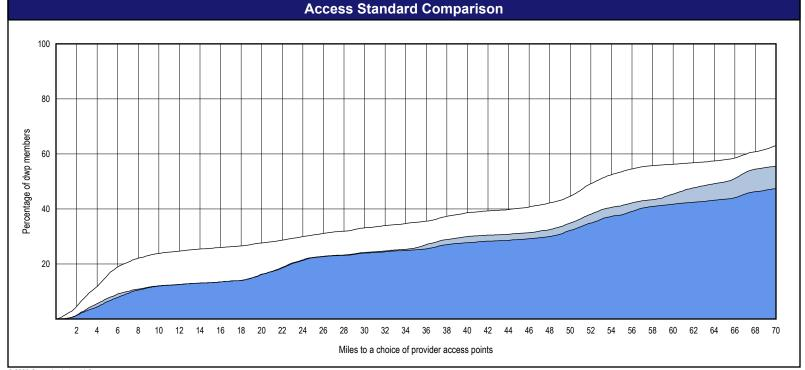
2nd closest

3rd closest

1 (Oral Surgeons (Iowa)) provider access points in 60 miles and 60 minutes



| Distances/Times                                     |                         |
|---|-------------------------|
|   | Average                 |
| Distance/Time to 1st closest provider access points | 52.1 miles<br>65.8 mins |
| Distance/Time to 2nd closest provider access points | 62.5 miles<br>76.5 mins |
| Distance/Time to 3rd closest provider access points | 65.9 miles<br>82.3 mins |
|   |                         |
|   |                         |



<sup>&</sup>lt;sup>1</sup> The Access Standard is defined as (DWP Members (Iowa)) dwp members accessing:

#### Access Overview - Endodontists (60 miles/60 minutes)

May 16, 2022

Access Analysis

Endodontists (60 miles/60 minutes)

DWP Member / Provider Access Points Groups

DWP Members (Iowa)

Endodontists (lowa)

Comparison Graph

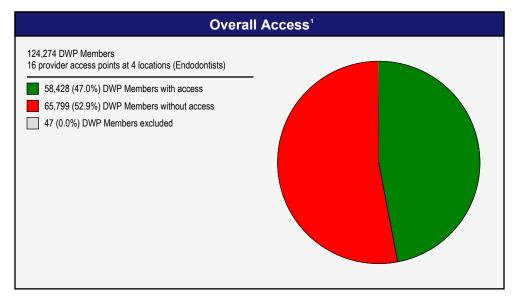
Percent of dwp members with access to a choice of provider access points over miles

☐ 1st closest

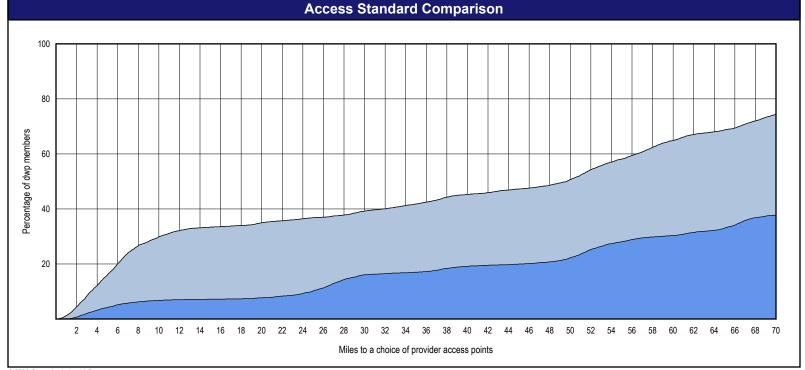
2nd closest

3rd closest

1 (Endodontists (lowa)) provider access points in 60 miles and 60 minutes



| Distances/Times                                     |                          |
|---|--------------------------|
|   | Average                  |
| Distance/Time to 1st closest provider access points | 46.1 miles<br>64.7 mins  |
| Distance/Time to 2nd closest provider access points | 46.1 miles<br>64.7 mins  |
| Distance/Time to 3rd closest provider access points | 77.8 miles<br>109.2 mins |
|   |                          |
|   |                          |



<sup>&</sup>lt;sup>1</sup> The Access Standard is defined as (DWP Members (Iowa)) dwp members accessing:

#### Access Overview - Prosthodontists (60 miles/60 minutes)

May 16, 2022

Access Analysis

Prosthodontists (60 miles/60 minutes)

DWP Member / Provider Access Points Groups

DWP Members (Iowa)

Prosthodontists (lowa)

Comparison Graph

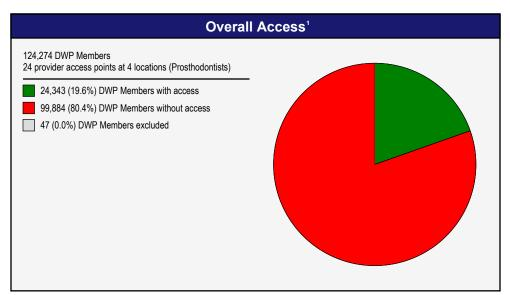
Percent of dwp members with access to a choice of provider access points over miles

☐ 1st closest

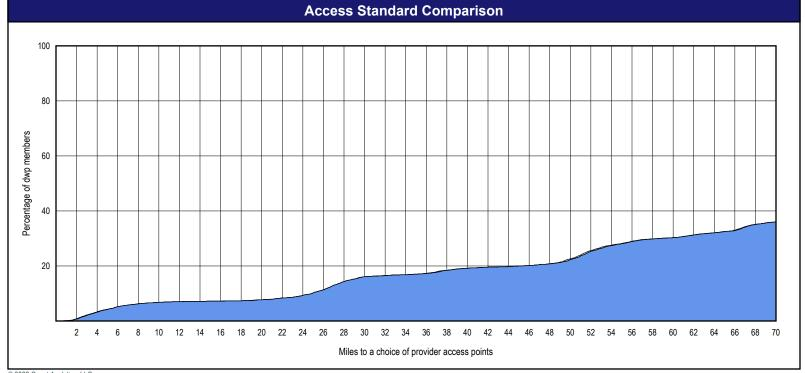
2nd closest

3rd closest

1 (Prosthodontists (lowa)) provider access points in 60 miles and 60 minutes



| Distances/Times                                     |                          |
|---|--------------------------|
|   | Average                  |
| Distance/Time to 1st closest provider access points | 79.4 miles<br>120.2 mins |
| Distance/Time to 2nd closest provider access points | 79.5 miles<br>120.3 mins |
| Distance/Time to 3rd closest provider access points | 79.5 miles<br>120.3 mins |
|   |                          |
|   |                          |



<sup>&</sup>lt;sup>1</sup> The Access Standard is defined as (DWP Members (lowa)) dwp members accessing:

#### Access Overview - Periodontists (60 miles/60 minutes)

Access Analysis
Periodontists (60 miles/60 minutes)
DWP Member / Provider Access Points
Groups
DWP Members (Iowa)
Periodontists (Iowa)

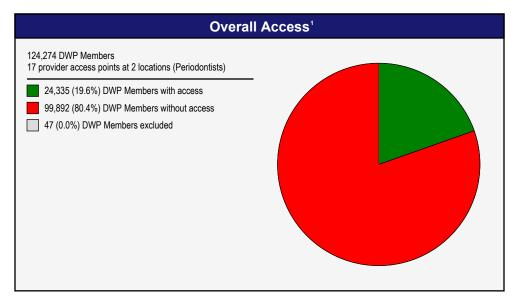
Comparison Graph

May 16, 2022

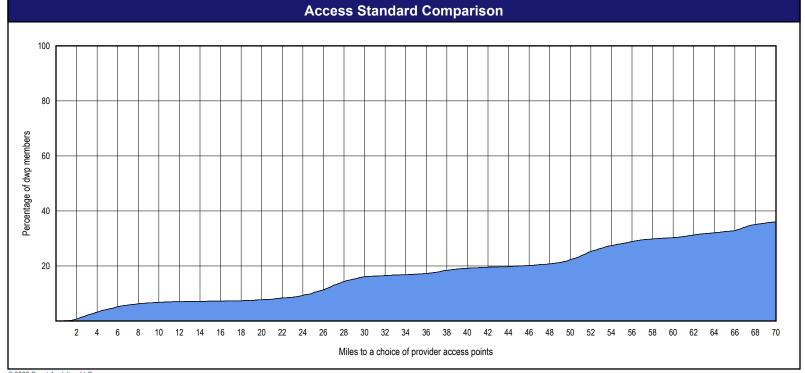
Percent of dwp members with access to a choice of provider access points over miles

☐ 1st closest☐ 2nd closest☐ 3rd closest☐

1 (Periodontists (lowa)) provider access points in 60 miles and 60 minutes



| Distances/Times                                     |                          |
|---|--------------------------|
|   | Average                  |
| Distance/Time to 1st closest provider access points | 79.5 miles<br>120.3 mins |
| Distance/Time to 2nd closest provider access points | 79.5 miles<br>120.3 mins |
| Distance/Time to 3rd closest provider access points | 79.5 miles<br>120.3 mins |
|   |                          |
|   |                          |



<sup>&</sup>lt;sup>1</sup> The Access Standard is defined as (DWP Members (Iowa)) dwp members accessing:

# Access Overview - All Dentists (90 miles/90 minutes)

May 16, 2022

Access Analysis
All Dentists (90 miles/90 minutes)

DWP Member / Provider Access Points
Groups

DWP Members (Iowa)

All Dentists (Iowa)

Comparison Graph


Percent of dwp members with access to a choice of provider access points over miles

1st closest

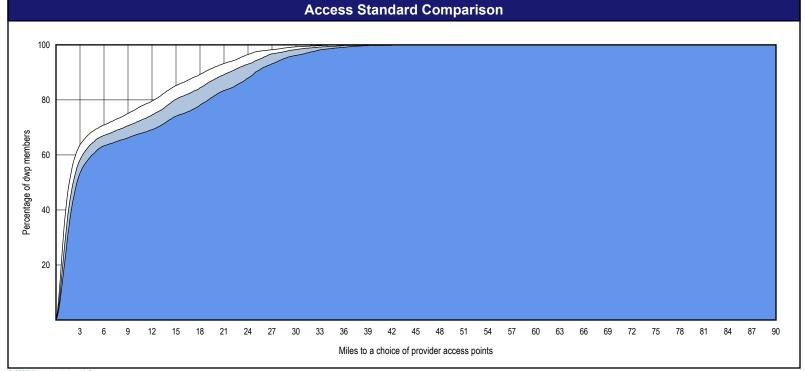
2nd closest

3rd closest

1 (All Dentists (Iowa)) provider access points in 90 miles and 90 minutes



| Distances/Times                                     |                       |
|---|-----------------------|
|   | Average               |
| Distance/Time to 1st closest provider access points | 5.8 miles<br>6.4 mins |
| Distance/Time to 2nd closest provider access points | 7.0 miles<br>7.9 mins |
| Distance/Time to 3rd closest provider access points | 8.6 miles<br>9.6 mins |
|   |                       |
|   |                       |



<sup>&</sup>lt;sup>1</sup> The Access Standard is defined as (DWP Members (lowa)) dwp members accessing:

#### **Access Overview - Primary Care Dentist (90 miles/90 minutes)**

May 16, 2022

Access Analysis

Primary Care Dentist (90 miles/90

DWP Member / Provider Access Points Groups

DWP Members (lowa)

Primary Care Dentist (Iowa)

Comparison Graph


Percent of dwp members with access to a choice of provider access points over miles

☐ 1st closest

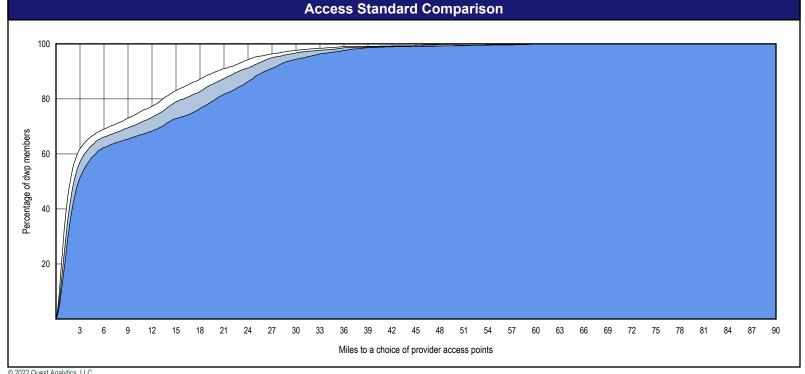
2nd closest 3rd closest

<sup>1</sup> The Access Standard is defined as (DWP Members (lowa)) dwp members accessing:

1 (Primary Care Dentist (Iowa)) provider access points in 90 miles and 90 minutes



| Distances/Times                                     |                        |
|---|------------------------|
|   | Average                |
| Distance/Time to 1st closest provider access points | 6.5 miles<br>7.3 mins  |
| Distance/Time to 2nd closest provider access points | 7.7 miles<br>8.6 mins  |
| Distance/Time to 3rd closest provider access points | 9.3 miles<br>10.4 mins |
|   |                        |
|   |                        |



#### **Access Overview - Orthodontists (90 miles/90 minutes)**

May 16, 2022

Access Analysis

Orthodontists (90 miles/90 minutes)

DWP Member / Provider Access Points Groups

DWP Members (Iowa)

Orthodontists (lowa)

Comparison Graph

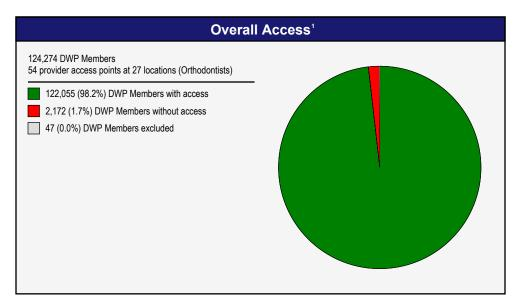
Percent of dwp members with access to a choice of provider access points over

☐ 1st closest

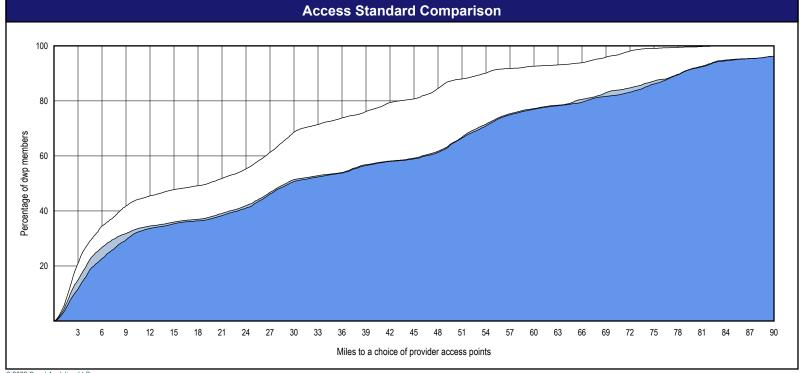
2nd closest

3rd closest

1 (Orthodontists (Iowa)) provider access points in 90 miles and 90 minutes



| Distances/Times                                     |                         |
|---|-------------------------|
|   | Average                 |
| Distance/Time to 1st closest provider access points | 23.0 miles<br>27.3 mins |
| Distance/Time to 2nd closest provider access points | 35.7 miles<br>46.7 mins |
| Distance/Time to 3rd closest provider access points | 36.4 miles<br>48.8 mins |
|   |                         |
|   |                         |



<sup>&</sup>lt;sup>1</sup> The Access Standard is defined as (DWP Members (Iowa)) dwp members accessing:

#### Access Overview - Oral Surgeons (90 miles/90 minutes)

May 16, 2022

Access Analysis

Oral Surgeons (90 miles/90 minutes)

DWP Member / Provider Access Points Groups

DWP Members (Iowa)

Oral Surgeons (Iowa)

Comparison Graph

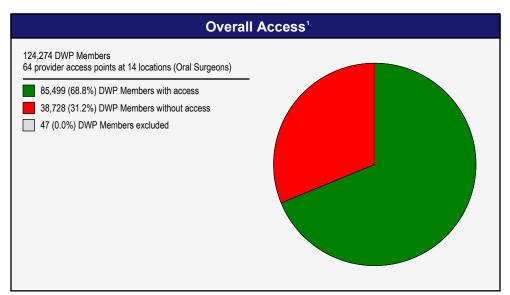
Percent of dwp members with access to a choice of provider access points over miles

☐ 1st closest

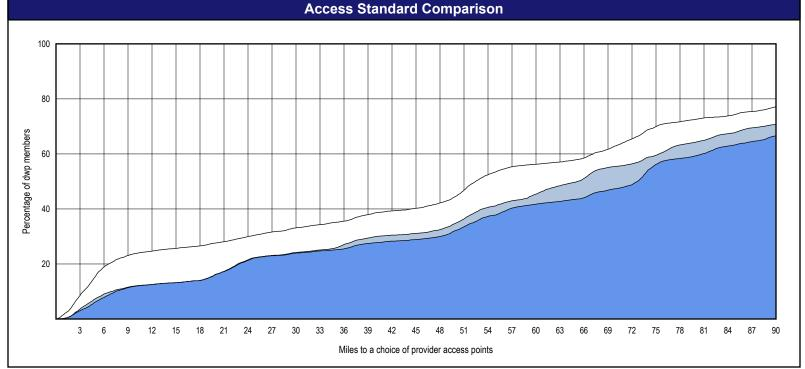
2nd closest

3rd closest

1 (Oral Surgeons (Iowa)) provider access points in 90 miles and 90 minutes



| Distances/Times                                     |                         |
|---|-------------------------|
|   | Average                 |
| Distance/Time to 1st closest provider access points | 52.1 miles<br>65.8 mins |
| Distance/Time to 2nd closest provider access points | 62.5 miles<br>76.5 mins |
| Distance/Time to 3rd closest provider access points | 65.9 miles<br>82.3 mins |
|   |                         |
|   |                         |



<sup>1</sup> The Access Standard is defined as (DWP Members (lowa)) dwp members accessing:

#### Access Overview - Endodontists (90 miles/90 minutes)

May 16, 2022

Access Analysis

Endodontists (90 miles/90 minutes)

DWP Member / Provider Access Points

DWP Members (Iowa)

Endodontists (Iowa)

Comparison Graph

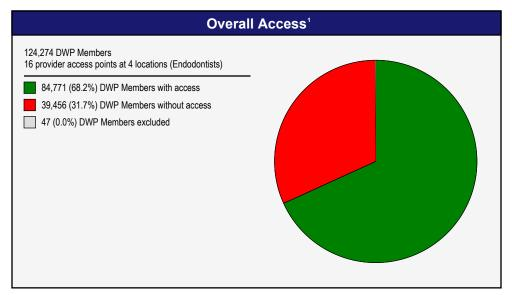
Percent of dwp members with access to a choice of provider access points over

☐ 1st closest

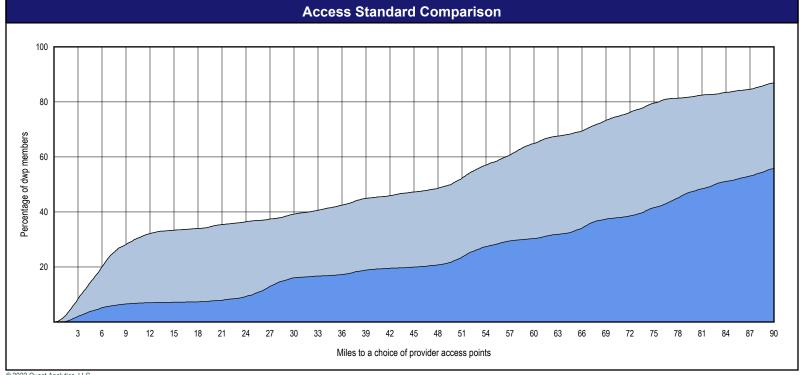
2nd closest

3rd closest

1 (Endodontists (Iowa)) provider access points in 90 miles and 90



| Distances/Times                                     |                          |
|---|--------------------------|
|   | Average                  |
| Distance/Time to 1st closest provider access points | 46.1 miles<br>64.7 mins  |
| Distance/Time to 2nd closest provider access points | 46.1 miles<br>64.7 mins  |
| Distance/Time to 3rd closest provider access points | 77.8 miles<br>109.2 mins |
|   |                          |
|   |                          |



<sup>1</sup> The Access Standard is defined as (DWP Members (lowa)) dwp members accessing:

#### Access Overview - Prosthodontists (90 miles/90 minutes)

May 16, 2022

Access Analysis

Prosthodontists (90 miles/90 minutes)

DWP Member / Provider Access Points

DWP Members (Iowa)

Prosthodontists (Iowa)

Comparison Graph

Percent of dwp members with access to a choice of provider access points over

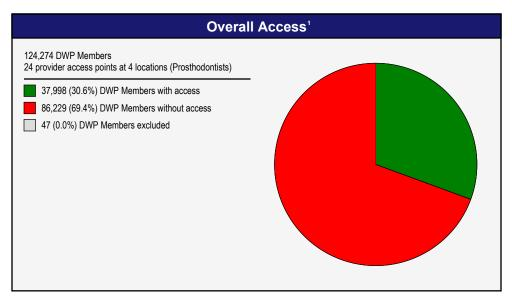
☐ 1st closest

2nd closest

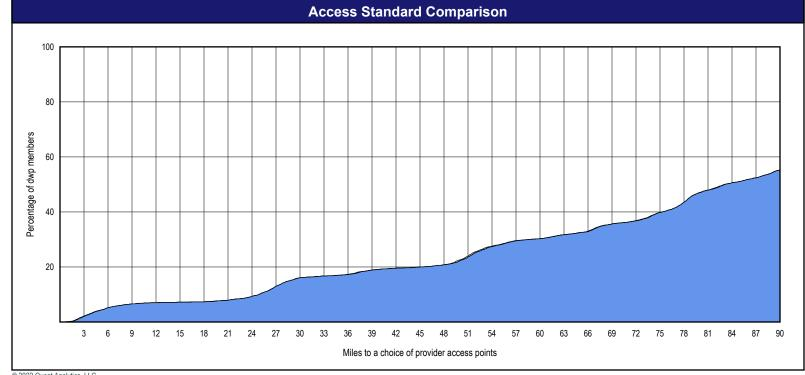
3rd closest

1 The Access Standard is defined as (DWP Members (lowa)) dwp members

1 (Prosthodontists (Iowa)) provider access points in 90 miles and 90



| Distances/Times                                     |                          |
|---|--------------------------|
|   | Average                  |
| Distance/Time to 1st closest provider access points | 79.4 miles<br>120.2 mins |
| Distance/Time to 2nd closest provider access points | 79.5 miles<br>120.3 mins |
| Distance/Time to 3rd closest provider access points | 79.5 miles<br>120.3 mins |
|   |                          |
|   |                          |



#### Access Overview - Periodontists (90 miles/90 minutes)

May 16, 2022

Access Analysis
Periodontists (90 miles/90 minutes)

DWP Member / Provider Access Points
Groups

DWP Members (Iowa)

Periodontists (Iowa)

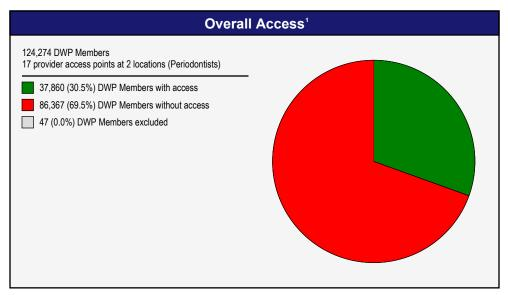
Comparison Graph

Percent of dwp members with access to a choice of provider access points over miles

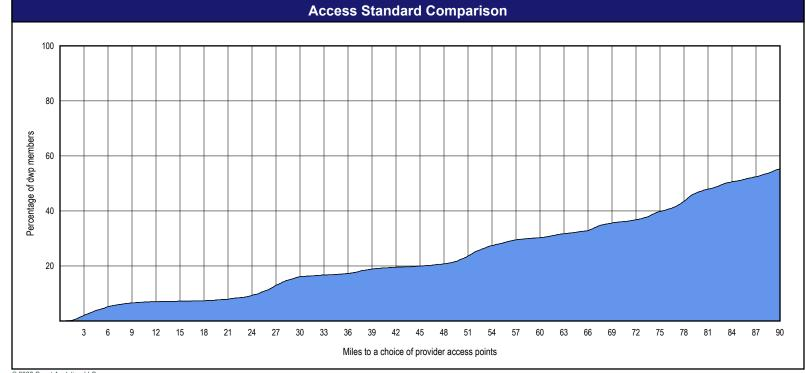
1st closest

2nd closest

1 (Periodontists (lowa)) provider access points in 90 miles and 90 minutes



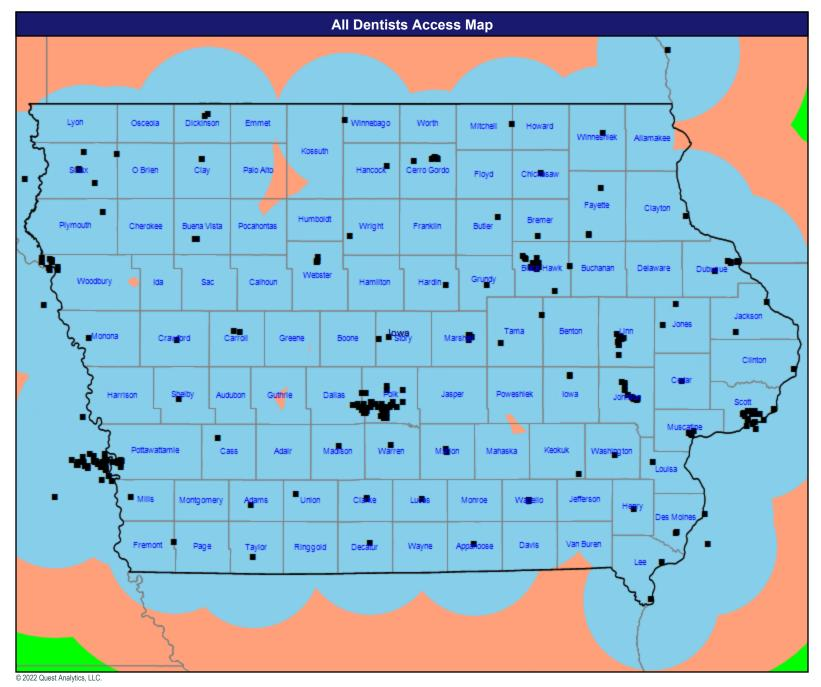
| Distances/Times                                     |                          |
|---|--------------------------|
|   | Average                  |
| Distance/Time to 1st closest provider access points | 79.5 miles<br>120.3 mins |
| Distance/Time to 2nd closest provider access points | 79.5 miles<br>120.3 mins |
| Distance/Time to 3rd closest provider access points | 79.5 miles<br>120.3 mins |
|   |                          |
|   |                          |




<sup>&</sup>lt;sup>1</sup> The Access Standard is defined as (DWP Members (lowa)) dwp members accessing:

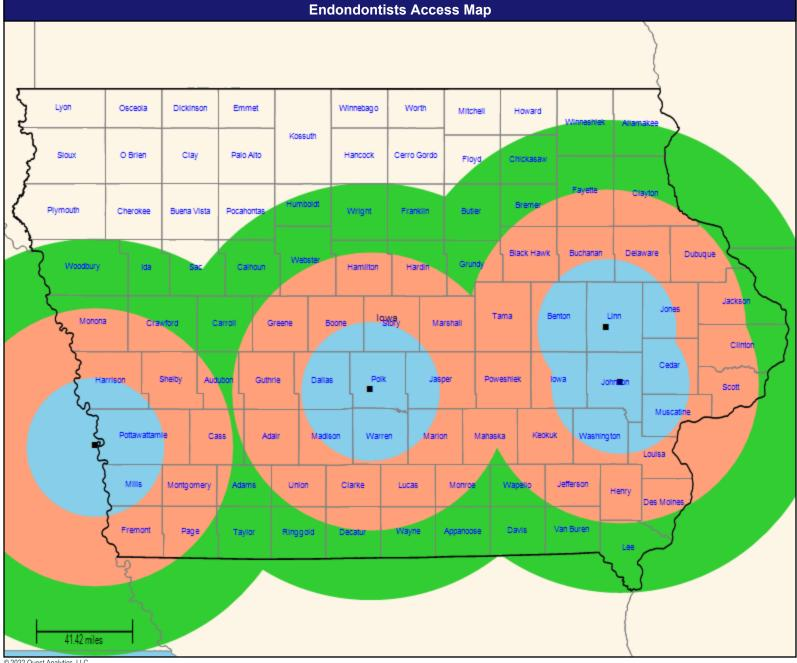
#### **All Dentists Access Map**






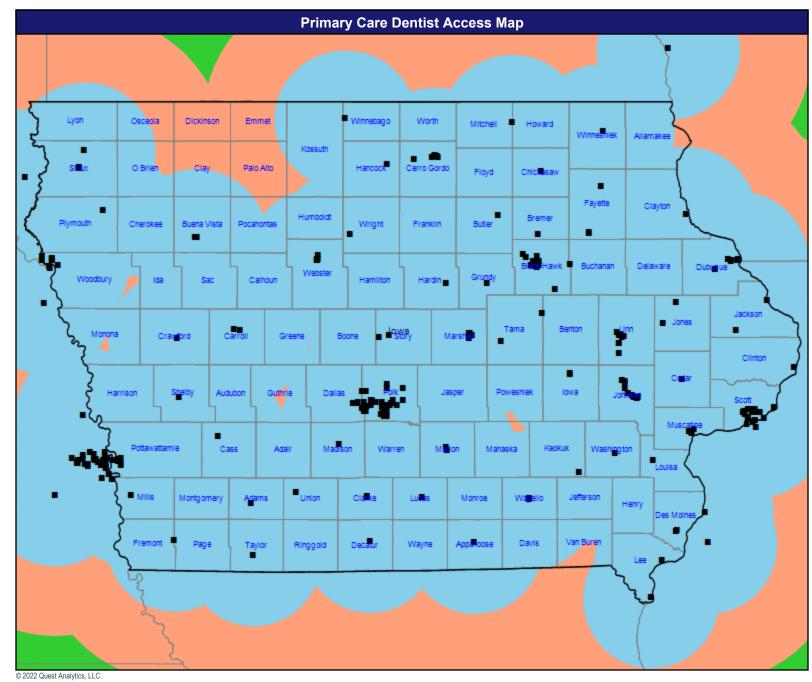
#### **Endodontists Access Map**






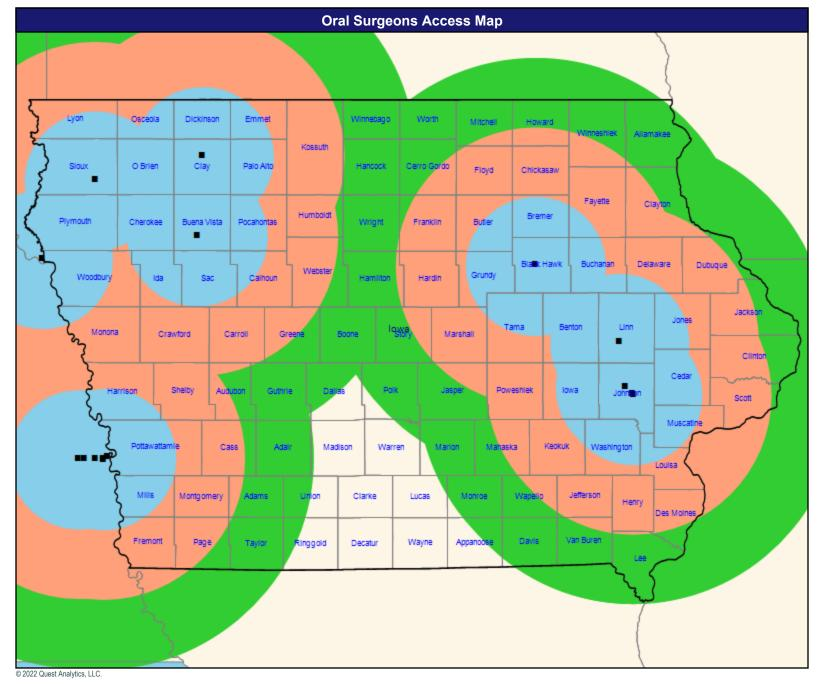
#### **Primary Care Dentist Access Map**






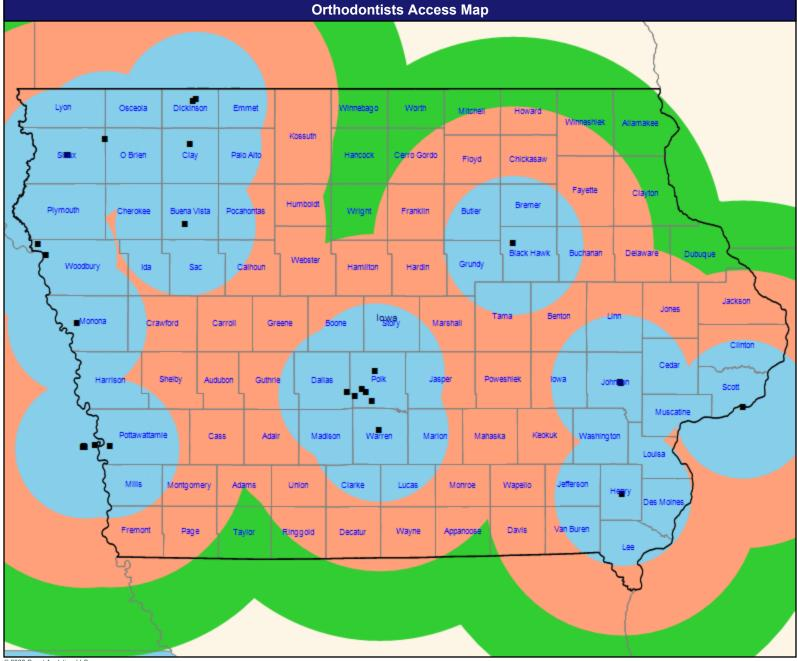
### **Oral Surgeons Access Map**





#### **Orthodontists Access Map**

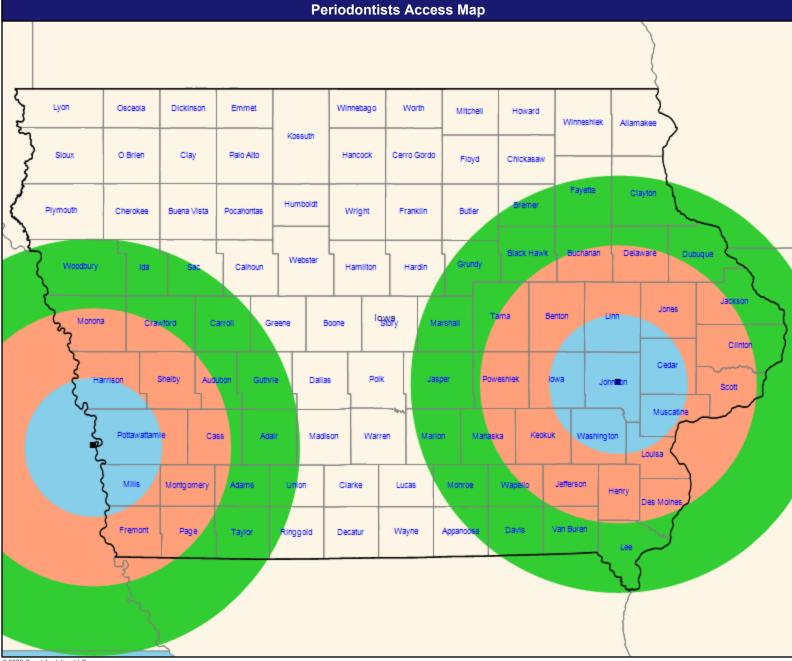




© 2022 Quest Analytics, LLC.

#### **Periodontists Access Map**





© 2022 Quest Analytics, LLC.

### **Prosthodontists Access Map**



